L3Harris Public Safety and Professional Communications Products & Services Catalog



NOTICE!

The material contained herein is subject to U.S. export approval. No export or re-export is permitted without written approval from the U.S. Government. Rated: EAR99; in accordance with U.S. Dept. of Commerce regulations 15CFR774, Export Administration Regulations.



Company Proprietary and Confidential All prices and products are subject to change without notice.

Table of Contents

		L	atest Revision
1.	Customer Service and Ordering Information	1.1-1	09/29/22
2	Services		
	L3Harris Device Management	2.1-1	09/29/22
	Terminal Managed Services		09/29/22
	Infrastructure Managed Services		09/29/22
	Infrastructure Lifecycle Maintenance Plan		09/29/22
	Additional Services		09/29/22
	Technical Training	2.6-1	09/29/22
	Engineering Services		10/28/22
	Technical Manuals		11/29/22
	Broadband Managed Services	2.9-1	09/29/22
3	Portables		
٥.	Multi-Mode Portables		
	XL-400P Portables	3.1-1	01/30/23
	XL-200P Portables.		09/29/22
	XL-185P Portables		09/29/22
	XL-150P Portables		01/30/23
	XL-95P Portables	3.1-73	09/29/22
	XL-45P Portables	3.1-81	09/29/22
	XG-75P and XG-75Pe Portables	3.1-87	01/30/23
	XG-25P Portables	3.1-101	01/30/23
	XG-15P Portables	3.1-109	09/29/22
	P5500 Portables	3.1-115	01/30/23
4	Mobiles		
	Multi-Mode Mobiles		
	XL-200M Mobiles	4.1-1	12/29/22
	XL-185M Mobiles	4.1-7	12/29/22
	XG-75M/M7300 Mobiles	4.1-13	09/29/22
	XG-25M Mobiles	4.1-19	09/29/22
	M5300 Mobiles	4.1-23	09/29/22
5.	Desktop/Control Stations and Remote Controllers		
٠.	Multi-Mode Desktop/Control Stations		
	CS7000 Control Station	5.1-1	09/29/22
	P25 ^{IP} and Conventional Desktop/Control Stations and Remote Controllers		- / /
	Conventional DC, Tone, and IP Tone Remote Controller	5.2-1	09/29/22
6.	Radio Programming	6.1-11	09/29/22



Issued: 01/30/23

Table of Contents (Cont'd)

		Latest Revision
7.	Station and Site Equipment	
	Two47™ Station and Site Equipment	
	Two47™ Trunked Base Station7.1-1	12/29/22
	P25 ^{IP} Station and Site Equipment	
	MASTR® V P25 ^{IP} Trunked Base Station7.2-1	09/29/22
	MASTR® V P25 ^{IP} Trunked Auxiliary Receiver7.2-5	09/29/22
	MASTR® V P25 ^{IP} Conventional Base Station7.2-7	09/29/22
	MASTR® V P25 ^{IP} Conventional Auxiliary Receiver	09/29/22
8.	Network Switching and Management	
	Network Overview8.1-1	09/29/22
	VIDA® Network Switching and Management	
	VIDA® Premier8.2-1	09/29/22
	VIDA® Unite8.2-3	09/29/22
	VIDA® Connect8.2-5	09/29/22
	Power258.2-7	09/29/22
	VIDA® Essentials8.2-11	09/29/22
	Unified Administration System (UAS)8.2-15	09/29/22
	VIDA® Virtual Site8.2-17	12/29/22
	Pathway+ Analog Radio Gateway8.2-19	09/29/22
	VIDA® Inter-RF Subsystem Interface (ISSI) Gateway8.2-21	09/29/22
	Encompass Gateway for DFSI8.2-23	09/29/22
	VIDA® Transcoder8.2-25	09/29/22
	VIDA® Telephone Interconnect (VTI)8.2-27	09/29/22
	StatusAware for Location Services8.2-29	09/29/22
	ProVoice™ and EDACS® Network Switching and Management	
	EDACS® Migration Gateway8.3-1	09/29/22



Company Proprietary and Confidential All prices and products are subject to change without notice.

Table of Contents (Cont'd)

	Latest Revision
9. Key Management ProVoice™, EDACS®, P25™, and Conventional Key Management P25™ Network Key Management Facility (KMF)	
10. Dispatch Systems/Consoles VIDA® Dispatch	
Symphony™ Dispatch Console10.1-:	1 09/29/22
V ^{IP} Dispatch Console10.1-	9 09/29/22
11. Command and Control Solutions Situational Awareness Mapping	1 09/29/22
12. Data ProVoice™, EDACS®, and P25 ^{IP} Data Products Radio TextLink	1 09/29/22
13. Applications BeOn® Products	
BeOn Group Communications Suite	1 09/29/22
14. Mission Critical Alliance	1 01/30/23
15 Vendor Products 15 1-	1 09/29/22



Issued: 01/30/23

This page intentionally blank



CUSTOMER SERVICE AND ORDERING INFORMATION

CUSTOMER AND FINANCIAL SERVICES

Issued: 09/29/22

This catalog contains pricing and ordering information on standard two-way mobile radio equipment, control devices, and accessories manufactured by L3Harris Technologies and complementary equipment supplied by other manufacturers.

Updates, such as product additions or price changes, will be made promptly to the catalog information that appears on our website. The address for the website appears below. This catalog will be issued periodically.

The following sections are included for ease of ordering:

- Code Numbers for Radio Services Applicable code must be stated on all orders. Codes represent the customer classification of radio equipment users.
- Hazardous Atmosphere Categories Selected portable radios with appropriate factory installed options are certified as Intrinsically Safe for use in Division 1, Class I hazardous locations in the presence of Gas Groups C and D atmospheres, Class II hazardous locations in the presence of Gas Groups E, F, and G atmospheres, Class III hazardous locations, and as Nonincendive for use in Division 2, Class I hazardous locations in the presence of Gas Groups A, B, C, and D. Typical certification information is shown herein. See product data sheets for actual product specifications.
- Customer Contact Information and Financial Services Web addresses, contacts and telephone numbers, standard payment terms and financing plans, order acceptance and documentation, sales to leasing companies, customer credit application, and Uniform Commercial Code (UCC-1) Financing Statement.
- Warranty and Rechargeable Battery Warranty Copies of L3Harris warranties are located at the website https://www.harris.com/solution/pspc-customer-service.

Each catalog listing is identified with an Equipment Class Code where applicable, a brief description, and/or rating to confirm selections for ordering purposes. The Equipment Class Codes that appear in the catalog are used as ordering number "prefixes" only, therefore they do not form part of the actual model or option number. However, the equipment class code letter must be stated when ordering. Equipment Class Codes are listed as follows:

E/C	Description
ВС	Bid Cost
С	Combination Model
L	Software Services
LD	License with Delivery
N	Option – Configured
NB	Feature Option
Р	Part
S	Service Part
V	Vendor Option
VC	Vendor Customizes to L3Harris Specifications
VM	Vendor Combination Model
VN	Vendor Option – Configured
Υ	Special Code (use only when directed)



CUSTOMER AND FINANCIAL SERVICES (Cont'd)

All prices and products are subject to change without notice. All prices shown are US Dollars. Shipping and handling charges are to be paid or billed to the customer. The Purchaser is responsible for the payment of excise, sales, use, and similar taxes that may be applicable.

All orders are subject to acceptance at the L3Harris facilities in Lynchburg, Virginia. Orders must be sent electronically, faxed, or submitted on an L3Harris order form and will be subject to the standard terms and conditions.



CODE NUMBERS FOR RADIO SERVICES (FOR APPLICATION IN THE U.S.A. ONLY)

On all orders, insert applicable code number in the CLASS OF SERVICE box at the bottom of the order form. Codes represent the customer classification of radio equipment users.

BUSINESS & INDUSTRIAL

EOO - SPECIAL EMERGENCY (90)

Issued: 09/29/22

E15 - Ambulance (Privately Owned) E20 - Doctor

E30 - Veterinarian

E45 - School Bus (Privately Owned)

E55 - Hospital (Privately Owned)

GOO - PETROLEUM (90)

G10 - Pipeline

G20 - Refining G30 - Producing

G40 - Drilling

G50 - Exploration G90 - Other

HOO - FOREST PROD. (90)

IOO - SPECIAL INDUSTRIAL (90)

I10 - Agriculture I20 - Shaft Mining

I21 - Strip Mining

I30 - Heavy Construction (Bridges, Roads, etc.)

131 - Special Trade Contractor

I32 - Water Well Drilling

I33 - Water, Oil, Gas, or Power Product

Systems

I40 - Newspaper Periodicals (Relay Press)

150 - Concrete Asphalt Delivering

I51 - Fuel Oil/LP Gas Deliveries

160 - Oil Field Maintenance & Service

I90 - Other

JOO - BUSINESS (90)

J10 - Building Contractor J11 - Heavy Construction

J12 - Excavating and Grading

J13 - Electrical Contractor

J20 - Wholesale Commercial Product

Dealers

J21 - Commercial & Industrial Machinery,

Equipment & Supplies

J30 - Retail Consumer Products

J31 - TV and Appliance Dealers

J32 - Heating, Plumbing, Air Conditioning

Equipment Dealers

J33 - Fuel Oil/LP Gas Dealers

J34 - Building Material Dealers J35 - Automobile Dealers

J36 - Gasoline Service Stations

Auto Tire, Battery & Accessory Parts

BUSINESS & INDUSTRIAL

J38 - Electronic Sales & Service (Not included in J31)

339 - Real Estate

J40 - Retail Services

J41 - Laundry & Dry Cleaning

J42 - Exterminators

J43 - Automobile Repair

J44 - Detective Agencies

J45 - Septic Tank & Sewer Service

J46 - Credit Agencies J47 - Insurance Agencies

Commercial Products Sales & Service

J51 - Vending Machines

J52 - Paper and Pulp J53 - Two-Way Radio

J60 - Agriculture

J70 - Manufacturing J90 - Other

KOO - MANUFACTURERS (90)

K10 - Chemicals

K20 - Primary Metals

K21 - Metal Working

K30 - Textiles

K40 - Machinery

K90 - Other

LOO - LOW POWER INDUSTRIAL (90)

(Now under Business)

NOO - MOTOR CARRIER (90)

N10 - Local & Suburban Passenger

(Privately Owned) N20 - Intercity Passenger

N30 - Local Trucking

N40 - Intercity Trucking

N90 - Other 000 - CITIZENS (95)

019 - Local and or Intercity Garage

O20 - Construction

030 - Retail Sales

040 - Service Trades Personal Use

090 - Other QOO - MISC. COMMON CARRIER (90)

Q20 - RCC Affiliated with MR

030 - RCC End-user

040 - Telephone Co. End-user

YOO - AUTO EMERGENCY (90) Y10 - Service Station or Garage

Y20 - Wrecker Service

Y30 - Automobile Club

ZOO - TAXI (90)

PUBLIC SERVICE

AOO - POLICE (90)

A10 - Municipal A20 - County

A30 - State Agency

A90 - Other

BOO - FIRE (90)

B10 - Municipal Paid

B20 - Municipal Volunteer

B30 - County Paid

B40 - County Volunteer

B90 - Other

COO - FORESTRY CONSERVATION (90)

DOO - HIGHWAY MAINTENANCE (90)

EOO - SPECIAL EMERGENCY (90)

E10 - Ambulance Service (Publicly Owned)

E40 - School Bus (Publicly Owned)

E50 - Hospital (Publicly Owned)

E60 - Civil Defense

E70 - Search-Rescue

F90 - Other

FOO - LOCAL GOVERNMENT (90)

F10 - Municipal

F20 - State Agency F90 - Other

IOO - SPECIAL INDUSTRIAL (90)

I70 - Telephone Maintenance

MOO - POWER (90)

M10 - Municipally Owned Utility

M20 - State Owned Utility

M30 - Cooperative Utility

M40 - Privately Owned Electric Co.

M50 - Privately Owned Gas Co.

M60 - Privately Owned Water Co. M90 - Other

NOO - MOTOR CARRIER (90)

N60 - Mass Transit (Public) POO - INDEPENDENT TELEPHONE (21)

Q10 - MISC. COMMON CARRIER (90)

(RCC Not affiliated with MR)

SOO - TRAFFIC (90)

(Include Local Government)

TOO - TRANSPORTATION (90)

T10 - Railroad T20 - Airlines

T30 - Steamship Lines

BELL SYSTEM 100 - Western Electric/Rell IMTS 200 - Western Electric/Bell Other

PUBLIC SERVICE (Federal Government)

	Defe	nse		
	Non-	-GSA	GS	SA
Agency	DOM	EXP	DOM	EXP
Air Force	W50	W52	W5G	W5E
Army	W10	W12	W1G	W1E
Navy	W20	W22	W2G	W2E
Marines	W30	W32	W3G	W3E
NSA	W40	W42	W4G	W4E
Classified Acct's	W60	W62	W6G	W6E
NASA	W70	W72	W7G	W7E
Red Cross	W80	W82	W8G	W8E
Other Defense	W90	W92	W9G	W9E

Non-Defense									
	Non-	Non-GSA GSA			Non-GSA		GSA		
Agency	DOM	EXP	DOM	EXP	Agency	DOM	EXP	DOM	EXP
U.S. Fish & Wildlife Service	V10	V12	VlG	V1E	Bureau of Alcohol, Tobacco	370	372	37G	37E
Bureau of Land Mgt.	V20	V22	V2G	V2E	& Firearms				
Bureau of Indian Affairs	V30	V32	V3G	V3E	U.S. Customs Service	380	382	38G	38E
Bureau of Reclamation	V40	V42	V4G	V4E	U.S. Secret Service	390	392	39G	39E
National Park Service	V50	V52	V5G	V5E	White House	410	412	41G	41E
U.S. Forest Service	V60	V62	V6G	V6E	Communications Agency				
U.S. Coast Guard	V70	V72	V7G	V7E	Public Health Service	420	422	42G	42E
Dept. of Transportation	V80	V82	V8G	V8E	I.R.S.	430	432	43G	43E
Various Power Admin's.	V90	V92	V9G	V9E	National Weather Service	440	442	44G	44E
U.S. Postal Service	310	312	31G	31E	National Oceanographic &	450	452	45G	45E
Veterans Administration	320	322	32G	32E	Atmospheric Administration				
Drug Enforcement Admin.	330	332	33G	33E	Department of Labor	460	462	46G	46E
F.B.I.	340	342	34G	34E	Agency for International	470	472	47G	47E
U.S. Marshalls	350	352	35G	35E	Development				
Immigration &	360	362	36G	36E	Embassies/State	480	482	48G	48E
Naturalization Service		1			Department		1	1	
	ĺ	ĺ		ĺ	Other Non-Defense	490	492	49G	49E



HAZARDOUS ATMOSPHERE CATEGORIES

Typical certification information is shown herein. See product data sheets for actual product specifications. Selected portable radios with appropriate factory installed options are certified as Intrinsically Safe for use in Division 1 Class I, hazardous locations in the presence of Gas Groups C and D atmospheres, Class II hazardous locations in the presence of Gas Groups E, F, and G atmospheres, Class III hazardous locations, and as Nonincendive for use in Division 2, Class I hazardous locations in the presence of Gas Groups A,

INTRINSICALLY SAFE

Electrical equipment that is incapable of releasing sufficient electrical or thermal energy under normal or abnormal operating conditions to cause ignition of a specific hazardous mixture and air.

NON-INCENDIVE

Electrical equipment that is incapable of releasing sufficient electrical or thermal energy under normal operating conditions only which cause ignition of a specific hazardous mixture and air.

Class I, Division 1. A Class I, Division 1 location is a location: (1) in which hazardous concentrations of flammable gases or vapors exist continuously, intermittently, or periodically under normal operating conditions; or (2) in which hazardous concentrations of such gases or vapors may exist frequently because of repair or maintenance operations or because of leakage; or (3) in which breakdown or faulty operation of equipment or processes that might release hazardous concentrations of flammable gases or vapors, and might also cause simultaneous failure of electric equipment.

Class I, Division 2. A Class I, Division 2 location is a location: (1) in which volatile flammable liquids or flammable gases are handled, processed, or used, but in which the hazardous liquids, vapors, or gases will normally be confined within closed containers or closed systems from which they can escape only in case of accidental rupture or breakdown of such containers or systems, or in case of abnormal operation of equipment; or (2) in which hazardous concentration of gases or vapors are normally prevented by positive mechanical ventilation, and which might become hazardous through failure or abnormal operation of the ventilating equipment; or (3) that is adjacent to a Class I, Division 1 location, and to which hazardous concentrations of gases or vapors might occasionally be communicated unless such communication is prevented by adequate positive-pressure ventilation from a source of clear air, and effective safeguards against ventilation failure are provided.

Class II, Division 1. A Class II, Division 1 location is a location: (1) in which combustible dust is or may be in suspension in the air continuously, intermittently, or periodically under normal operating conditions, in quantities sufficient to produce explosive or ignitable mixtures; or (2) where mechanical failure or abnormal operation of machinery or equipment might cause such explosive or ignitable mixtures to be produced, and might also provide a source of ignition through simultaneous failure of electric equipment, operation of protection devices or from other causes; or (3) in which combustible dusts of an electrically conductive nature may be present.

Class II, Division 2. A Class II, Division 2 location is a location in which combustible dust will not normally be in suspension in the air or will not be likely to be thrown into suspension by the normal operation of equipment or apparatus in quantities sufficient to produce explosive or ignitable mixtures, but: (1) where deposits or accumulations of such combustible dust may be sufficient to interfere with the safe dissipation of heat from electric equipment or apparatus; (2) where such deposits or accumulations of combustible dust on, in, or in the vicinity of electric equipment might be ignited by arcs, sparks, or burning material from such equipment.

Class III, Divisions 1 & 2. Class III locations are those which are hazardous because of the presence of ignitable fibers or flyings. Equipment listed for installation in Class III locations is designed to exclude the fibers and flyings from the equipment enclosure and to function without developing excessive surface temperatures.

Group C Atmospheres - Chemical

acetaldehyde ethylenimine allyl alcohol ethyl mercaptan n-butyraldehyde ethyl sulfide carbon monoxide hydrogen cyanide crotonaldehvde hydrogen sulfide cyclopropane morpholine diethyl ether 2-nitropropane diethylamine tetrahydrofuran

epichlorohydrin unsymmetrical dimethyl ethylene

(UDMH 1, 1-dimenthyl hydrazine)

Issued: 09/29/22

Group D Atmospheres - Chemical

acetic acid (glacial) methane (natural gas) methanol (methyl alcohol) acetone 3-methyl-1-butanol (isoamyl acrylonitrile

alcohol) ammonia1

methyl ethyl ketone benzene methyl isolbutyl ketone butane

2-methyl-1-propanol (isobutyl 1-butanol (butyl alcohol)

alcohol) 2-butanol (secondary butyl

2-methyl-2-propanol (tertiary alcohol)

butyl alcohol) n-butyl acetate isobutyl acetate petroleum naptha²

di-isobutylene pyridine ethane octanes ethanol (ethyl alcohol) pentanes

ethyl acetate 1-pentanol (amyl alcohol)

ethyl acrylate (inhibited) propane

ethylene diamine (anhydrous) 1-propanol (propyl alcohol) ethylene dichloride 2-propanol (isopropyl alcohol)

ethylene glycol monomethyl ether propylene gasoline styrene heptanes toluene hexanes vinyl acetate vinyl chloride isoprene isopropyl ether xylenes

mesityl oxide

Group E Atmospheres

Atmospheres containing metal dust, including aluminum, magnesium, and their commercial alloys, and other metals of similarly hazardous characteristics.

Group F Atmospheres

Atmospheres containing carbon black, charcoal or coke dusts which have more than 8 percent total volatile material (carbon black per ASTM D1620, charcoal, coal and coke dusts per ASTM D271) or atmospheres containing these dusts sensitized by other materials so that they represent an explosion

Group G Atmospheres

Atmospheres containing flour, starch, grain, or combustible plastics or chemical dusts.

Explanation of the classes, divisions and atmospheres above can be found in Article 500 of the National Electrical Code.



¹ For classification of areas involving ammonia atmosphere, see Safety Code for Mechanical Refrigeration (ANSI/ASHRAE 15-1978) and Safety Requirements for the storage and handling of Anhydrous Ammonia (ANSI/CGA G2.1-1972).

²A saturated hydrocarbon mixture boiling in the range 20-135°C (68-275°F). Also known by the synonyms benzene, ligroin, petroleum ether, or naptha.

CUSTOMER CONTACT INFORMATION

Customer Care

UNITED STATES	INTERNATIONAL/CANADA
1-800-368-3277 (telephone)	1-434-455-6403 (telephone)
1-321-409-4393 (fax)	1-321-409-4394 (fax)
PSPC_CustomerFocus@L3Harris.com (U.S. email)	PSPC_InternationalCustomerFocus@L3Harris.com (International email)
FEDERAL	
1-800-368-3277 (telephone)	
1-321-409-4393 (fax)	
PSPC_FedCustFocus@L3Harris.com (Federal email)	

Technical Assistance Center (TAC)

UNITED STATES/CANADA	INTERNATIONAL	
1-800-528-7711 (telephone)	1-434-385-2400 (telephone)	
1-434-455-6712 (fax)	1-434-455-6712 (fax)	
PSPC_TAC@L3Harris.com (email)	PSPC_TAC@L3Harris.com (email)	

Technical Training

UNITED STATES/CANADA	INTERNATIONAL	
1-434-455-9469 (telephone)	1-434-455-9469 (telephone)	
1-434-455-6788 (fax)	1-434-455-6788 (fax)	
wanda.mcgee@L3Harris.com (email)	wanda.mcgee@L3Harris.com (email)	

MAILING ADDRESS:

L3Harris Technologies Public Safety and Professional Communications 221 Jefferson Ridge Parkway Lynchburg, VA 24501

ATTENTION: _____

(Appropriate Department)



Issued: 09/29/22

FOR APPLICATION IN THE USA ONLY CUSTOMER FINANCIAL SERVICES

NAME	FUNCTION	TELEPHONE	FAX
Don Hathaway	Senior Director, Finance	434-455-9223	434-455-6772
Marlene Streath	Manager, Bids & Proposal Finance	434-455-9286	434-455-6772

MAILING ADDRESS:

L3Harris Technologies Public Safety and Professional Communications 221 Jefferson Ridge Parkway Lynchburg, VA 24501

ATTENTION:	
	(Appropriate Department)

Issued: 09/29/22

FOR APPLICATION IN THE USA ONLY STANDARD PAYMENT TERMS AND FINANCING PLANS

Any deviation from "standard terms" must have prior approval by the appropriate managers (Vice President/ Director) and the business segment financial manager or Business Services Financial Manager before being quoted or obtaining a signed order from the purchaser. All orders are subject to acceptance at Lynchburg, Virginia.

OPEN ACCOUNT TERMS

- 1. Products & Services Net 15 and Net 30 days from invoice date.
- 2. Systems Core Products:

A - Under \$100K Net 30 terms B - \$100K or over 90% Net 30

10% Acceptance

3. Trunking: 20% Deposit

10% Customer Design

Review 65% Net 30 5% Acceptance

LATE CHARGES

If invoices are not paid when due, Late Charges will be assessed to the account at the legal rate allowed (usually 1.5% monthly) on the unpaid delinquent balance. Late Charges are due in full at the time of settlement.

CASH ON DELIVERY (COD)

- Order must be signed, and 10% deposit required.
- Shipment must be direct to the customer.
- Carrier will require payment in the form of CASH, CASHIERS or CERTIFIED CHECK.

CASH WITH ORDER (CWO)

Check must be for the total order value including tax and any premium freight charges.

REGULAR AND STANDBY LETTER OF CREDIT

Letters of Credit are a guarantee of payment on account by the issuing Bank. This is a Credit/Sales tool used to open up new or marginal accounts until a satisfactory pay record has been established.

END USER FINANCING

Tax exempt financing for qualified end users acquiring L3Harris equipment and services is available through PNC Equipment Finance. Sales Contact information is available on the L3Harris website.



FOR APPLICATION IN THE USA ONLY ORDER ACCEPTANCE AND DOCUMENTATION

- All orders are subject to the most current version of L3Harris Technologies' Standard Terms and Conditions of Sale.
- ALL orders require Credit review and approval.
 Do Not release any "consignment" equipment until the order is approved.
- When placing an order on our Equipment Order Form, the exact legal name of the business must be shown along with the title or position of the person signing. If the customer elects to use his or her company's purchase order form in lieu of signing our order forms, the purchase order must show the following:
 - 1. PO must be made out to "L3Harris."
 - 2. Terms of payment must be indicated.
 - 3. A "ship to" address must be indicated.
 - 4. Total amount of the order must be indicated.
 - 5. Contract or PO is signed by the customer and authorized L3Harris personnel.
 - 6. Contract or order represents an irrevocable notice to proceed.
 - 7. All required frequencies have been licensed.
 - 8. Description of products being sold is stated.
 - 9. Estimated date of delivery is defined.

All orders and related documents are legal agreements between the customer and L3Harris. Any deficiencies in these documents can seriously jeopardize our ability to enforce the contract. Any changes or alterations on the L3Harris order forms or the customer's purchase order must be initialed by the customer.

A copy of the proposal and/or bid specifications, including payment terms and conditions of sale, must accompany our Equipment Order Form on all orders resulting from Bids and Proposals.

Issued: 09/29/22

 All orders are subject to acceptance at Lynchburg, Virginia. In the event acceptance of a proposal by the customer would bind the company upon such acceptance by the customer, credit review and approval of the proposal must be obtained in advance.

FOR APPLICATION OUTSIDE THE USA

- Any order which does not comply with the international standard terms and conditions (including all orders submitted on customer purchase order forms) is subject to review and written acceptance by L3Harris Technologies at Lynchburg, Virginia.
- Should payment be by letter-of-credit, then it must:
 - 1. Be confirmed and irrevocable.
 - 2. Be placed on a major US bank.
 - 3. Have all banking charges the responsibility of the applicant.
 - 4. Stipulate payment on sight.
 - 5. Have an expiration date sufficient to allow manufacture of equipment.
 - Be subject to acceptance at Lynchburg, Virginia.

SALES TO LEASING COMPANIES

Communication equipment may be sold direct to a Leasing Company providing a financing service for an end user subject to the following:

- The order must identify the end user for warranty purposes.
- Equipment cannot be sold to a Leasing Company owned or controlled by a Dealer.
- A 10% deposit from the Leasing Company is required with the order.
- The order should be written on our Equipment Order Form and signed by an authorized officer.
 Purchase orders direct from a Leasing Company in lieu of a signed Equipment Order Form are subject to review and acceptance of terms and conditions, i.e. payment, delivery, cancellation, warranty, etc.



CUSTOMER CREDIT APPLICATION

L3Harris Technologies
Public Safety and Professional Communications
Attn: Customer Financial Services
221 Jefferson Ridge Parkway
Lynchburg, VA 24501

CUSTOMER LEGAL NA	ME:			
COMPLETE STREET AD	DRESS:			
				ZIP:
TELEPHONE:			FAX:	
FOR THE PURPOSE OF	ESTABLISHING CRED	IT, WE/I SUBMIT THE	FOLLOWING DATA:	
1. ANTICIPATED CREI	DIT REQUIREMENTS: \$;		
2. BUSINESS STARTE	D (MO/YR):	TYPE	BUSINESS:	
3. BUSINESS IS A	CORPORATION	PARTNERSHIP	PROPRIETORSHIP	
4. NAMES OF OFFICER	RS, PARTNERS OR OWI	NER(S):		
NAME			TITLE	
NAME			TITLE	
NAME			TITLE	
5. BANK REFERENCE:				
NAME:			ACCT. #	
STREET:				
CITY:			STATE:	ZIP:
TELEPHONE:			CONTACT:	
6. TRADE REFERENCE	S (NO CREDIT CARD):			
NAME:			ACCT. #	
STREET:				
CITY:			STATE:	ZIP:
TELEPHONE:			CONTACT:	
NAME:			ACCT. #	
CITY:			STATE:	ZIP:
				ZIP:
	PY OF YOUR LATEST BA ED ONLY FOR CREDIT I		&L STATEMENTS WHICH V	VILL BE HELD IN STRICT
SIGNATURE		-	TITLE:	DATE



FOR APPLICATION IN THE USA ONLY

UNIFORM COMMERCIAL CODE (UCC-1) FINANCING STATEMENT

PURPOSE

 To be filed/recorded with the Secretary of State and/or local County Clerk to perfect a security interest (lien) on the equipment being financed.

REQUIRED FOR

 All financing terms excluding the Equity Lease for Governmental Agencies.

COMPLETING THE UCC-1 FORM

- Most states require the UCC-1 form to be typed.
- Use complete legal name and address of the purchaser (same as on the contract).
- Secured Party is: L3Harris Technologies, Public Safety and Professional Communications, P.O. Box 2000, Lynchburg, VA 24501. (Will be signed in Lynchburg, Virginia.)

List quantity and description of major items of equipment.

Issued: 09/29/22

Purchaser must sign (same as on the contract).

WHICH FORMS TO USE AND HOW MANY

 The next page contains a list by state showing the UCC-1 requirements. The requirements for filing are determined by each state and subject to change, therefore additional documentation could be required to perfect our security interest.



Issued: 09/29/22

FOR APPLICATION IN THE USA ONLY UNIFORM COMMERCIAL CODE (UCC-1)

State Form Required **Copies Required** Alabama Standard 1 Alaska Alaska 1 1 Arizona Arizona Only 2 Arkansas Standard California California Only 1 Colorado Standard 1 Connecticut Standard 1 Delaware Standard 1 District of Columbia Standard 1 Florida Florida Only 1 Standard 1 Georgia Hawaii Hawaii Only 1 Idaho Standard 1 1 Illinois Illinois Only 1 Indiana Standard Iowa Standard 1 Kansas Standard 1 Kentucky Standard 1 Louisiana Chattel Mortgage Only NA Maine Standard 1 Maryland Maryland Only 2 Massachusetts Standard 2 1 Michigan Michigan Minnesota Only 1 Minnesota 2 Mississippi Mississippi 2 Missouri Standard 1 Montana Standard Standard 1 Nebraska 2 Nevada Nevada Only 2 New Hampshire Standard 1 **New Jersey** New Jersey **New Mexico** Standard 1 **New York New York** 2 North Carolina Standard 2 North Dakota Standard 1 2 Ohio Standard Oklahoma Standard 1 Oregon Oregon 1 Pennsylvania Only 2 Pennsylvania Rhode Island Standard 1 1 Standard South Carolina Standard 1 South Dakota Tennessee Standard 1 Texas Texas Only 1 Utah Utah 1 2 Vermont Standard 2 Virginia Virginia Only 1 Washington Washington Only 2 West Virginia Standard Standard 1 Wisconsin Standard 1 Wyoming



This page intentionally blank



All prices and products are subject to change without notice.

L3HARRIS DEVICE MANAGEMENT

Product Code: RE

Issued: 09/29/22

L3Harris Device Management provides users a fast and easy way to program XL radios through Wi-Fi® and LTE, and then track that information back into a centralized database.

For radio administrators, L3Harris Device Management:

- Eliminates the hassle of physical boundaries and wires needed to program radios
- Reduces total cost of ownership of devices by minimizing in-field technician programming
- Manages all devices remotely with an easy-to-use, secure, cloud-based application

Device Management Components

Annual Licensing - Subscription Months

XL radios using device management will require an annual license per device that breaks down into Subscription Months. A Subscription Month is needed for any functionality beyond viewing within the Device Management application. The number of Subscription Months purchased is calculated by the number of devices in a fleet multiplied by the number of months in the years purchased. Once purchased, Subscription Months are pooled per customer and available until used by active devices.

Device Management Web Application

Access Device Management through a secure login in our intuitive web application. The radio administrator's job of managing programming for multiple devices becomes easier and more effective with this application. The application provides a host of features that improve department or agency productivity while reducing costs. Device Management features include:

- Job creation to program firmware, personalities, voice annunciation files, and/or radio encryption modules into radios
- Radio collections to keep similar radios together to make for easier programming
- Detailed information about each radio to help track radio code or personality revisions
- Reporting capabilities on radios or programming activity
- Intuitive bundling capabilities to send multiple files to multiple radios at one time
- Personality overrides to send one personality to multiple devices with different Unit IDs

Device Management Benefits

L3Harris provides a user-friendly, cost effective way of programming and managing XL radios.

- Total cost of ownership savings. Simplify radio programming and remove physical boundaries by remotely updating radios, reducing in-field technician programming and lowering costs
- **Visibility into radios**. The powerful Device Management application provides administrators with insightful radio details to know when devices need to be updated to maintain top performance
- Ready-to-go convenience. All radios produced after May 1, 2020 come DM ready, making it possible to avoid physically touching the radios for setup before deployment

Options for Device Management are included on the catalog pages for the XL radio family and for Terminal Managed Services.

EXPORT CONTROL NOTE: Our products may require a validated Export License issued by the Department of Commerce prior to exporting from the United States.



This page intentionally blank



Issued: 09/29/22

The body-worn and mobile radio devices used by First Responder, Utility, and Transportation personnel provide the critical communications resources that are vital in maintaining user and community safety. Organizations need to maximize the lifespan and operational efficiency of these devices through a comprehensive maintenance plan. L3Harris offers three service tiers for XL Portable and Mobile radios to help customers keep their complex critical communications devices operating at peak performance. L3Harris also creates custom plans that are tailored to meet an organization's unique requirements. Customers select the plan that works best for their organization, budget, and resource strategy.

	PSPC XL Terminal Managed Services At-a-Glance					
		TERMINALS ASSIST	TERMINALS PARTNER	TERMINALS MANAGED		
Extended XL	Preferred Technical Support (8x5)	~				
Warranty -	Standard Repair Services	~	~			
	Software Managed Services	~	✓	✓		
	Premium Technical Support (24x7)		✓	✓		
	Annual Preventive Maintenance and Tune Up		✓	~		
	HTU, Virtual and Classroom Training		Available Option			
	Expedited Repair Services			~		
	SMS Installation			✓		
	On Site Training			~		
	Fleet Database Updates for new terminals (UAS)			✓		
	On-site radio programming (RPM2)			~		
	Device Management	Available Option	Available Option	~		
	On Demand Services	Available Option	Available Option	Available Option		

Terminals ASSIST

The L3Harris Terminals ASSIST level of support for XL radio devices provides the same features which customers receive under the radio's warranty period, ensuring that user gear operates at its peak performance level:

- Preferred Technical Support
- Standard Repair Services
- Software Managed Services (SMS)

Preferred Technical Support

Continuous operation of a system providing critical communications leads customers to recognize the importance of having assistance of technical experts to assist with resolving device issues. When radio questions arise, the personnel responsible for maintaining communications are reassured when they have technical expertise available to assist. Preferred Technical Support provides this assurance on an 8x5 workday basis with toll-free phone access to L3Harris' Technical Assistance Center (TAC). Support is on a first-in, first-out basis with a commitment to contact the customers via return phone, email, or fax no later than the next business day. Preferred TAC Support is available via telephone from 8 AM to 5 PM Monday through Friday, excluding holidays. All North American time zones are covered by Preferred TAC Support. Communications received after hours will receive attention the next business day.



TAC is available to support customers with answers to technical and user support questions about operations, programming, software, maintenance, and troubleshooting issues. Users also have self-service access to the L3Harris Tech-Link website which offers a variety of technical information, technical bulletins, and manuals with search engine support. Calls to TAC are logged and assigned a tracking number for more efficient handling of each specific situation and are added to our knowledge base to quickly resolve any future issues efficiently.

TAC services provide key benefits such as

- Toll-free telephone access to TAC for year-round support
- Technical assistance on L3Harris terminal equipment
- One-hour guaranteed callback window for emergency off-air calls
- All-Access subscription to the online L3Harris Tech-Link website, a complete library of technical resources and product information
- TAC coordination with on-site service personnel when necessary

Standard Repair Services

L3Harris provides repair services for XL portable and mobile radios. L3Harris will perform operational checks to determine the nature of the problem and repairs required. After repairs are completed, functionality tests are run to validate the updates. This cost-effective program is tailored for the Terminals ASSIST program and returns the repaired radio within approximately <u>ten</u> working days from receipt at the L3Harris repair facility. Flat-rate repairs allow customers to budget their repair costs. Pricing applies to units that are defective through normal wear and usage.

Factory Repair and Return Ordering Instructions

Contact L3Harris' Customer Care Center to request a Return Material Authorization (RMA) number for items being returned to L3Harris Technologies for repair:

Telephone: U.S. 1-800-368-3277

International and Canada 1-434-455-6403

Fax: U.S. 1-321-409-4393

International and Canada 1-321-409-4394

Email: U.S. Customers Only PSPC CustomerFocus@L3Harris.com

International Customers Only PSPC_InternationalCustomerFocus@L3Harris.com

Domestic customers may request a repair RMA by completing the form located at the link below.

https://www.l3harris.com/all-capabilities/pspc-customer-care

All returns must be authorized by Customer Care for issuance of a Return Material Authorization prior to sending any material for repair.



Software Managed Services

Issued: 09/29/22

Software Managed Services (SMS) for terminals provides issue resolution releases for XL radios when a customer calls the Technical Assistance Center with an issue. TAC will validate the issue and if an XL radio software release is available which resolves the problem, this will be provided as part of the SMS program. These releases may also contain improvements and enhancements for current generation radio software as well as occasional new product capability and the ability to enable licensed features. Keeping terminal and system infrastructure software up to date is vital to maintaining the value of the initial purchases so future capabilities such as Mission Critical PTT (MCPTT) can be deployed to the system's users. Under L3Harris Service Assist SMS, customers will receive:

- Software releases for radio terminals to resolve issues
- Software release notes and features summary with each release
- Terminal configuration audit performed with initial subscription
- Current releases as supported by the Customer radio hardware at enrollment
- Software installation support from the PTS service
- Software replacement services if media becomes corrupt or damaged
- Enhancements for existing features may be included in the issue resolution release.
- New features built upon earlier generations of software capability to enable new licensed features may be included in the issue resolution release.

E/C	Model No.	List Price \$	Description		
XL-400	P Portables				
N	XF-Y1EWP	100.00	SERVICE ASSIST, EXT WARRANTY 1YR, XL400P		
N	XF-Y2EWP	150.00	SERVICE ASSIST, EXT WARRANTY 2YR, XL400P		
N	XF-Y3EWP	200.00	SERVICE ASSIST, EXT WARRANTY 3YR, XL400P		
XL-200	P Portables				
N	XL-Y1EWP	100.00	SERVICE ASSIST, EXT WARRANTY 1YR, XL200P		
N	XL-Y2EWP	150.00	SERVICE ASSIST, EXT WARRANTY 2YR, XL200P		
N	XL-Y3EWP	200.00	SERVICE ASSIST, EXT WARRANTY 3YR, XL200P		
XL-185	P Portables				
N	XS-Y1EWP	100.00	SERVICE ASSIST, EXT WARRANTY 1YR, XL185P		
N	XS-Y2EWP	150.00	SERVICE ASSIST, EXT WARRANTY 2YR, XL185P		
N	XS-Y3EWP	200.00	SERVICE ASSIST, EXT WARRANTY 3YR, XL185P		
XL-150	XL-150P Portables				
N	XV-Y1EWP	100.00	SERVICE ASSIST, EXT WARRANTY 1YR, XL150P		
N	XV-Y2EWP	150.00	SERVICE ASSIST, EXT WARRANTY 2YR, XL150P		
N	XV-Y3EWP	200.00	SERVICE ASSIST, EXT WARRANTY 3YR, XL150P		
XL-95P	XL-95P Portables				
N	XN-Y1EWP	100.00	SERVICE ASSIST, EXT WARRANTY 1YR, XL95P		
N	XN-Y2EWP	150.00	SERVICE ASSIST, EXT WARRANTY 2YR, XL95P		
N	XN-Y3EWP	200.00	SERVICE ASSIST, EXT WARRANTY 3YR, XL95P		



E/C	Model No.	List Price \$	Description		
XL-45P	XL-45P Portables				
N	XK-Y1EWP	100.00	SERVICE ASSIST, EXT WARRANTY 1YR, XL45P		
N	XK-Y2EWP	150.00	SERVICE ASSIST, EXT WARRANTY 2YR, XL45P		
N	XK-Y3EWP	200.00	SERVICE ASSIST, EXT WARRANTY 3YR, XL45P		
XL-2001	XL-200M Mobiles				
N	XZ-Y1EWP	100.00	SERVICE ASSIST, EXT WARRANTY 1YR, XL200M		
N	XZ-Y2EWP	150.00	SERVICE ASSIST, EXT WARRANTY 2YR, XL200M		
N	XZ-Y3EWP	200.00	SERVICE ASSIST, EXT WARRANTY 3YR, XL200M		
XL-1851	XL-185M Mobiles				
N	XT-Y1EWP	100.00	SERVICE ASSIST, EXT WARRANTY 1YR, XL185M		
N	XT-Y2EWP	150.00	SERVICE ASSIST, EXT WARRANTY 2YR, XL185M		
N	XT-Y3EWP	200.00	SERVICE ASSIST, EXT WARRANTY 3YR, XL185M		

Terminal ASSIST Optional Services

The Terminal ASSIST package can also be tailored by adding the service below.

On-Demand Services

L3Harris and our customers collaborate to decide the appropriate level of service for each system's specific needs. However, a situation may arise where a needed service is not part of the original scope of work. L3Harris' experienced personnel will quickly respond to the need and provide customers with a quote for services on a time-and-material basis.

As an example, On-Demand Services may include

- Installation or removal of mobile radio equipment after the initial installation
- Repair of radio equipment damaged by vandalism, abuse, or physical neglect
- Rapid reprogramming or deployment of additional radios due to an unplanned event such as a hurricane

Device Management

Device Management is an available option in the Assist and Partner tiers and is included in the Managed tier of Terminal Managed Services.

Device Management allows users to remotely program XL Portables and Mobiles using the radio's Wi-Fi® or LTE broadband connection. This simple to use, cloud-based application significantly reduces programming and field technician time, resulting in a reduced Total Cost of Ownership (TCO) for your radio fleet.

E/C	Model No.	List Price \$	Description
Device Management			
N	RE-XL002	60.00	DEVICE MGMT ANNUAL SUBSCRIPTION



All prices and products are subject to change without notice.

TERMINAL MANAGED SERVICES

Terminals PARTNER

The Terminals PARTNER program includes the Standard Repair Service discussed above in the Terminals ASSIST package, as well as Annual Preventive Radio Maintenance and Tune-Up and Premium Technical Support in place of the standard level of support, and a choice of either standard open-enrollment training conducted at the L3Harris Technical Training Center or instructor-led Virtual Classroom training. Additionally, XL radio code updates are provided as part of the Terminal Partner program (for features which have been licensed by the customer).

Premium Technical Support

Premium Technical Support (PTS) provides comprehensive support 24 hours per day,7 days per week, 365 days per year with toll-free phone access to L3Harris' Technical Assistance Center (TAC). PTS subscriber calls are recognized as a priority and Support Engineers endeavor to provide a response within two hours if a technician is not readily available to answer the call.

Annual Preventive Maintenance and Tune-Up

As an option to the L3Harris Terminal ASSIST program, customers may choose to have L3Harris technicians perform preventive maintenance on terminals on an annual basis. Preventive maintenance includes scheduled tests, inspections, and alignment on a customer's radio equipment to ensure that the terminals meet L3Harris specifications and are compliant with FCC regulations.

As part of this service, L3Harris will

- Use calibrated test equipment for a consistent baseline
- Tune and align terminals to optimize performance, including testing of the reference oscillator, transmit power and receive sensitivity, and squelch
- Inspect overall radio hardware elements such as knobs, buttons, switches, gaskets, display, and accessory connections, and draft a report on recommended replacements. If radios are under L3Harris warranty, covered equipment will be replaced at no charge.
- Review the work schedule with the customer in advance of the maintenance window
- Perform preventive maintenance during hours agreed upon by the customer and L3Harris
- Summarize completed work in a written report

Terminals PARTNER Optional Services

The Terminal PARTNER package can also be tailored by adding the training services below.

L3Harris Terminal Training

Training is important to maintain and enhance the knowledge and skills of personnel who have the responsibility to operate, program, and/or maintain terminal products. L3Harris provides technical training so that customer personnel can meet their responsibilities. As part of the L3Harris Terminals PARTNER program, the customer can select either standard open-enrollment training conducted at the L3Harris Technical Training Center or instructor-led virtual classroom training or as described in the following section.



Standard Open-Enrollment Training

L3Harris will provide tuition for two (2) seats in standard open-enrollment training courses regularly scheduled for delivery at the Technical Training Center in Lynchburg, Virginia. The two seats can be used by the same individual or shared between two individuals for the following courses:

- RF Test & Troubleshooting
- XL-200P Radio Programming & Operation
- XL-200P Radio Maintenance
- OMAP Portable Radio Maintenance
- OMAP Mobile Radio Maintenance
- Any future developed radio maintenance course (e.g., XL-200M)

The customer is responsible for student travel and living expenses.

Virtual Classroom Training

The virtual classroom environment is ideal for transferring knowledge when hands-on instruction is not required and provides a cost-effective option by eliminating travel and living expenses for the instructor or students. Features include the following:

- The instructor can share assorted media such as PowerPoint presentations and videos, as well as radio system applications such as Radio Personality Manager 2 (RPM2)
- The instructor and students interact using notes, Q&A, chat, polling, and a virtual whiteboard
- The instructor and students can share their screens
- Audio is provided through VoIP and/or telephone

L3Harris will conduct two (2) four-hour customized virtual classroom training sessions delivered over two (2) consecutive days. The subject matter, training dates, and times will be mutually agreed upon between the customer and the L3Harris Training Manager. The maximum class size is twelve (12) participants.

Terminals MANAGED

The Terminals MANAGED level of support includes the standard items discussed above in the Terminals ASSIST and Terminals PARTNER packages as well as Expedited Repair Services, Software Managed Service (SMS) Installation, On-Site Training (with Traditional Classroom and Virtual Classroom training available as options for an additional fee), Fleet Database Updates for New Terminals, and On-Site Radio Programming (RPM2).

Expedited Repair Services

L3Harris provides repair services for all L3Harris-branded portable and mobile radios. L3Harris will perform operational checks to determine the nature of the problem and repairs required. After repairs are completed, functionality tests are run to validate the updates. This cost-effective flat-rate repair program is tailored for the Terminals MANAGED program and returns the repaired radio within approximately <u>five</u> working days from receipt at the L3Harris repair facility. Flat-rate repairs allow customers to budget their repair costs. Pricing applies to units that are defective through normal wear and usage.



Software Managed Services (SMS) Installation

L3Harris technicians will manage the installation of new terminal software provided under the Software Managed Service program. As part of this service, L3Harris will

- Ensure that radios continue to function at peak performance by installing the Software Managed Service updates
- Provide an installation schedule and approximate completion times
- Provide a Summary Report of actions

On-Site Training

Issued: 09/29/22

As part of the L3Harris Terminals MANAGED program, L3Harris will provide the customer with three (3) days of customized on-site training. The scope of the training will be mutually agreed upon between the customer and the L3Harris Training Manager and will be limited to terminal product operation, programming, and/or maintenance topics.

The training will be conducted at a facility provided by the customer, who is also responsible for providing the tools and equipment to support the hands-on portion of the training. The training will be conducted on mutually agreed upon dates and times for up to ten (10) participants.

Additional training options are available from L3Harris and can be added to any contract as desired for an extra cost. Training courses can be delivered in several formats:

- Virtual classroom training is ideal for transferring knowledge when hands-on instruction is not required and provides customers with a cost savings by eliminating travel and living expenses for the instructor or students
- Traditional classroom training is used to conduct system planning workshops, train on radio operation and maintenance, and perform hands-on instruction. This training occurs at the L3Harris Technical Training Center in Lynchburg, Virginia or on-site at a customer facility.

Fleet Database Updates for New Terminals

When a new agency joins a system with a large number of radios and talkgroups, L3Harris engineers can assist to update the administration system to rapidly bring the users on-line. Once the customer has defined the fleet structure and Unit IDs, L3Harris can remotely access the Administration application to complete the addition of the records. This includes entering the customer-defined information for

- New Agencies and their policies, if applicable
- Talkgroup Profiles and Personalities
- Talkgroup Property and Priority Classes
- Coverage for both Units and Groups
- Unit and Group Records
- Entering Defined Unit Privileges

This is provided as an annual service by L3Harris but can be negotiated to be performed more frequently as desired by the customer.



On-Site Radio Programming

When a new system is being deployed or a large number of additional radios must be programmed for use on an existing system, L3Harris technicians will travel to the customer's location to program the radios and rapidly bring the users on-line. If there are situations where a small number of radios must be programmed, L3Harris will work with each customer to define a process for L3Harris to provide this service. This may include the customer bringing the radios to an agreed upon service location for programming or shipping the radios to an L3Harris facility to complete the process. L3Harris will provide a business-hours schedule for the programming service and a summary report when the process has been completed.

Non-XL Radio Services

For non-XL terminals, L3Harris offers software updates for issue resolutions through the Priority Tech-Link service. Priority Tech-Link provides access to L3Harris technical manuals and purchasing a subscription will give a customer access to non-XL terminal software updates once the customer contacts TAC with a validated issue.

E/C	Model No.	List Price \$	Description
N	MAYR-NGE2A	3,000.00	SERVICE, PRIORITY TECH-LINK

Terminals Services Ordering Information

Call the L3Harris Technical Assistance Center to begin the quoting process for one of the Terminal Managed Service tiers for XL terminals or to order Priority Tech-Link for non-XL terminals.

1-800-528-7711 in the U.S. and Canada

1-434-385-2400 Worldwide.

EXPORT CONTROL NOTE: Our products may require a validated Export License issued by the Department of Commerce prior to exporting from the United States.



L3Harris offers tiered Infrastructure Managed Services to help customers keep their complex critical communications systems operating at peak performance. With three levels of assistance and multiple high-value offerings, L3Harris makes it easier for users to focus on other tasks while leaving system planning and maintenance to L3Harris. L3Harris also creates custom plans that are tailored to meet an organization's unique requirements. Customers select the tier that works best for their organization, budget, and resource strategy.

Managed Services At-a-Glance	SERVICE ASSIST	SERVICE PARTNER	SERVICE MANAGED
Premium Technical Support (PTS)	•	•	>
Security Update Management Services (SUMS+)	•	•	•
Software Managed Services (SMS)		•	•
SMS Installation		•	•
Standard Repair Services	Available Option	Available Option	•
Annual Preventive Maintenance		Available Option	•
SUMS+ Installation		Available Option	•
Planned Network Upgrades		Available Option	✓
On-Site Corrective Maintenance		Available Option	✓
Obsolescence Protection			•
Rapid Response SLA			•
Network Operations Center (NOC) Monitoring*			•
Enhanced Annual Preventative Maintenance			•
Cybersecurity Assessments			•
System Administration			•
VIDA® Secure Sentry		Available Option	•
VIDA Secure Sentry Installation		Available Option	•
On Demand Services	Available Option	Available Option	Available Option

^{*}Enhanced and custom services available



Service ASSIST

For organizations staffed to manage and maintain their own equipment, ASSIST provides two key services plus available options to reduce the burden to try to "do it all" as well as boost confidence in the condition of the equipment. Service ASSIST provides the following services:

- Premium Technical Support (PTS)
- Security Update Management Services (SUMS+)

Premium Technical Support

Continuous operation of a system providing critical communications leads customers to recognize the importance of having 24-hour-a-day, seven-day-per-week assistance. When the system malfunctions at 2 a.m., the personnel responsible for restoring operation are reassured when they have technical expertise available to assist. Premium Technical Support (PTS) provides this assurance. PTS services from L3Harris offer comprehensive support 24 hours per day,7 days per week, 365 days per year with toll-free phone access to L3Harris' Technical Assistance Center (TAC). PTS subscriber calls are recognized as a priority and Support Engineers endeavor to provide a response within two hours if a technician is not readily available to answer the call. For emergency system off-air calls, a one-hour response time is guaranteed.

PTS is always available to assist customers with answers to technical and user support questions about operations, programming, software, maintenance, and troubleshooting issues. Users also have self-service access to the L3Harris Tech-Link website which offers a variety of technical information, technical bulletins, and manuals with search engine support. Calls to TAC are logged and assigned a tracking number for more efficient handling of each specific situation and are added to our knowledge base to quickly resolve any future issues efficiently.

PTS services provides key benefits such as

- Toll-free telephone access to TAC for year-round support
- Level 1 and Level 2 Helpdesk support 24 hours per day, 7 days per week, 365 days per year
- Level 3 and Level 4 technical support on L3Harris products 24 hours per day,7 days per week, 365 days per year
- L3Harris management of third-party Level 4 technical support and account maintenance
- Priority technical assistance on systems and radio equipment
- One-hour guaranteed callback window for emergency off-air calls
- All-Access subscription to the online L3Harris Tech-Link website, a complete library of technical resources and product information
- TAC coordination with on-site service personnel when necessary



Issued: 09/29/22

Security Update Management Service+ (SUMS+)

With software and the threats against that software constantly evolving, organizations need an effective way to assess, deploy, and manage a constant flow of patches for the operating systems used in the L3Harris system. The L3Harris Security Update Management Services+ (SUMS+) offering addresses this need. SUMS+ provides periodic security updates to participating customers plus a dedicated delivery server platform that includes

- Automatic management of patches for multiple operating systems across thousands of endpoints on the system network
- · Reduction of security and compliance risks by slashing installation times from weeks to days or hours
- Greater visibility into patch compliance with flexible, real-time status monitoring, and reporting
- Up-to-date visibility and control from a single management console

Each security update delivery includes Software Release Notes. These technical documents detail

- Installation instructions
- Software and hardware compatibility information, where applicable
- Product Vulnerability Alert (PVA) resolution or mitigation information

SUMS+ releases are thoroughly tested with L3Harris System Releases to ensure that third-party software patches are compatible with Core applications.

Service ASSIST Optional Services

The Service ASSIST package can also be tailored by adding the optional service below.

Standard Repair Services

L3Harris provides repair services for L3Harris-branded system components such as infrastructure, dispatch, and site equipment. This cost-effective repair program is standard in the Service ASSIST program, allowing customers to budget their repair costs. Pricing applies to equipment that is defective through normal wear and usage. After the warranty expires, if covered L3Harris equipment fails through normal usage and wear, this service will repair the equipment at no additional cost. Labor to remove the defective equipment from the system, replace it with a spare, or re-install it after the equipment is returned from L3Harris is excluded.



Factory Repair and Return Ordering Instructions

Contact L3Harris' Customer Care Center to request a Return Material Authorization (RMA) number for items being returned to L3Harris Technologies for repair:

Telephone: U.S. 1-800-368-3277

International and Canada 1-434-455-6403

Fax: U.S. 1-321-409-4393

International and Canada 1-321-409-4394

Email: U.S. Customers Only PSPC_CustomerFocus@L3Harris.com

International Customers Only PSPC_InternationalCustomerFocus@L3Harris.com

Domestic customers may request a repair RMA by completing the form located at the link below.

https://www.l3harris.com/all-capabilities/pspc-customer-care

All returns must be authorized by Customer Care for issuance of a Return Material Authorization prior to sending any material for repair.

On-Demand Services

L3Harris and our customers collaborate to decide the appropriate level of service for each system's specific needs. However, a situation may arise where a needed service is not part of the original scope of work. L3Harris' experienced personnel will quickly assess the need and provide customers with a quote for services.



Service PARTNER

Issued: 09/29/22

Much more than emergency assistance, the Service PARTNER level of support means L3Harris works side-by-side with customers to ensure that their communications equipment is kept current and ready to perform. The PARTNER tier includes the standard items discussed above for Service ASSIST, as well as the Software Managed Services (SMS) and SMS Installation features.

Software Managed Services

Software Managed Services (SMS) provides new releases of system software tailored to each customer's system. These releases contain improvements and enhancements for current generation system software as well as occasional new product capability and the ability to enable licensed features. Keeping the infrastructure software up to date is vital to maintaining the value of the initial purchases so future capabilities such as Mission Critical PTT (MCPTT) can be deployed to the system's users. Under SMS, customers will receive

- Periodic software releases for system and programming software components
- Software release notes and features summary with each release
- System configuration audit with the initial subscription
- Current release as supported by the customer hardware at enrollment
- Software installation support from the PTS service
- Software replacement services if media become corrupt or damaged
- Enhancements for existing features
- New features built upon earlier generations of software capability to enable new licensed features

Software Managed Services (SMS) Installation

L3Harris technicians will manage the installation of SMS updates for improved performance on a bi-annual basis. As part of this service, L3Harris will

- Ensure that equipment continues to function at peak performance by installing the Software Managed Services updates
- Provide an installation schedule and approximate equipment outage times (if any)
- Provide a Summary Report of actions

Service PARTNER Optional Services

The Service PARTNER package can be tailored by adding the optional services below.

Standard Repair Services

This optional service is described under the Service ASSIST section above.



Annual Preventive System Maintenance

Preventive maintenance includes scheduled tests, checks, and alignment of the customer's equipment to ensure that the equipment meets specifications.

As part of this service, L3Harris will

- Use calibrated test equipment for a consistent baseline
- Tune and align System RF base stations to optimize performance
- Verify that System Core software revision levels are installed and operating properly
- Verify that System anti-virus software is installed and operating properly
- Share the Preventive Work Hours Schedule in advance of the maintenance window and indicate the approximate outage times (if applicable)
- Summarize completed work in a written report

SUMS+ Installation

As an option, Service PARTNER can provide trained L3Harris personnel to be brought on-site to expertly install and validate the proper completion of third-party software patches. As part of this service, L3Harris will

- Ensure that customer equipment continues to function at peak performance by installing the SUMS+ updates
- Provide an installation schedule and approximate equipment outage times (if any)
- Provide a Summary Report of actions upon request

Planned Network Upgrades

Planned Network Upgrades provide new system hardware to maintain compatibility with L3Harris System Release software under the Software Managed Services (SMS) program. Planned Network Upgrades include Core servers as well as the routers, switches, and IT components at both the Core and RF sites.

The L3Harris Planned Network Upgrade program provides a service that extends the useful life of the customer's communications infrastructure to maximize the value of that investment. The program is tailored to their system and to the exact network hardware they started their program with to create an economical way to move forward. The program creates an update strategy for key infrastructure platforms and manages the operational lifecycle of the system components to ensure that the system is operating on current network hardware and software. This program will refresh network hardware that coincides with the service life of the platforms in the customer's system and supported by the current System Release. This approach maximizes support levels going forward and minimizes the number of network hardware updates during the system lifecycle. Planned Network Upgrades allow customers to add applications such as Location Services, Incident Command Services, and converged LMR/LTE communications.

On-Site Corrective Maintenance

On-Site Corrective Maintenance provides labor to troubleshoot, repair and if necessary, remove and replace defective infrastructure equipment as agreed upon between the customer and L3Harris. L3Harris personnel will remotely troubleshoot the reported issue and dispatch a technician to the customer's location to perform the corrective maintenance. If required, the technician will replace the defective equipment using spares purchased separately by the customer, and arrange for the original item to be sent to a certified L3Harris repair facility. The corrective maintenance will be documented in a report and the customer will be informed of the status of all repairs in progress. On-Site Corrective Maintenance is performed 8 hours per day, 5 days per week Monday



All prices and products are subject to change without notice.

INFRASTRUCTURE MANAGED SERVICES

through Friday, but can be extended to 24 hours per day,7 days per week, 365 days per year if a Rapid Response Service Level Agreement is purchased. On-Site Corrective Maintenance is a standard service in the Managed Tier of the L3Harris Infrastructure Managed Services plans.

VIDA Secure Sentry

As an option to the Service MANAGED tier, VIDA Secure Sentry provides policy and third-party vendor-supplied security patches to further enhance the security of the VIDA system. As cybersecurity attacks such as viruses, malware, ransomware and denial of service increase annually and impact all levels of government and businesses, maintaining the customer's VIDA System's security posture is essential to the availability of the critical communications system.

VIDA Secure Sentry releases occur quarterly and are based on the applicable, publicly available U.S. Government's National Institute of Standards and Technology's (NIST) guidelines for Assessments, Framework, Controls, Policy, and Procedures. STIGs are a collection of recommended settings and controls. L3Harris applies the STIG guidance and tests updates on the VIDA system to ensure compatibility with its applications prior to making the VIDA Secure Sentry release. Governing bodies for Public Safety, Utilities, and the Federal Government have all adopted the NIST framework to maintain a high level of security for their communication systems.

VIDA Secure Sentry installation by L3Harris security technicians is also optionally available in the Service PARTNER tier and is standard in the Service MANAGED tier.



Service MANAGED

The complexity of critical communications systems continues to increase beyond providing voice and data capabilities. The need for continuous system monitoring to defend against cybersecurity threats, configuring interoperability with neighboring agencies, and the integration with LTE technologies require expert skills to maintain the system's optimal performance. The Service MANAGED tier is for organizations that want to transfer the day-to-day operations and maintenance of their communications technology to our experienced team to ensure peak performance. The MANAGED level of support includes all the services discussed above as well as the offerings below.

Obsolescence Protection

In addition to the Core hardware covered by the Planned Network Upgrades option, the L3Harris Service MANAGED program provides additional system hardware to keep customers' system on the latest third-party technology available from commercial-off-the-shelf providers and L3Harris. Additional hardware covered by the Obsolescence Protection package includes Symphony™ and third-party console computers, Interoperability Gateway devices, EDACS® Migration Gateway server, and L3Harris-supplied Storage Array Networks.

Rapid Response Service Level Agreement (SLA)

L3Harris will provide enhanced on-site response 24 hours per day,7 days per week, 365 days per year when system issues are detected. Specific terms can be customized to fit user requirements. This can include 30-minute problem action initiation (phone or remote) based on the SLA agreement. This level of rapid response will maximize the system's availability and maintain the level of communications that users demand.

This continuous service covers the cost to have local technicians available to respond to Level 1 and Level 2 issues within 30 minutes.

This service includes

- Notification that a problem resolution action has been initiated (telephone or remote diagnostics) within 30 minutes
- A call number available 24 hours per day,7 days per week, 365 days per year and a timed escalation plan
- Coordination and dispatch of on-site technicians, if necessary
- Equipping local technicians with all-weather vehicles, storm gear, storm training, and calibrated test equipment
- Tracking every incident and updating the customer of actions needed
- Technician coverage 365 days per year, arranging for additional coverage by local technicians when the primary technician is unavailable



INFRASTRUCTURE MANAGED SERVICES

Network Operations Center (NOC) Monitoring

Issued: 09/29/22

NOC Monitoring is real-time, 24 hours per day,7 days per week, 365 days per year, careful observation of the radio system by experienced L3Harris personnel. The NOC ensures quick identification of existing or potential network issues and action to correct the matter, resulting in reduced system downtime and minimal impact to system users. As part of this service, L3Harris will

- Monitor the system at all times using secure connections into the network
- Provide immediate recognition of noteworthy events
- Initiate a service ticket upon detection of a system alarm condition
- Notify the appropriate personnel
- Support L3Harris engineering staff, L3Harris field technicians, vendors, and authorized customer representatives
- Escalate circumstances to L3Harris management when required
- Document alarm activity, date and time of alarm, actions taken, and results of those actions using Advanced Management Maintenance System incident logging which provides
 - Accurately documented data pertaining to the current issue
 - Comparison of current incident against past occurrences to assist with troubleshooting
 - Real-time email notifications to appropriate personnel customized to specific equipment
 - Real-time web access to view work order status
- Provide a monthly summary via email documenting response activity

Enhanced NOC Services

L3Harris will partner with each customer to determine additional NOC Services desired to maintain system security and integrity. Examples of enhanced NOC services available from L3Harris are as follows:

- Report facility and environmental alarms via Network Sentry and RNM
- Monitor transport backbone alarms integrated in RNM
- Monitor backhaul: Microwave/Fiber/MPLS Routers
- Verify security clearances
- Maintain listing of cleared vendor personnel
- Ensure that personnel without proper clearances are not allowed on site without an escort
- Document site access
- Monitor shelter security alarm
- Check door and gate alarms
- Monitor motion detectors
- Check video cameras and card key access



INFRASTRUCTURE MANAGED SERVICES

Enhanced Annual Preventive System Maintenance

In addition to the Annual Preventive Maintenance described in the Service ASSIST section, the L3Harris Service MANAGED program provides for additional maintenance tasks to ensure that the system operates to meet the customer's critical communications requirements.

L3Harris partners with each customer to tailor the maintenance tasks best suited for their system. Examples of the services which can be provided are below.

- Validate System Redundancy by switching cores while in operation
- Perform Simulcast Distributed Control Point failover testing
- Tune and align analog and paging system base stations
- Archive Activity Warehouse data to customer-provided off-line storage
- Archive Logging Recorder call records to customer-provided off-line storage
- Perform Symphony Console hardware inspection and disk clean-up

Cybersecurity Assessments

As part of the Service MANAGED program, L3Harris cybersecurity engineers will perform an annual evaluation of the customer's system to minimize risk and help maintain the integrity, confidentiality and availability of the network. The evaluation includes an assessment of system vulnerabilities, compliance with the latest industry security best-practices, and an analysis of system logs and alerts. A comprehensive evaluation report that can be used to guide system security enhancements will be delivered, providing customers peace of mind regarding the system's cybersecurity posture.

System Administration

L3Harris will configure the VIDA System database for RF Sites, Consoles, and Gateways as well as administer the Talkgroup and Unit IDs at the time of initial system deployment. We will modify database entries at the customer's direction as well as add Units or other resources as the system expands. L3Harris will also perform statewide ID coordination with other P25 communications systems that have interoperability with the customer's system and manage any required documentation of the ID plan.

Infrastructure Managed Services Ordering Information

Call the L3Harris Technical Assistance Center to begin the quoting process for one of the Infrastructure Managed Service level plans.

1-800-528-7711 in the U.S. and Canada

1-434-385-2400 Worldwide.

EXPORT CONTROL NOTE: Our products may require a validated Export License issued by the Department of Commerce prior to exporting from the United States.



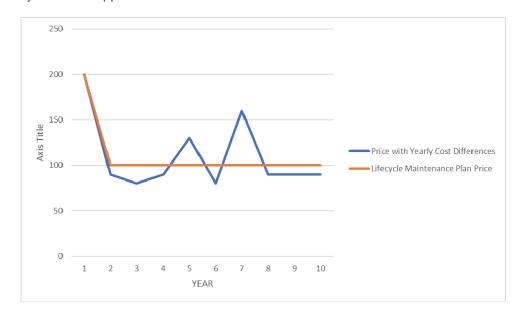
INFRASTRUCTURE LIFECYCLE MAINTENANCE PLAN

L3Harris offers a 10-year comprehensive, long-term infrastructure lifecycle maintenance and upgrade plan to keep critical communications systems free from security threats and operating at peak efficiency. Experienced service professionals monitor, test, troubleshoot, repair, and maintain equipment to maximize the performance and reliability of the system. Software updates, security patches, and planned network upgrades protect against obsolescence by extending the useful life of the communications infrastructure and maximizing the value of the customer's investment.

Simplified Planning for Funding System Maintenance

Issued: 09/29/22

With the 10-year Infrastructure Lifecycle Maintenance Plan, the annual cost of the plan remains constant after the initial investment, making budgeting easier by eliminating annual increases and decreases in funding. For example, instead of having to budget more in years when hardware upgrades occur, the proposed price simply remains the same. This plan simplifies the long-term budgeting process while keeping the L3Harris system current and ready for future applications.



The service plan provides the assistance below over the life of the contract.

- Premium Technical Support (PTS)
- Standard Repair Services
- Annual Preventive Maintenance
- On-Demand Services
- Security Update Management Services (SUMS+)
- Software Managed Services (SMS)
- Network Operations Center (NOC) Monitoring Services
- Rapid Response Service Level Agreement (SLA)
- Obsolescence Protection and Planned Network Upgrades
- Cybersecurity Assessments
- VIDA Secure Sentry
- Annual ISE Health Check and Report
- Customer Training



INFRASTRUCTURE LIFECYCLE MAINTENANCE PLAN

Premium Technical Support

- Priority access to Level 3 and 4 technical support teams for maintenance and service restoration 24 hours per day,7 days per week, 365 days per year.
- Up-to-date third-party hardware maintenance and software license agreements for compatibility with L3Harris System Release software.

Standard Repair Services

• Factory Repair and Return Depot services provide repairs for all L3Harris-branded system components such as infrastructure, dispatch, and site equipment.

Annual Preventive System Maintenance

- Preventive maintenance includes scheduled tests, checks, and alignment of the customer's equipment
 to ensure that the equipment meets specifications. Calibrated test equipment is used for a consistent
 baseline for tasks such as tuning and aligning System RF base stations to optimize performance and
 meet FCC requirements.
- Technicians also perform system failover testing, archiving of critical activity and voice call data, and ensure server resources are operating free of errors.

On-Demand Services

L3Harris and our customers collaborate to determine the appropriate level of service for each system's
specific requirements. However, a situation may arise where a needed service is not part of the original
scope of work. L3Harris' experienced personnel will quickly assess the need and provide customers
with a quote for services.

Security Update Management Service+ (SUMS+) Program

- SUMS+ provides periodic delivery of patches for multiple operating systems and other third-party applications used in the L3Harris network to keep each system secure from cybersecurity threats.
- SUMS+ releases are fully tested with L3Harris applications for compatibility.
- Trained personnel provide on-site installation of the SUMS+ updates.

Software Managed Services (SMS)

- The SMS program provides new releases of L3Harris system software tailored to each customer's system.
- These releases contain improvements and enhancements for current generation system software as well as occasional new product capability and the ability to enable licensed features.
- Trained personnel provide on-site installation of the SMS updates.

Network Operations Center (NOC) Monitoring Services

- L3Harris provides NOC monitoring for the radio system in real-time, 24 hours per day,7 days per week, 365 days per year by experienced L3Harris personnel. The NOC ensures quick identification of network issues and action to correct the matter, resulting in reduced system downtime and minimal impact to system users.
- NOC personnel initiate a service ticket upon detection of a system alarm condition and notify the
 appropriate personnel, including L3Harris field technicians, subcontractors, and authorized customer
 representatives.
- Customized monitoring can include items such as facility and environmental alarms, transport backbone alarms, security clearance verification, motion detectors and shelter security alarms.



INFRASTRUCTURE LIFECYCLE MAINTENANCE PLAN

Rapid Response Service Level Agreement (SLA)

Issued: 09/29/22

- L3Harris provides response 24 hours per day,7 days per week, 365 days per year when system issues are detected. Specific terms can be customized to fit user requirements.
- This can include 30-minute problem action initiation (phone or remote) based on the SLA agreement. This level of rapid response will maximize the system's availability and maintain the level of communications that users demand.

Obsolescence Protection and Planned Network Upgrades

- Obsolescence protection provides new system hardware to maintain compatibility with L3Harris System Release software under the Software Managed Services program. The program includes Core and RF sites as well as console and gateway hardware as applicable.
- The program provides a service that extends the useful life of the customer's communications infrastructure to maximize the value of that investment. The package is tailored to their system to create an economical way to refresh the hardware to stay current with each System Release.
- This approach maximizes support levels going forward and minimizes the number of network hardware updates during the system lifecycle. Obsolescence Protection allows customers to stay current and be compatible with additional applications such as Location Services, Incident Command Services, and converged LMR/LTE communications.

Cybersecurity Assessments

- L3Harris cybersecurity engineers perform an annual on-site evaluation of the customer's system to minimize risk and help maintain the integrity, confidentiality, and availability of the network.
- A comprehensive evaluation report that can be used to guide system security enhancements will be delivered, providing customers peace of mind regarding the system's cybersecurity posture.

VIDA® Secure Sentry

VIDA Secure Sentry provides policy and third-party vendor-supplied security patches to further enhance
the security of the VIDA system. As cybersecurity attacks such as viruses, malware, ransomware and
denial of service increase annually and impact all levels of government and businesses, maintaining the
customer's VIDA System's security posture is essential to the availability of the critical communications
system.

Annual ISE Health Check and Report

- L3Harris works with the customer to schedule an annual system health check performed by a skilled Implementation System Engineer (ISE) who will evaluate the system and provide a customized System Health Check Report.
- The ISE will make use of the NOC, Cybersecurity Scan, and Annual Preventive Maintenance information and run additional system tests to provide the report with detailed recommendations for changes, improvements, or upgrades to be considered.



INFRASTRUCTURE LIFECYCLE MAINTENANCE PLAN

Customer Training

- New System Release software, applications, and features are regularly available on L3Harris systems.
 Training helps customers stay abreast of how these enhancements can be used to improve their communications system.
- As part of the long-term system maintenance plan, L3Harris will schedule regular training sessions to
 cover important new topics as well as train new customer personnel. This training is a combination of
 self-guided on-line training, virtual classroom training, and optional on-site training.

Infrastructure Lifecycle Maintenance Plan Ordering Information

Call the L3Harris Technical Assistance Center to begin the quoting process for a customized Infrastructure Lifecycle Maintenance Plan.

1-800-528-7711 in the U.S. and Canada 1-434-385-2400 Worldwide.

EXPORT CONTROL NOTE: Our products may require a validated Export License issued by the Department of Commerce prior to exporting from the United States.



ADDITIONAL SERVICES

Issued: 09/29/22

On-Demand Services for Failure Restoration

L3Harris and our customers collaborate to determine the appropriate level of service for each system's specific requirements. However, a situation may arise where a needed service is not part of the original scope of work. Known as On-Demand Services, L3Harris' experienced personnel will quickly assess the need and provide customers with a quote for additional services.

Several examples of On-Demand Services are below.

- Installation or removal of mobile radio equipment after the initial installation
- Repair of equipment damaged by vandalism
- Repair of equipment damaged through abuse or physical neglect
- Replacement or repair of equipment damaged due to extreme conditions or events outside of L3Harris' reasonable control
- On-site efforts outside the scope of services purchased

Field Feature Encryption Upgrade Service

Feature encryption allows a radio user to selectively upgrade radios or build in L3Harris value-added features in the field. As the customer's requirements grow, the radio's features can be expanded. Feature encryption is an outstanding tool to custom fit a radio to the operational and budgetary requirements. This is possible because it provides a means of easy field upgrades that allow the radios to keep pace with the user's growing requirements.

Feature encryption is available for most current and legacy terminal products.

For a listing of current options and pricing, please log in to https://premier.pspc.harris.com/infocenter/ and select the "Feature Encryption" link from the top right side of the screen to view the L3Harris Feature Encryption Price List web page or call:

1-800-528-7711 in the U.S. and Canada

1-434-385-2400 Worldwide

Fax: 1-434-455-6690

The feature encryption process is as follows:

- 1. Call the Technical Assistance Center at 1-800-528-7711 (U.S. and Canada), 1-434-385-2400 Worldwide, or fax a request to 1-434-455-6690.
- 2. Provide the Customer Service Representative with the following information:
 - Model Number or Package Combination Number
 - Physical Serial Number of the radio
 - Electronic Serial Number of the radio
 - Any Existing Feature Encryption as it may apply
 - Purchase Order or credit card number for Feature Encryption upgrade
- 3. Customer Service Representative provides new feature encryption data for field upgrade.
- 4. Customer loads code into radio and programs new radio personality.
- 5. Customer is billed for the options purchased.



This page intentionally blank



Issued: 09/29/22

Company Proprietary and Confidential All prices and products are subject to change without notice

TECHNICAL TRAINING

Technical training courses are conducted regularly via virtual classroom training, which is live instructor-led training over the Internet, and at the Technical Training Center in Lynchburg, Virginia. You can register for courses online at our website at http://pspc.harris.com/Service/TechnicalTraining.asp or contact the Training Registrar at 1-434-455-9469. Training courses can also be conducted at a customer's location. Contact the Training Manager at 1-434-455-9454 to schedule on-site training, which typically requires two-to-three months' lead time.

The List Prices provided are the tuition per student for regularly scheduled open-enrollment training via virtual classroom or training attended at the Technical Training Center.

Technical Training focuses on three job categories: administration, maintenance, and operation.

- Administrative training provides management personnel with the knowledge and skills to plan and manage the radio system.
- Maintenance training prepares a technician to perform preventive and corrective maintenance on radio system equipment.
- Operational training is designed for field equipment users and dispatchers to facilitate the transition to a radio system.

OPERATIONAL TRAINING

Operational training provides dispatch personnel and field equipment users with the knowledge and skills to operate their dispatch consoles and radios, respectively. It also includes a course on radio programming.

Dispatch personnel are at the core of effective and efficient implementation of the radio system. While the time required for training is minimal, the payback is immense. A solid understanding of both console <u>and</u> system operation is required to effectively train dispatch personnel on the operation of a dispatch console. Therefore, our instructor conducts dispatch console operational training directly for dispatchers and their supervisors. A train-the-trainer format is not recommended.

The importance of field equipment users understanding basic system operation and the operation of their portable and/or mobile radios must not be underestimated. We offer two (2) options for providing user equipment operator training: train-the-user and train-the-trainer.

Creating a radio personality through programming and configuring a radio that meets operational requirements and is user friendly helps ensure effective communications.

The table on the following page provides a list of standard training courses. The table includes the course number and the location where the training can be conducted as indicated by the course length.



OPERATIONAL TRAINING (Cont'd)

	Course No.	L3Harris Facility	On-Site
Operational Training			
Console Equipment Operator Training	YTSP5P-B	-	4 hours
User Equipment Operator Training	YTSP7R-B	-	2-8 hours
XL Radio Programming & Operation	MAYT-ASN6X	2 days	-
XL Radio Programming & Operation	MAYT-BSN6X	-	2 days

E/C	Model No.	List Price \$	Description
BC	YTSP5P-B	CALL	CONSOLE EQUIPMENT OPERATOR TRAINING This course provides dispatchers and supervisors with the knowledge and skills to operate the Symphony™ Dispatch Console. The customer's operational consoles are utilized during this training. The training includes a discussion on the differences between conventional and trunked radio systems, if applicable, an overview of the customer's system, and basic system operation. The training is held in small groups with no more than two people on an operating console. This maximizes the effectiveness of the hands-on portion of the training. Each training session is four hours in length.
BC	YTSP7R-B	CALL	USER EQUIPMENT OPERATOR TRAINING This course is typically conducted in a train-the-trainer format. Customer instructors learn how to operate the mobile and portable radio equipment and how to train other personnel. The training includes an introduction to trunked systems, a discussion of the differences between conventional and trunked radio systems, and an overview of the customer's system. Support materials are provided for the instructors to assist in the user training. Training varies in length depending on the complexity of the customer's radio system. Operator training can also be provided for all customer personnel by an L3Harris instructor if desired.
N	MAYT-ASN6X	1,000.00	XL RADIO PROGRAMMING & OPERATION This course provides in-depth instruction on programming and operating XL radios for system administrators, technicians, and anyone else who needs the knowledge and skills to create a radio personality to meet operational needs. Although the course focuses on XL radios when attended at the L3Harris Technical Training Center, it is beneficial to anyone who needs to learn radio programming using the Radio Personality Manager 2 (RPM2) application. In this course, participants learn the process of creating a master radio
			personality using RPM2. This includes creating frequency and group sets to build "systems/zones," and selecting radio options (i.e., power-up options, display settings, alert tones, timer settings, emergency features, supervisory features, etc.). The operational impact of selecting different options is explored and the modification of existing radio personalities is also addressed. The training also includes manually generating and loading encryption keys using the Key Manager application.



TECHNICAL TRAINING

OPERATIONAL TRAINING (Cont'd)

E/C	Model No.	List Price \$	Description
ВС	MAYT-BSN6X	CALL	XL RADIO PROGRAMMING & OPERATION This on-site course provides in-depth instruction on programming and operating XL radios for system administrators, technicians, and anyone else who needs the knowledge and skills to create a radio personality to meet operational needs. This course is beneficial to anyone who needs to learn radio programming using the Radio Personality Manager 2 (RPM2) application.
			In this course, participants learn the process of creating a master radio personality using RPM2. This includes creating frequency and group sets to build "systems/zones," and selecting radio options (i.e., power-up options, display settings, alert tones, timer settings, emergency features, supervisory features, etc.). The operational impact of selecting different options is explored and the modification of existing radio personalities is also addressed. The training also includes manually generating and loading encryption keys using the Key Manager application.



P25 SYSTEM ADMINISTRATIVE TRAINING

P25 system administrators and managers have the overall responsibility for defining and maintaining the radio system's configurable parameters. This role has emerged as radio systems have become larger and more complex. The responsibilities include the following:

- defining the fleet map
- maintaining unit and group databases
- defining wide-area roaming capabilities
- planning radio feature usage and personalities
- configuring dispatch consoles
- enabling and disabling subscriber units
- generating reports
- monitoring system performance

The following table provides a list of standard training courses. The table includes the course number and the location where the training can be conducted as indicated by the course length.

	Course No.	Virtual Classroom	L3Harris Facility	On-Site
P25 System Administrative Training				
P25 System Overview	YTSN4F-A	5 four-hour	-	-
		sessions		
P25 Fleet Mapping Workshop	MAYT-BSN6A	-	-	4 days
Console Configuration	YTSN3H-B	-	-	2 days
Unified Administration System	YTSN4G-A	3 four-hour	-	-
		sessions		
Unified Administration System	MAYT-BSN6B	-	-	2 days
Regional Network Manager	YTSN4H-A	2 four-hour	-	-
		sessions		
Regional Network Manager	YTSN3V-B	-	-	2 days
P25 System Workshop	YTSN9N-A	-	5 days	-
Over-the-Air Rekeying (OTAR)	MAYT-BSN6C	-	-	1 day
ISSI Configuration & Administration	YTSN9L-B	-	-	1 day

	Over-the-Air Rekeying (OTAR)			MATI-BSN6C	-	-	1 day
	ISSI Configuration & Administration			YTSN9L-B	-	1	1 day
	E/C	Model No.	List Price \$	Description			
N		YTSN4F-A	1,625.00	P25 SYSTEM OVER individuals respon and consists of five understanding of t operational proces RF communication processing, wide-a	sible for system i e (5) four-hour se erminology, equi sses associated w i basics, VIDA ne	mplementation a essions. It provide pment, compone vith the P25 syste twork and site eq	and management, es an nts, and em. Topics include uipment, call

L3HARRIS® FAST. FORWARD.

more. This course is a prerequisite for the Unified Administration System (YTSN4G) and Regional Network Manager (YTSN4H) virtual classroom courses and is the first training activity that should be

completed by a P25 system administrator or manager.

TECHNICAL TRAINING

P25 SYSTEM ADMINISTRATIVE TRAINING (Cont'd)

E/C	Model No.	List Price \$	Description
BC	MAYT-BSN6A	CALL	P25 FLEET MAPPING WORKSHOP This on-site workshop assists new customers in defining the system's fleet map and planning radio personalities. The advantages of different group structures and associated property, priority and coverage options are explored, and fleet mapping experience gained from other customers is shared. System configuration, interoperability scenarios, and radio programming options (i.e., wide-area roaming, scanning, and emergency calls) are also examined.
BC	YTSN3H-B	CALL	CONSOLE CONFIGURATION This on-site course provides system administrators and managers and dispatch supervisors with the knowledge and skills to configure the Symphony Dispatch Console to meet operational needs. The training includes a detailed operational overview that introduces participants to the various features and capabilities of the console. Participants will work within the Configuration Utility to explore the various settings and how these settings impact the operation of the console. With an understanding of the Configuration Utility settings, participants will have the requisite knowledge to define the parameters that best suit their operational needs.
N	YTSN4G-A	975.00	UNIFIED ADMINISTRATION SYSTEM This virtual classroom course provides system administrators and managers with the knowledge to create and maintain system databases using the Unified Administration System (UAS). Course topics include logging into the UAS, establishing user accounts, navigating through the user interface, creating and changing parameter values, and adding/deleting radio users and talk groups. The P25 System Overview (YTSN4F-A) virtual classroom course is a required prerequisite. Prior completion of the following asynchronous training courses is highly recommended: P25 Fleet Mapping Overview, Unified Administration System (UAS) Overview, and Active Directory.
BC	MAYT-BSN6B	CALL	UNIFIED ADMINISTRATION SYSTEM The purpose of this on-site course is to provide system administrators and managers with the capability to create and maintain system databases using the Unified Administration System (UAS). This hands-on course requires an indepth understanding of the job functions within the customer's organization as well as an operational understanding of the radio system. Course topics include logging into the UAS, establishing user accounts, navigating through the user interface, creating and changing parameter values, and adding/deleting radio users and talkgroups.



P25 SYSTEM ADMINISTRATIVE TRAINING (Cont'd)

E/C	Model No.	List Price \$	Description
N	YTSN4H-A	650.00	REGIONAL NETWORK MANAGER This virtual classroom course provides system administrators and managers with the knowledge to monitor and manage the P25 system using the Regional Network Manager (RNM). Course topics include system access, monitoring the status of system equipment, identification and acknowledgement of system faults, historical views of system performance, and exploring real-time viewers. The P25 System Overview (YTSN4F-A) virtual classroom course is a required prerequisite.
BC	YTSN3V-B	CALL	REGIONAL NETWORK MANAGER This on-site course provides system administrators and managers with the ability to monitor and manage the system using the Regional Network Manager (RNM). Course topics include system access, monitoring the status of system equipment, identification and acknowledgement of system faults, historical views of system performance, exploring real-time viewers, and running activity and status reports on system performance. The P25 System Overview (YTSN4F-A) virtual classroom course is a required prerequisite.
N	YTSN9N-A	3,500.00	P25 SYSTEM WORKSHOP This hands-on workshop allows participants to implement the knowledge acquired during prerequisite virtual classroom and asynchronous training. The workshop begins with students completing structured hands-on exercises on the Unified Administration System (UAS), Regional Network Manager (RNM), and radio programming. Participants are then divided into teams to plan, implement, and operate the Training Center's P25 radio system based on the communication requirements of an imaginary town. Activities include defining a fleet map, planning radio personalities, establishing UAS databases, configuring dispatch consoles, programming radios, and operating the system. Since this workshop is primarily hands-on and builds upon previously acquired knowledge, it is important for students to meet the prerequisites for optimal learning and to gain the most benefit from this course. The P25 System Overview (YTSN4F-A), Unified Administration System (YTSN4G-A) and Regional Network Manager (YTSN4H-A) virtual classroom courses are required prerequisites.



Issued: 09/29/22

P25 SYSTEM ADMINISTRATIVE TRAINING (Cont'd)

E/C	Model No.	List Price \$	Description
BC	MAYT-BSN6C	CALL	OVER-THE-AIR REKEYING This on-site course provides system administrators and managers with the knowledge and skills to manage encryption keys using the Network Key Management Facility (KMF) product in a P25 network. This includes defining Crypto Officer Administration classes and user privileges; managing Crypto Officer user accounts; configuring crypto nets; and rekeying talkgroups, users and system keys using the Unified Administration System (UAS). The P25 System Overview (YTSN4F-A) and Unified Administration System (YTSN4G-A) virtual classroom courses are recommended prerequisites.
BC	YTSN9L-B	CALL	ISSI CONFIGURATION & ADMINISTRATION This on-site course provides system administrators and managers with the knowledge and skills to configure and implement the Inter-RF SubSystem Interface (ISSI) using the Unified Administration System (UAS). Course topics include configuring the UAS for local and foreign ISSI gateways, creating an ISSI Region, establishing System Assigned ID (SAID) ranges for foreign talkgroups and users, determining shared users and talkgroups available to foreign systems, and creating foreign user permission templates. The P25 System Overview (YTSN4F-A) and Unified Administration System (YTSN4G-A) virtual classroom courses are recommended prerequisites.



Issued: 09/29/22 All prices and products are subject to change without notice

TECHNICAL TRAINING

P25 SYSTEM MAINTENANCE TRAINING

A P25 system maintenance technician must be familiar with all aspects of system operation and maintenance. System maintenance training provides technicians with the knowledge and skills needed to conduct preventive maintenance, troubleshoot problems, and take corrective action.

The following table provides a list of standard training courses. The table includes the course number, and the location where the training can be conducted as indicated by the course length.

	Course No.	Virtual	L3Harris	On-
		Classroom	Facility	Site
P25 System Maintenance Training				
P25 System Overview	YTSN4F-A	5 four-hour	-	-
		sessions		
Introduction to Networking	YTSN2X-A	8 four-hour	-	-
		sessions		
Introduction to Networking	YTSN2X-B	-	-	5 days
Regional Network Manager	YTSN4H-A	2 four-hour	-	-
		sessions		
Regional Network Manager	YTSN3V-B	1	-	2 days
Network Operation & Maintenance	YTSN3W-A	5 four-hour	-	-
		sessions		
Network Operation & Maintenance	YTSN3W-B	-	-	4 days
MASTR® V Station Maintenance	MAYT-ASN8G	3 four-hour	-	-
		sessions		
MASTR® V Station Maintenance	MAYT-BSN8G	-	-	2 days
MASTR° III Station Maintenance	YTSP3T-B	1	-	3 days
P25 Simulcast System Maintenance	MAYT-ASN8H	4 four-hour	-	-
		sessions		
P25 Simulcast System Maintenance	MAYT-BSN8H	-	-	3 days
P25 Programming & Maintenance	YTST1A-A	-	5 days	-
Workshop				
P25 Master Technician	YTSN9T-A	-	4½ days	-

E/C	Model No.	List Price \$	Description
N	YTSN4F-A	1,625.00	P25 SYSTEM OVERVIEW This virtual classroom course is for individuals responsible for system implementation and management, and consists of five (5) four-hour sessions. It provides an understanding of terminology, equipment, components, and operational processes associated with the P25 system. Topics include RF communication basics, VIDA network and site equipment, call processing, wide-area coverage solutions, interoperability, and much more. This course is a prerequisite for additional maintenance training.



TECHNICAL TRAINING

P25 SYSTEM MAINTENANCE TRAINING

E/C	Model No.	List Price \$	Description
N	YTSN2X-A	2,600.00	INTRODUCTION TO NETWORKING This virtual classroom course is designed for system technicians and administrators, and anyone else who requires a solid understanding of the fundamental principles of installing and supporting networks. This course is based upon the CompTIA Network+ certification learning objectives. Topics include network media and devices; addressing and routing; network applications; network security; and network management, monitoring, and troubleshooting. In addition to building a solid knowledge foundation of networking principles, this course will help prepare an individual to achieve CompTIA Network+ certification. This certification ensures that the successful candidate has the important knowledge and skills necessary to manage, maintain, troubleshoot, install, operate and configure basic network infrastructure. This course is a highly recommended prerequisite for individuals who have never had any formal network training.
BC	YTSN2X-B	CALL	INTRODUCTION TO NETWORKING This on-site course is designed for system technicians and administrators, and anyone else who requires a solid understanding of the fundamental principles of installing and supporting networks. This course is based upon the CompTIA Network+ certification learning objectives. Topics include network media and devices; addressing and routing; network applications; network security; and network management, monitoring, and troubleshooting. In addition to building a solid knowledge foundation of networking principles, this course will help prepare an individual to achieve CompTIA Network+ certification. This certification ensures that the successful candidate has the important knowledge and skills necessary to manage, maintain, troubleshoot, install, operate and configure basic network infrastructure. This course is a highly recommended prerequisite for individuals who have never had any formal network training.
ВС	YTSN4H-A	650.00	REGIONAL NETWORK MANAGER This virtual classroom course provides system administrators and managers with the ability to monitor and manage the system using the Regional Network Manager (RNM). Course topics include system access, monitoring the status of system equipment, identification and acknowledgement of system faults, historical views of system performance, exploring real-time viewers, and running activity and status reports on system performance.
BC	YTSN3V-B	CALL	REGIONAL NETWORK MANAGER This on-site course provides system administrators and managers with the ability to monitor and manage the system using the Regional Network Manager (RNM). Course topics include system access, monitoring the status of system equipment, identification and acknowledgement of system faults, historical views of system performance, exploring real-time viewers, and running activity and status reports on system performance.



TECHNICAL TRAINING

P25 SYSTEM MAINTENANCE TRAINING (Cont'd)

E/C	Model No.	List Price \$	Description
N	YTSN3W-A	1,625.00	NETWORK OPERATION & MAINTENANCE This virtual classroom course introduces technicians to basic networking concepts and provides them with the ability to maintain the IP network and Network Switching Center. Topics covered include IP addressing and basic routing, database backup and storage, router and switch configuration management, high-availability Network Switching Server configuration and failover operation, and disaster recovery of network components.
BC	YTSN3W-B	CALL	NETWORK OPERATION & MAINTENANCE This on-site course introduces technicians to basic networking concepts and provides them with the ability to maintain the IP network and Network Switching Center. Topics covered include IP addressing and basic routing, database backup and storage, router and switch configuration management, high-availability Network Switching Server configuration and failover operation, and disaster recovery of network components.
N	MAYT-ASN8G	975.00	MASTR® V STATION MAINTENANCE This virtual classroom course covers the theory of operation and maintenance procedures for the MASTR V Station used in the P25 radio system. Topics covered include station architecture, module overview, software overview, network configuration, station configuration, troubleshooting and testing.
BC	MAYT-BSN8G	CALL	MASTR® V STATION MAINTENANCE This on-site course covers the theory of operation and maintenance procedures for the MASTR V Station used in the P25 radio system. Topics covered include station architecture, module overview, software overview, network configuration, station configuration, troubleshooting and testing.
BC	YTSP3T-B	CALL	MASTR® III STATION MAINTENANCE This on-site course covers the theory of operation and maintenance procedures for the MASTR III Station, including the P25 digital base station that is used in either a conventional or trunked configuration. Frequency bands covered include low band, VHF-HI, UHF, and 800 MHz. Hands-on laboratory exercises on testing and aligning RF modules and setting station levels allow for optimal learning.
N	MAYT-ASN8H	1,300.00	P25 SIMULCAST SYSTEM MAINTENANCE This virtual classroom course provides technicians with the knowledge and skills to operate, maintain, and troubleshoot a P25 simulcast system. Topics include simulcast system operation and concepts, such as capture and non-capture zones and delay spread, signal flow, GPS timing synchronization and alignment, bypass operation, and system troubleshooting and replacement of failed components.
BC	MAYT-BSN8H	CALL	P25 SIMULCAST SYSTEM MAINTENANCE This on-site course provides technicians with the knowledge and skills to operate, maintain, and troubleshoot a P25 simulcast system. Topics include simulcast system operation and concepts, such as capture and non-capture zones and delay spread, signal flow, GPS timing synchronization and alignment, bypass operation, and system troubleshooting and replacement of failed components.



P25 SYSTEM MAINTENANCE TRAINING (Cont'd)

E/C	Model No.	List Price \$	Description
N	YTST1A-A	3,500.00	P25 PROGRAMMING & MAINTENANCE This hands-on course provides technicians with an opportunity to put into practice the knowledge developed during prerequisite virtual classroom training on network and site equipment. Hands-on exercises include programming radios, using the Regional Network Manager, configuring equipment with VIDA Device Manager, backing up and restoring Cisco device configurations, deploying SUMS patches, backing up and restoring databases, and performing a VIDA network health check.
N	YTSN9T-A	3,500.00	P25 MASTER TECHNICIAN This hands-on course focuses on system troubleshooting techniques for experienced P25 system technicians. Procedures to monitor, analyze, and isolate problems are discussed and practiced using the Training Center's radio system. Actual faults are installed in the system to simulate typical on-the-job scenarios. At least six months of hands-on experience maintaining a P25 system, and completion of P25 System Overview (YTSN4F-A), Regional Network Manager (YTSN4H-A or YTSN3V-B), Network Operation & Maintenance (YTSN3W-A or YTSN3W-B), and either MASTR III Station Maintenance (YTSP3T-B) or MASTR V Station Maintenance (MAYT-ASN8G or MAYT-BSN8G), and P25 Programming & Maintenance (YTST1A-A) are mandatory prerequisites for this course.



TECHNICAL TRAINING

NETWORKFIRST® SYSTEM ADMINISTRATIVE TRAINING

The following table provides a list of standard training courses. The table includes the course number, and the location where the training can be conducted as indicated by the course length.

	Course No.	L3Harris Facility	On-Site
NetworkFirst Administrative Training			
NetworkFirst Operation & Administration	YTSN5A-B	-	3 days

E/C	Model No.	List Price \$	Description
ВС	YTSN5A-B	CALL	NETWORKFIRST OPERATION & ADMINISTRATION This on-site course provides system administrators and managers with the knowledge and skills to configure and use the Unified Administration System (UAS) to manage talkgroups for both planned and unplanned interoperability events. The training includes an overview of the features and capabilities of NetworkFirst and an introduction to NetworkFirst equipment, components, and operational processes such as how to re-program an Interoperability Gateway. Participants are also introduced to the Regional Network Manager (RNM), which is used to view network talkgroup activity, monitor Interoperability Gateway status, and generate performance summary reports.



Issued: 09/29/22

NETWORKFIRST® SYSTEM MAINTENANCE TRAINING

The following table provides a list of standard training courses. The table includes the course number, and the location where the training can be conducted as indicated by the course length.

	Course No.	L3Harris Facility	On-Site
NetworkFirst System Maintenance Training			
Regional Network Manager	YTSN4H-A	2 four-hour	-
		sessions	
Regional Network Manager	YTSN3V-B	-	2 days
Network Operation & Maintenance	YTSN3W-A	5 four-hour	-
		sessions	
Network Operation & Maintenance	YTSN3W-B	-	4 days

E/C	Model No.	List Price \$	Description
N	YTSN4H-A	650.00	REGIONAL NETWORK MANAGER This virtual classroom course provides system administrators and managers with the ability to monitor and manage the system using the Regional Network Manager (RNM). Course topics include system access, monitoring the status of system equipment, identification and acknowledgement of system faults, historical views of system performance, exploring real-time viewers, and running activity and status reports on system performance.
ВС	YTSN3V-B	CALL	REGIONAL NETWORK MANAGER This on-site course provides system administrators and managers with the ability to monitor and manage the system using the Regional Network Manager (RNM). Course topics include system access, monitoring the status of system equipment, identification and acknowledgement of system faults, historical views of system performance, exploring real-time viewers, and running activity and status reports on system performance.
N	YTSN3W-A	1,625.00	NETWORK OPERATION & MAINTENANCE This virtual classroom course introduces technicians to basic networking concepts and provides them with the ability to maintain the IP network and Network Switching Center. Topics covered include IP addressing and basic routing, database backup and storage, router and switch configuration management, high-availability Network Switching Server configuration and failover operation, and disaster recovery of network components.
ВС	YTSN3W-B	CALL	NETWORK OPERATION & MAINTENANCE This on-site course introduces technicians to basic networking concepts and provides them with the ability to maintain the IP network and Network Switching Center. Topics covered include IP addressing and basic routing, database backup and storage, router and switch configuration management, high-availability Network Switching Server configuration and failover operation, and disaster recovery of network components.



Issued: 09/29/22 All prices and products are subject to change without notice

TECHNICAL TRAINING

BeOn® SYSTEM ADMINISTRATIVE TRAINING

The following table provides a list of standard training courses. The table includes the course number, and the location where the training can be conducted as indicated by the course length.

	Course No.	L3Harris Facility	On-Site
BeOn System Administrative Training			
BeOn System Administration	YTSN2D-B	-	3 days

	E/C	Model No.	List Price \$	Description
[BC	YTSN2D-B	CALL	BeOn SYSTEM ADMINISTRATION This on-site course is designed for personnel who manage and administer the BeOn system using the Unified Administration System (UAS) and Regional Network Manager (RNM) applications, and is applicable to implementing the BeOn system as a standalone solution or integrating BeOn with a Land Mobile Radio (LMR) solution such as P25 or OpenSky®. Course topics include configuring the UAS for BeOn operation; assigning user accounts, permissions, and device/user parameters in the UAS to allow BeOn integration and operations; configuring encryption and provisioning BeOn devices with voice encryption keys; utilizing the BeOn Listing Utility to manage licenses; configuring the RNM to monitor BeOn services; accessing, navigating, and monitoring BeOn application services using the RNM; and operating BeOn subscriber devices.



Issued: 09/29/22

PORTABLE AND MOBILE RADIO MAINTENANCE TRAINING

Radio maintenance courses are available on XL and XG families of portable and mobile radios.

The following table provides a list of standard training courses. The table includes the course number, and the location where the training can be conducted as indicated by the course length.

	Course No.	L3Harris Facility	On-Site
Portable & Mobile Radio Maintenance Training			
OMAP Portable Radio Maintenance	MAYT-ASN8J	4½ days	-
OMAP Portable Radio Maintenance	MAYT-BSN8J	-	4⅓ days
OMAP Mobile Radio Maintenance	MAYT-ASN8K	4½ days	-
OMAP Mobile Radio Maintenance	MAYT-BSN8K	-	4⅓ days
XL Portable Radio Maintenance	YTSN4A-A	2 days	-
XL Portable Radio Maintenance	YTSN4A-B	-	2 days
XL Mobile Radio Maintenance	YTSN4V-A	2 days	-
XL Mobile Radio Maintenance	YTSN4V-B	-	2 days
Mobile Radio Installation	MAYT-BSN7U	-	2 days

E/C	Model No.	List Price \$	Description
N	MAYT-ASN8J	2,500.00	OMAP Portable Radio Maintenance This course provides in-depth discussion and hands-on exercises to maintain the XG family of portable radios, which utilize Open Multimedia Application Platform (OMAP) microprocessors. Students will participate in classroom presentations and discussions on radio programming for testing as well as radio personality modification to meet specific needs. Radio disassembly will be demonstrated and discussed, and replaceable parts and service tools will be identified. Hands-on exercises include radio programming, testing, and software maintenance.
ВС	MAYT-BSN8J	CALL	OMAP Portable Radio Maintenance This on-site course provides in-depth discussion and hands-on exercises to maintain the XG family of portable radios, which utilize Open Multimedia Application Platform (OMAP) microprocessors. Students will participate in classroom presentations and discussions on radio programming for testing as well as radio personality modification to meet specific needs. Radio disassembly will be demonstrated and discussed, and replaceable parts and service tools will be identified. Hands-on exercises include radio programming, testing, and software maintenance.



PORTABLE AND MOBILE RADIO MAINTENANCE TRAINING (Cont'd)

E/C	Model No.	List Price \$	Description
N	MAYT-ASN8K	2,500.00	OMAP MOBILE Radio Maintenance This course provides in-depth discussion and hands-on exercises to maintain the XG family of mobile radios, which utilize Open Multimedia Application Platform (OMAP) microprocessors. Installation of the mobile radios, including the CH-721 control unit, will be discussed. Students will participate in classroom presentations and discussions on radio programming for testing as well as radio personality modification to meet specific needs. Disassembly of the radios and the CH-721 control unit will be demonstrated and discussed, and replaceable parts and service tools will be identified. Hands-on exercises include radio wiring, testing, and software maintenance.
BC	MAYT-BSN8K	CALL	OMAP MOBILE Radio Maintenance This on-site course provides in-depth discussion and hands-on exercises to maintain XG family of mobile radios, which utilize Open Multimedia Application Platform (OMAP) microprocessors. Installation of the mobile radios, including the CH-721 control unit, will be discussed. Students will participate in classroom presentations and discussions on radio programming for testing as well as radio personality modification to meet specific needs. Disassembly of the radios and the CH-721 control unit will be demonstrated and discussed, and replaceable parts and service tools will be identified. Hands-on exercises include radio wiring, testing, and software maintenance.
N	YTSN4A-A	1,000.00	XL PORTABLE RADIO MAINTENANCE This course provides technicians with the knowledge and skills to program, test, and maintain XL portable radios in accordance with the maintenance manual. Upon completion of the training, technicians will be able to install a maintenance personality into the radio for use during standardized testing; setup and perform standard transmitter and receiver tests on the radio using a P25 capable service monitor; disassemble and reassemble the radio; install the LTE module into the radio; perform automatic test and alignment on the radio using the Aeroflex™ 3920B service monitor and Auto Test software; perform select alignments independent of the AutoTest software; and upgrade the software in the radio.
BC	YTSN4A-B	CALL	XL PORTABLE RADIO MAINTENANCE This course provides technicians with the knowledge and skills to program, test, and maintain XL portable radios in accordance with the maintenance manual. Upon completion of the training, technicians will be able to install a maintenance personality into the radio for use during standardized testing; setup and perform standard transmitter and receiver tests on the radio using a P25 capable service monitor; disassemble and reassemble the radio; install the LTE module into the radio; perform automatic test and alignment on the radio using the Aeroflex™ 3920B service monitor and Auto Test software; perform select alignments independent of the AutoTest software; and upgrade the software in the radio.



TECHNICAL TRAINING

Issued: 09/29/22

PORTABLE AND MOBILE RADIO MAINTENANCE TRAINING (Cont'd)

E/C	Model No.	List Price \$	Description
N	YTSN4V-A	1,000.00	XL MOBILE RADIO MAINTENANCE This course will provide technicians with the knowledge and skills to maintain XL mobile radios. During this course, technicians will learn how to program, operate, and maintain the XL mobile radio. Hands-on exercises include programming the radio for manual testing and conducting standard transmitter and receiver performance tests using a P25-capable test set. Radio alignment will be reviewed and conducted per the field serviceability plan of the radio using communication test equipment that supports L3Harris automatic testing and tuning. Technicians will also learn how to perform software maintenance and will be fully prepared to conduct any field maintenance on an XL mobile radio.
BC	YTSN4V-B	CALL	XL MOBILE RADIO MAINTENANCE This on-site course will provide technicians with the knowledge and skills to maintain XL mobile radios. During this course, technicians will learn how to program, operate, and maintain the XL mobile radio. Hands-on exercises include programming the radio for manual testing and conducting standard transmitter and receiver performance tests using a P25-capable test set. Radio alignment will be reviewed and conducted per the field serviceability plan of the radio using communication test equipment that supports L3Harris automatic testing and tuning. Technicians will also learn how to perform software maintenance and will be fully prepared to conduct any field maintenance on an XL mobile radio.
BC	MAYT-BSN7U	CALL	MOBILE RADIO INSTALLATION This on-site course is designed for personnel tasked with the installation of mobile radios in a typical land vehicle, which excludes trains, buses, fuel or munitions vehicles. Course topics include installation planning and preparation; safety considerations; pre-installation tasks; installation of the antenna, cables, radio, and control head; and post-installation inspection, testing, and troubleshooting. Additionally, installers will learn about basic radio operation, and programming software applications and personalities.



lential Issued: 09/29/22

TECHNICAL TRAINING

WEB-BASED TRAINING

The importance of properly trained end users cannot be understated. Therefore, we have developed a web-based training solution for our customers that provides operational training to radio users and dispatch personnel. Web-based training can build the end users' confidence by improving their knowledge of system operation and skills to operate their equipment, which will enhance performance and help reduce the number of trouble reports.

Often, radio users and dispatchers only receive training on their radios and dispatch consoles during initial implementation of a radio system. How much of this training is absorbed and retained? How many operational features are not being utilized correctly, if at all? Web-based training provides a mechanism to effectively deliver refresher training for radio users, dispatchers, supervisors, and system administrators on the operation of radio and dispatch console equipment used in the system. Additionally, it can be used to augment training for new personnel due to turnover and facilitate the transition to new radios due to rebanding.

The benefits of an asynchronous training approach are numerous and include the following:

- Training is accessible whenever it is needed (24 hours a day, seven days a week) from any location that has access to the Internet.
- Courses are self-paced, highly interactive, and developed utilizing animation and other multimedia tools to help keep students engaged, which increases retention.
- It is cost-effective, especially when student or instructor travel and living expenses associated with attending standard classroom instruction are considered.
- Training delivery is consistent and structured to ensure learning objectives are met.

E/C	Model No.	List Price \$	Description
BC	MAYT-BSN6G	CALL	WEB-BASED TRAINING L3Harris offers asynchronous training packages on P25 System Management, P25 System Maintenance, Radio Operation, Console Operation, Radio Programming, and BeOn operation. Each package includes unlimited access to the training modules for one year. Additional modules are added to the training packages as they are developed and are available at no additional cost if you have an active account. Contact the Training Manager at 1-434-455-9454 for more information.



ENGINEERING SERVICES

E/C	Model No.	List Price \$	Description
V	YVSN1S	1,210.00	SERVICE, RF INTEGRITY Daily rate for Engineering services to predict RF coverage from designated transmission site.
V	YVSN3C	605.00	SERVICE, COVERAGE MAP
V	YASP1C	1,590.00	SERVICE, L3H PROG DESIGN ENGR Daily rate for Program Design Engineering Services.
V	MAYA-NSN6L	2,400.00	SERVICE, L3H IMPL CHIEF ENGR Daily rate for Implementation Chief Engineering Services.
V	YBSP1M	1,590.00	SERVICE, L3H PROJECT MANAGEMENT Daily rate for Project Management to assist implementing customer projects.
V	MAYB-NSN6M	2,400.00	SERVICE, L3H SR PROJECT MANAGEMENT Daily rate for Senior Project Management to assist implementing customer projects.
V	YVSN3A	1,500.00	SERVICE, DATA SYSTEM ENGINEER Daily rate for Data System Engineer.
V	YVSN1X	7,850.00	SERVICE, DATA LAB VERIFICATION, 1 WEEK Weekly rate for access and support to verify applications on L3Harris' Radio systems.
V	YVSN1Y	605.00	SERVICE, DATA LAB SETUP Mandatory fee to prepare the Data Lab for verification testing.
V	YVSN1Z	1,200.00	SERVICE, DATA LAB RETURN VISIT, PER DAY Daily fee for return visits to Data Lab when additional verification testing is required.
V	YVSN3B	1,000.00	SERVICE, DATA SYSTEM ENGINEER T & L Necessary System Engineering travel and living expense to support site visits.
V	YSSN1T	1,440.00	SERVICE, SENIOR SYSTEM TECHNICIAN, DAILY RATE Daily rate for Senior Technicians to perform installation, testing, system alignment or evaluate special applications. Travel and living will be billed in addition to this fee.
V	YSSN1U	1,200.00	SERVICE, SYSTEM TECHNICIAN, DAILY RATE Daily rate for Technicians to perform installation, testing, system alignment or evaluate special applications. Travel and living will be billed in addition to this daily rate.
ВС	YCSP3G	TBD	SERVICE, FREQUENCY COORDINATION Service provided by vendors. Vendor fees to be reviewed with customer.



This page intentionally blank



E/C	Model No.	List Price \$	Description		
PORTABLES					
V	MM400XF	65.00	MANUAL, MAINT, XL PORTABLE For XL-400P		
V	MM200XL	65.00	MANUAL, MAINT, XL SERIES For XL-200P, XL-185P,		
			and XL-150P		
V	MM950XN	65.00	MANUAL, MAINT, XL PORTABLE For XL-95P and XL-45P		
V	MM100XP	65.00	MANUAL, MAINT, UNITY XG-100P		
V	MM110-XG75	65.00	MANUAL, MAINT, XG-75, VHF		
V	MM210-XG75	65.00	MANUAL, MAINT, XG-75, UHF		
V	MM780-XG75	65.00	MANUAL, MAINT, XG-75, 700/800 MHZ		
V	MM450-XG75	65.00	MANUAL, MAINT, XG-75PE, UHF-H		
V	MM785-XG75	65.00	MANUAL, MAINT, XG-75PE, 700/800 MHZ		
V	MAMM-780EV	65.00	MANUAL, MAINT, P7300, (700/800 MHZ)		
V	MAMM-450EV	65.00	MANUAL, MAINT, P7300, UHF-H (450-512 MHZ) ECP		
V	MM110EX	65.00	MANUAL, MAINT, P5500, VHF		
V	MM210EX	65.00	MANUAL, MAINT, P5500, UHF		
V	MM810EX	65.00	MANUAL, MAINT, P5500, 800 MHZ		
V	MM100DP	65.00	MANUAL, MAINT, XG-25P, VHF		
V	MM400DP	65.00	MANUAL, MAINT, XG-25P, UHF-L		
V	MM780DP	65.00	MANUAL, MAINT, XG-25P, 700/800 MHZ		
V	MM100XR	65.00	MANUAL, MAINT, XG-15P, VHF		
V	MM450XR	65.00	MANUAL, MAINT, XG-15P, UHF-H		
V	MM780XR	65.00	MANUAL, MAINT, XG-15P, 700/800 MHZ		
MOBILE	S				
V	MM185XT	65.00	MANUAL, MAINT, XL MOBILE For XL Series Mobiles		
V	MM400XT	25.00	MANUAL, INSTALL, XL MOBILE For XL Series Mobiles		
V	MM100XM	65.00	MANUAL, MAINT, UNITY XG-100M		
V	MM400XM	25.00	MANUAL, INSTALL, UNITY XG-100M MOBILE		
V	MAMM-780MW	65.00	MANUAL, MAINT, XG-75M/M7300, M5300 (700/800)		
V	MM450MW	65.00	MANUAL, MAINT, XG-75M/M7300, UHF		
V	MM150MW	65.00	MANUAL, MAINT, XG-75M/M7300, 136-174 MHZ, 110W		
V	MAMM-100MW	65.00	MANUAL, MAINT, XG-75M/M7300 136-174 MHZ, 50W		
V	MM400MW	25.00	MANUAL, INSTALL, XG-75M/M7300		
V	MAMM-785MW	65.00	MANUAL, MAINT, VRS7010 P25 VEHICULAR REPEATER		
V	MAMM-780MV	65.00	MANUAL, MAINT, M7200 MOBILE, 700/800 MHZ		
V	MAMM-785MV	65.00	MANUAL, MAINT, M7200 V-TAC, 700/800 MHZ		



E/C	Model No.	List Price \$	Description		
MOBILES (Cont'd)					
V	MM400MV	25.00	MANUAL, INSTALL, M7200 V-TAC MOBILE		
V	MAMM-900HK	65.00	MANUAL, MAINT, M5300, 900 MHZ		
V	MM400HK	25.00	MANUAL, INSTALL, M5300		
V	MM100DM	65.00	MANUAL, MAINT, XG-25M, VHF		
V	MM450DM	65.00	MANUAL, MAINT, XG-25M, UHF		
V	MM780DM	65.00	MANUAL, MAINT, XG-25M, 700/800 MHZ		
V	MM400DM	25.00	MANUAL, INSTALL, XG-25M		
DESKTO	P/CONTROL STATI	ONS			
V	MAMM-07KCS	35.00	MANUAL, MAINT, OPERATOR/INSTALLATION, CS7000		
STATION AND SITE EQUIPMENT					
V	MAMM-100SK	35.00	MANUAL, INST, SKYMASTR BASE STATION		
V	MAMM-700SK	65.00	MANUAL, MAINT, SKYMASTR BASE STATION, 700 MHZ		
V	MAMM-800SK	65.00	MANUAL, MAINT, SKYMASTR BASE STATION, 800 MHZ		
V	MAMM-900SK	65.00	MANUAL, MAINT, SKYMASTR BASE STATION, 900 MHZ		
V	MAMM-900SX	65.00	MANUAL, EDACS ^{IP} INTERFACE EQUIPMENT		
V	MAMM-980SX	65.00	MANUAL, EDACS ^{IP} RF EQUIPMENT		
V	MAMM-170SX	65.00	MANUAL, INSTALL, EDACS ^{IP} SITE		
V	MAMM-160SX	35.00	MANUAL, INST, EDACS IP, TRANSMIT SITE		
V	MAMM-400SA	65.00	MANUAL, MAINT, EDACS IP, SITE INTERFACE CABINET		
V	MAMM-810SX	65.00	MANUAL, MAINT, EDACS IP, MASTR III CABINET, VHF		
V	MAMM-840SX	65.00	MANUAL, MAINT, EDACS IP, MASTR III CABINET, UHF		
V	MAMM-880SX	65.00	MANUAL, MAINT, EDACS IP, MASTR III CABINET, 800 MHZ		
V	MAMM-010SR	35.00	MANUAL, INST, AUXILIARY RECEIVER, EDACS IP		
V	MAMM-100SR	65.00	MANUAL, MAINT, AUXILIARY RECEIVER, EDACS IP, VHF		
V	MAMM-400SR	65.00	MANUAL, MAINT, AUXILIARY RECEIVER, EDACS IP, UHF		
V	MAMM-800SR	65.00	MANUAL, MAINT, AUXILIARY RECEIVER, EDACS IP, 800 MHZ		



E/C	Model No.	List Price \$	Description
STATIO	N AND SITE EQU	IPMENT (CONT'D)	
V	MM120SX	35.00	MANUAL, INSTL, MASTR III ADC EDACS STATION
V	MM410SX	65.00	MANUAL, MAINT, MASTR III ADC EDACS STATION, VHF
V	MM440SX	65.00	MANUAL, MAINT, MASTR III ADC EDACS STATION, UHF
V	MM480SX	65.00	MANUAL, MAINT, MASTR III ADC EDACS STATION, 800 MHZ
V	MM110SX	35.00	MANUAL, INSTL, MASTR III ADC P25 CONVENTIONAL STATION
V	MM310SX	65.00	MANUAL, MAINT, MASTR III ADC P25 CONVENTIONAL STATION, VHF
V	MM340SX	65.00	MANUAL, MAINT, MASTR III ADC P25 CONVENTIONAL STATION, UHF
V	MM380SX	65.00	MANUAL, MAINT, MASTR III ADC P25 CONVENTIONAL STATION, 800 MHZ
V	MM100SX	35.00	MANUAL, INSTL, MASTR III ADC CONVENTIONAL STATION
V	MM210SX	65.00	MANUAL, MAINT, MASTR III ADC CONVENTIONAL STATION, VHF
V	MM240SX	65.00	MANUAL, MAINT, MASTR III ADC CONVENTIONAL STATION, UHF
V	MM280SX	65.00	MANUAL, MAINT, MASTR III ADC CONVENTIONAL STATION, 800 MHZ
V	MM150SR	35.00	MANUAL, INSTALL, MASTR III P25 AUXILIARY RECEIVER
V	MM710SR	65.00	MANUAL, MAINT, MASTR III P25 AUXILIARY RECEIVER, VHF
V	MM740SR	65.00	MANUAL, MAINT, MASTR III P25 AUXILIARY RECEIVER, UHF
V	MM780SR	65.00	MANUAL, MAINT, MASTR III P25 AUXILIARY RECEIVER, 800 MHZ
V	MM130SX	35.00	MANUAL, INSTL, EDACS MASTR E-NET ADC
V	MM510SX	65.00	MANUAL, MAINT, MASTR E-NET ADC EDACS, VHF
V	MM540SX	65.00	MANUAL, MAINT, MASTR E-NET ADC EDACS, UHF
V	MM580SX	65.00	MANUAL, MAINT, MASTR E-NET ADC EDACS, 800 MHZ
V	MM001SR	35.00	MANUAL, INSTL, MASTR III AUXILIARY RECEIVER
V	MM002SR	65.00	MANUAL, MAINT, MASTR III AUXILIARY RECEIVER, VHF
V	MM003SR	65.00	MANUAL, MAINT, MASTR III AUXILIARY RECEIVER, UHF
V	MM004SR	65.00	MANUAL, MAINT, MASTR III AUXILIARY RECEIVER, 800 MHZ



E/C	Model No.	List Price \$	Description
STATIO	N AND SITE EQUIP	MENT (CONT'D)	
V	MM001SA	65.00	MANUAL, INSTL/MAINT, SITE INTERFACE MODULE (SIM)
V	MM001SC	210.00	MANUAL, MAINT, EDACS GPS SIMULCAST
V	MAMM-002VP	65.00	MANUAL, MAINT, EDACS COMPACT VERTICAL VOTER, SITEPRO
V	MM001VP	65.00	MANUAL, MAINT, EDACS COMPACT VERTICAL VOTER
V	MM001VR	65.00	MANUAL, MAINT, ANALOG VOTER
V	MAMM-100SV	35.00	MANUAL, INSTALL MASTR V P25 TRUNKING BASE STATION
V	MAMM-110SV	65.00	MANUAL, MAINT, MASTR V P25 TRUNKING SITE
V	MAMM-120SV	210.00	MANUAL, MAINT, MASTR V P25 TRUNKED SIMULCAST
V	MM120SV-IP	210.00	MANUAL, INSTAL, MASTR V IP SIMULCAST
V	MM130SV-IP	35.00	MANUAL, INSTAL, MASTR V IP SMLCST, DCP
V	MM250SR-IP	35.00	MANUAL, INSTAL, MASTR V IP AUX RX
V	MM250SR	35.00	MANUAL, INSTAL, MASTR V AUX RX
V	MAMM-150SX	35.00	MANUAL, INST, P25 TRUNKING, TRANSMIT SITE
V	MAMM-300SA	65.00	MANUAL, MAINT, P25 TRUNKING, SITE INTERFACE CABINET
V	MAMM-710SX	65.00	MANUAL, MAINT, P25 TRUNKING, MASTR III CABINET, VHF
V	MAMM-740SX	65.00	MANUAL, MAINT, P25 TRUNKING, MASTR III CABINET, UHF
V	MAMM-780SX	65.00	MANUAL, MAINT, P25 TRUNKING, MASTR III CABINET, 800 MHZ
V	MAMM-100SC	210.00	MANUAL, MAINT, P25 SIMULCAST SYSTEM BINDERS, VHF
V	MAMM-400SC	210.00	MANUAL, MAINT, P25 SIMULCAST SYSTEM BINDERS, UHF
V	MAMM-800SC	210.00	MANUAL, MAINT, P25 SIMULCAST SYSTEM BINDERS, 800 MHZ
V	MM100SV-CV	35.00	MANUAL, INSTAL, MASTR V P25C IP REPEATER
V	MM120SV-CV	210.00	MANUAL, INSTAL, MASTR V P25C IP SIMULCAST
V	MM250SR-CV	35.00	MANUAL, INSTAL, MASTR V P25C IP AUX RX
V	MAMM-1CDXX	25.00	MANUAL, SITE GROUNDING LIGHTNING PROTECTION, CD
V	MAMM-100XX	65.00	MANUAL, SITE GROUNDING PROTECTION, BLACK & WHITE
V	MAMM-110XX	85.00	MANUAL, SITE GROUNDING PROTECTION, COLOR
V	MAMM-100SG	35.00	MANUAL, INSTALL, SITE PREP GUIDELINES



E/C	Model No.	List Price \$	Description
NETWO	RK SWITCHING AN	D MANAGEMENT	
V	MM100NS	25.00	MANUAL, PRODUCT, VIDA PREMIER SYS ON DVD
V	MM200NS	25.00	MANUAL, PRODUCT, VIDA SYSTEM ON CD
V	MM300NS	25.00	MANUAL, PRODUCT, VIDA SYS 10A.1 ON CD
V	MM400NS	25.00	MANUAL, PRODUCT, VIDA SYS 10A.2 ON CD
V	MM500NS	25.00	MANUAL, PRODUCT, VIDA SYS 10A.3 ON CD
V	MM600NS	25.00	MANUAL, PRODUCT, VIDA SYS 10A.4 ON CD
V	MM100NG	25.00	MANUAL, PROD, VIDA FOUNDATION SYS ON DVD
V	MM200NG	25.00	MANUAL, PROD, VIDA FOUNDATION W/NF ON DVD
V	MAMM-400VM	65.00	MANUAL, PRODUCT, VIDA CONSOLE EXCHANGE
V	MM100VS	35.00	MANUAL, INSTAL/CONFIG, VIDA SECURITY
V	MAMM-610NA	160.00	MANUAL, OPER/INST P25 TRUNKING SYSTEM/NETWORK
			BUNDLE
V	MAMM-200NM	35.00	MANUAL, INST/CONFIG, REGIONAL SITE MANAGER
			(RSM)
V	MAMM-100NM	35.00	MANUAL, OPER/INST, CENTRALIZED NETWORK
			MANAGER AND REGIONAL NETWORK MANAGER
V	MAMM-300NM	35.00	MANUAL, INST/CONF, OVER-THE-AIR REKEYING (OTAR)
V	MAMM-200NA	35.00	MANUAL, OPER/INST, UNIFIED ADMINISTRATION
			SYSTEM (UAS)
V	MAMM-100NS	35.00	MANUAL, INST/CONF, NETWORK SWITCHING SERVER
			(NSS)
V	MAMM-100NG	35.00	MANUAL, INST, OPENSKY INTEROPERABILITY
V	MAMM-300NG	65.00	MANUAL, MAINT, 4-SLOT, INTEROPERABILITY GATEWAY
V	MM100MS	35.00	MANUAL, PRODUCT, EDACS MIGRATION GATEWAY
V	MAMM-400NM	35.00	MANUAL, INST/CONFIG, REGIONAL VIDA MANAGER
V	MAMM-100ME	35.00	MANUAL, INSTL, IPMC
V	MAMM-200ME	65.00	MANUAL, MAINT, IPMC
V	MAMM-005NW	35.00	MANUAL, OPER/INSTL, CENTRALIZED TELEPHONE
			INTERCONNECT (CTI)



E/C	Model No.	List Price \$	Description			
DISPAT	DISPATCH SYSTEMS/CONSOLES					
S	MM100UD	25.00	MANUAL, OP/INSTA/CONFIG, SYMPHONY, CD			
V	MM200UD	25.00	MANUAL, OP/INSTA/CONFIG, MIP, W/SYMPHONY, CD			
V	MAMM-200UC	65.00	MANUAL, MAINT, C3 MAESTROIP			
V	MM200UC-CD	25.00	MANUAL, OPER/INSTA, C3 MAESTROIP, CD			
V	MAMM-100UC	65.00	MANUAL, OPER/INSTALL, VIP CONSOLE			
V	MM100UC-CD	25.00	MANUAL, PRODUCT, VIP DISPATCH, CD			
V	MM003CR	35.00	MANUAL, TECHNICAL REFERENCE, CADLINK II			
APPLICATIONS						
V	MM100BN	35.00	MANUAL, USER, BEON CLIENT			
V	MM200BN	25.00	MANUAL, PRODUCT, BEON UNITE ON CD			
V	MM300BN	35.00	MANUAL, PRODUCT, BEON SERVERS			



1

BROADBAND MANAGED SERVICES

Product Code: SB

Issued: 09/29/22

L3Harris Broadband Managed Services can provide State of Florida SLERS users with FirstNet® nationwide broadband access via the LTE network of a market-leading carrier with flexible prepaid data and data management for L3Harris LTE-ready radios. Broadband Services from L3Harris are designed to meet the unique needs of Public Safety and are ideal for departments with fleets of devices using FirstNet broadband services. For system administrators, L3Harris broadband services:

- Improve deployment and convenience with a single vendor for equipment and broadband support SIM cards are already installed or can be purchased directly from L3Harris, eliminating the hassle of dealing with another vendor for SIM cards and separate data contracts
- Reduce costs through affordable plans and simplified data management via a secure, cloud-based
 Management Portal providing powerful policy management tools

E/C	Model No.	List Price \$	Description
N	SB-SLRS1	10.00	BROADBAND, 1MO, FIRSTNET, SOF, SLERS ONLY Available for use on State of Florida SLERS project only
N	SB-SLRS2	13.00	BROADBND, 1GB DATA, FIRSNET, SOF, SLERS ONLY Available for use on State of Florida SLERS project only

Broadband Managed Services Components

Device Activation

An L3Harris Customer Support Representative activates the devices on the carrier's FirstNet broadband network, so there is no need for multiple vendors or phone calls to get started. XL-185Ps and XL-200Ps equipped with LTE will have the SIM cards already installed and ready for activation, eliminating the hassle of dealing with another vendor.

Active Line of Service – Subscription Points

Devices using broadband data will each require a monthly line of service Subscription Point. A Subscription Point also includes access to the Management Portal. The number of Subscription Points purchased is based on the number of active devices multiplied by the number of months for which the purchase is being made. Once purchased, Subscription Points are available until used.

Prepaid Pool of Shared Data

Data is purchased on a per Gigabyte (GB) basis, and volume of data purchased is based on anticipated needs. Once purchased, the data is available until used—there are no overage charges or underutilization and no expiration. The data is pooled across all active devices in the department or group.

Management Portal

A robust Management Portal is included with L3Harris Broadband Managed Services. With this intuitive cloud-based portal, the System Administrator's job of managing multiple devices becomes easier and more effective. The portal provides a host of features that improve department or agency productivity while reducing costs. Management portal features include:

- Management of pooled data usage across multiple customer-defined hierarchical levels (reflecting, for example, different regions, agencies, departments, sub-departments, business units, etc.)
 - Pool data over the entire account or subgroups
 - View account dashboard on visited websites and used applications
 - Create individual reports on web activity



BROADBAND MANAGED SERVICES

Product Code: SB

Broadband Managed Services Components (Cont'd)

Management Portal (Cont'd)

- Dynamic web filtering
 - Screen by website category and URL
 - Filter by whitelist/blacklist based on keyword
 - Block inappropriate sites
- Time-of-day policy
 - Allow or block usage during certain hours, days, or weeks
- Data usage monitoring
 - Use the account dashboard to create reports on data usage
 - Roll over unused data
 - Buy data when needed
 - No monthly plans that expire
- Data consumption controls
 - Set daily and monthly data limits per line
 - Control video and high-data applications
 - Block high-data sites
- Excessive data usage alerts
- Reporting and analytics
 - Complete oversight of all devices
 - View reports and analytics

Broadband Managed Services Benefits

L3Harris provides a single point of contact for flexible and competitive broadband services, making it easier to deploy and manage LTE-enabled XL radios.

- **Ready-to-go convenience**. By having the SIM cards pre-installed in the radios, the System Administrator's job is simplified just a single phone call or email is required for activation
- **FirstNet nationwide coverage**. L3Harris Broadband Managed Services utilize a top carrier's reliable FirstNet nationwide broadband network to provide the comprehensive coverage users expect
- Single source for equipment and support. Eliminate the hassle of dealing with third parties for SIM cards, separate data contracts, and ongoing support
- **Visibility into data consumption**. The powerful Management Portal provides administrators with insightful reporting on data usage and policy management tools to improve productivity and reduce data costs

EXPORT CONTROL NOTE: Our products may require a validated Export License issued by the Department of Commerce prior to exporting from the United States.



XL-400P PORTABLES

Band: VHF, UHF, 700/800 Product Code: XF



Green Extreme Keypad

The XL-400P portables are multi-application radios that can operate on the following systems:

ProVoice[™]

P25 Trunking

Conventional

EDACS[®]

• P25 Conventional

All XL-400P orders must be placed through the Product Configurator. The following is for information only. Transceiver, Antenna, and Battery must be ordered for a complete operating radio package.

		•					
E/C	Model No.	List Price \$	Description				
	1. Transceiver (Select Frequency Range) (All models below include the P25 Conventional Operational Mode						
Package							
Full Keypad (Orderable as Non-NFPA only)							
С	XF-PFM1M	8,940.00	PORTABLE, XL-400P, XTRMKP, BLK				
С	XF-PFM1P	8,940.00	PORTABLE, XL-400P, XTRMKP, PGRN				
N	XF-PL9P	0.01	FEATURE, XTRM RADIO For non-NFPA hardware				
Frequen	icy Range						
NB	XF-PKGF1	1,600.00	FEATURE PACKAGE, ALL BANDS, V+U+7/800				
NB	XF-PKGF2	1,100.00	FEATURE PACKAGE, DUAL BAND, VHF+UHF				
NB	XF-PKGF3	1,100.00	FEATURE PACKAGE, DUAL BAND, VHF+7/800				
NB	XF-PKGF4	1,100.00	FEATURE PACKAGE, DUAL BAND, UHF+7/800				
N	XF-PL4L	0.01	FEATURE, SINGLE BAND, 7/800				
N	XF-PL4K	0.01	FEATURE, SINGLE BAND, UHF				
N	XF-PL4J	0.01	FEATURE, SINGLE BAND, VHF				

For keyloader, see section 9.



Band: VHF, UHF, 700/800

Product Code: XF



Green Extreme Keypad

The XL-400P portables are multi-application radios that can operate on the following systems:

ProVoice[™]

P25 Trunking

Conventional

Issued: 01/30/23

• EDACS°

• P25 Conventional

All XL-400P orders must be placed through the Product Configurator. The following is for information only. Transceiver, Antenna, and Battery must be ordered for a complete operating radio package.

ITAIIS	ceiver, Antenna, and	battery must be	ordered for a complete operating radio package.		
E/C	Model No.	List Price \$	Description		
1. Transceiver (Select Frequency Range) (All models below include the P25 Conventional Operational Mode Package)					
_	ypad (Orderable as NFP.	A or Non-NEPA)			
C	XF-PFM1M-NA*	8,940.00	PORTABLE, XL-400P, XTRMKP, BLK, NA		
C	XF-PFM1P-NA*	*	PORTABLE, XL-400P, XTRMKP, PGRN, NA		
•		,	ovide LTE operation, all -NA or -INTL model radios MUST also have the		
	XF-PL8T, LTE Oper	· ·	•		
N	XF-PL8T	1,200.00	FEATURE, LTE		
N	XF-PL9P	0.01	FEATURE, XTRM RADIO For non-NFPA hardware		
Freque	ncy Range				
NB	XF-PKGF1	1,600.00	FEATURE PACKAGE, ALL BANDS, V+U+7/800		
NB	XF-PKGF2	1,100.00	FEATURE PACKAGE, DUAL BAND, VHF+UHF		
NB	XF-PKGF3	1,100.00	FEATURE PACKAGE, DUAL BAND, VHF+7/800		
NB	XF-PKGF4	1,100.00	FEATURE PACKAGE, DUAL BAND, UHF+7/800		
N	XF-PL4L	0.01	FEATURE, SINGLE BAND, 7/800		
N	XF-PL4K	0.01	FEATURE, SINGLE BAND, UHF		
N	XF-PL4J	0.01	FEATURE, SINGLE BAND, VHF		

For keyloader, see section 9.

EXPORT CONTROL NOTE: Our products may require a validated Export License issued by the Department of Commerce prior to exporting from the United States.



Latest Products and Pricing on the Web https://premier.pspc.harris.com/infocenter/

XL-400P PORTABLES

Band: VHF, UHF, 700/800 Product Code: XF

Transceiver, Antenna, and Battery must be ordered for a complete operating radio package.

E/C	Model No.	List Price \$	Description				
2. Ante	2. Antenna (Select one)						
N	XF-AN9F	125.00	ANTENNA, FLEX, HELICAL, XTRM, 136-870 MHZ				
3. Oper	ational Mode Packa	ages*					
NB	XF-P25ED	2,200.00	FEATURE PACKAGE, P25 AND EDACS TRUNKING EDACS includes analog trunking, ProVoice™ digital trunking, Status Message, and Extended Addressing (EA). Supports 800 MHz 9600 Wideband for EDACS only. Does not support any form of EDACS on VHF/UHF				
NB	XF-PKGPT	1,600.00	FEATURE PACKAGE, P25 TRUNKING Includes Phase 1 Trunking and Status Message				
N	BM-PKGCL-XL	365.00	APP, BEON XL RADIO FAMILY BeOn Client License enabling the LTE radio to provide PTT over LTE or WiFi networks. A BeOn Server is required to enable this option.				
N	XF-PL6A	365.00	FEATURE, MCPTT For MCPTT Client only. Requires subscription service and LTE modem for operation				

^{*}All Trunking Operational Mode Packages include Emergency, Dynamic Regroup, ProScan™, Priority System Scan, and 1024 systems/groups.



XL-400P PORTABLES

Band: VHF, UHF, 700/800 Product Code: XF

E/C	Model No.	List Price \$	Description				
4. SIM	4. SIM Cards						
VN	XF-SV1T	10.00	BROADBAND, SIM CARD, AT&T Removable Nano SIM that can be added through the product configurator. This is a high- temperature industrial grade SIM				
VN VN	XF-SV1F XF-SV3K	10.00	BROADBAND, SIM CARD, FIRSTNET Removable Nano SIM that can be added through the product configurator. Broadband Managed Services is not an option for FirstNet services. Please contact your cognizant AT&T consultant to activate devices on FirstNet. This is a high-temperature industrial grade SIM BROADBAND, SIM CARD, FIRSTNET WHT				
		10.00	BROADBARD, OILLOURD, LIROURE WITH				
5. Devi	ce Management						
N	RE-XL002	60.00	DEVICE MGMT ANNUAL SUBSCRIPTION				



Issued: 01/30/23

XL-400P PORTABLES

Band: VHF, UHF, 700/800 Product Code: XF

E/C	Model No.	List Price \$	Description			
6. Encryption Options*						
N	XF-PL4U	0.01	FEATURE, SINGLE-KEY DES ENCRYPTION**			
N	XF-PL9E	0.01	FEATURE, SINGLE-KEY AES ENCRYPTION**			
N	XF-PL8Y	0.01	FEATURE, ENCRYPTION LITE***			
N	XF-PL4D	250.00	FEATURE, DES-CFB			
N	XF-PKG8F	750.00	FEATURE, 256-AES, 64-DES ENCRYPTION			

^{*}Ordering multi-key AES provides full P25 CAP compliance.

Option for AES Encrypted Radios

N	XF-PL7J	1.00	FEATURE, FIPS 140-2 OPERATION LEVEL 1
7. Softw	are Features		
Software	Options		
N	XF-PL4E	250.00	FEATURE, CONVENTIONAL VOTE SCAN
N	XF-PL8R	125.00	FEATURE, RF SAFE When option is enabled, the radio is always
			in RF Safe mode (0.1W) and is locked at 0.1W power
N	XF-PL9V	125.00	FEATURE, USER SAFETY TO ICS
N	XF-FW2X	0.01	OPERATION, LOAD NIFOG PERSONALITY



^{**}Single-Key DES and Single-Key AES are available for P25 Conventional and P25 Trunked operation. Neither is available for EDACS operation.

^{***}Encryption Lite is standard on digital operational modes and is not available on EDACS. Encryption Lite must be selected in the Product Configurator.

Description

XL-400P PORTABLES

Band: VHF, UHF, 700/800 Product Code: XF

E/C Model No. **List Price \$**

			·
7. Soft	ware Features (Cont'd)		
P25 So	ftware Options		
N	XF-PL5L	625.00	FEATURE, P25 OTAR (OVER-THE-AIR-REKEYING)
N	XF-PL9L	650.00	FEATURE, HIGH VELOCITY DATA TDMA
NB	XF-PKGPD	350.00	FEATURE PACKAGE, P25 DATA Includes MDT and Radio TextLink
N	XF-PL9N	325.00	FEATURE, TDMA CC
N	XF-PL5K	350.00	FEATURE, ProFile™ OTAP OVER-THE-AIR PRGM
N	XF-PL9K	300.00	FEATURE, VIDA ID
N	XF-PL4F	250.00	FEATURE, P25 PHASE 2, TDMA
N	XF-PL8N	300.00	FEATURE, IN-BAND GPS
N	XF-PL9F	275.00	FEATURE, P25C FALLBACK/MS FAILSOFT Required for
N	XF-PL9G	275.00	Motorola customers using P25C Failsoft on a Motorola System. This feature is not needed for L3Harris-only systems FEATURE, 3000 ALIASES When feature is enabled, users can write all 3000 configured aliases to the radio without incident. When feature is not enabled, users will only be able to use the I-Call list of 255 entries maximum
N	XF-PL9H	175.00	FEATURE, 250 ZONES Enable this feature if planning to configure radio with more than 50 zones. RPM2 can configure up to 250 zones; however, radio will only store the first 50 if this feature is not enabled.
N	XF-PL8M	175.00	FEATURE, EDATA
N	XF-LLA	125.00	FEATURE, LINK LAYER AUTHENTICATION
N	XF-SP2V	0.01	FEATURE, FEDERAL/INTERNATIONAL STANDARD This feature can only be configured for customers that are NOT FCC regulated such as Federal (NTIA) and International customers



Issued: 01/30/23

XL-400P PORTABLES

Band: VHF, UHF, 700/800 Product Code: XF

E/C	Model No.	List Price \$	Description
	(0)		

8. Battery (Select one)

For best battery lifecycle quality, shipment of batteries near deployment is advised. For deployment schedules greater than 9 months, shipping batteries separately, at a later date, is recommended. Storing battery packs is not recommended because the chemicals in the battery degrade over time and this affects the functionality of the battery. Batteries that have been stored for longer than their warranty period (12 months) may become nonfunctional and will not be covered under the L3Harris battery warranty.

N	XF-PA4U	420.00	BATTERY, LI-ION, LTE, XTRM				
N	XF-PA4N	260.00	BATTERY, LI-ION, XTRM				
N	XF-PA4Z	285.00	BATTERY ELIMINATOR, XL-400				
9. Cha	rgers						
Rapid (Chargers						
N	XF-CH6G	925.00	CHARGER, DESKTOP, 6-BAY, XTRM				
N	XF-CH6F	245.00	CHARGER, DESKTOP, 2-BAY, LI BAT, XL-400				
N	XF-CH6A	200.00	CHARGER, 1-BAY, XTRM				
Vehicular Chargers							
N	XF-CH6H	250.00	VEHICULAR CHARGER, XTRM				



Band: VHF, UHF, 700/800 Product Code: XF

E/C	Model No.	List Price \$	Description
10. Auc	dio Accessories		
N	XF-CJ4B	225.00	ADAPTER, 6-PIN HIROSE, EXT CABLE
N	XF-AE1S	179.00	BLUETOOTH, COVERT, EARPIECE/MIC/PTT
Speaker	r Microphones		, , , , , , , , , , , , , , , , , , , ,
N	XF-AE3F	850.00	SPKR MIC, XL XTRM, HAZ ZONE W/DNG, BLK
N	XF-AE3E	850.00	SPKR MIC, XL XTRM, HAZ ZONE W/DNG, GRN
N	XF-AE3J	750.00	SPKR MIC, XL XTRM, HAZ ZONE W/UDC, BLK
N	XF-AE3H	750.00	SPKR MIC, XL XTRM, HAZ ZONE W/UDC, GRN
N	XF-CJ4F	62.00	DONGLE, SPKR MIC, HAZARD ZONE
N	XF-AE2W	399.00	SPEAKER MIC, 500F, XL-400P For use with all XL-400P
			portables
N	XF-AE2J	300.00	MICROPHONE, ANTENNA SPEAKER, EMRG, 25.6 IN
N	XF-AE1V	299.00	SPEAKER MIC, WIRELESS, BLUETOOTH, ADVANCED
N	XF-AE2T	299.00	SPEAKER MIC, WIRELESS, BLUETOOTH, ADV, ANZ For use in
			Australia and New Zealand
N	XF-AE4B	225.00	SPEAKER MICROPHONE, EMERG BUTTON
N	XF-AE9N	195.00	SPEAKER MICROPHONE
N	XF-AE2V	190.00	SPEAKER MIC, REVO NC2, C1D2 Features passive noise
			cancellation, IP-68 immersion, 360-degree clothing clip,
			2.5mm earphone jack, PTT/emergency buttons, and Hi/Lo volume slider switch
N	XF-AE1K	65.00	EARPHONE, SPEAKER MIC, RIGHT ANGLE, 2.5MM Includes
			the cable with 2.5 mm Plug, Transducer, Acoustic Tube, and Earpiece
N	XF-AE3Z	65.00	EARPHONE, LAPEL MICROPHONE For use with Speaker
			Mics that have an earphone jack
Surveilla	ance Accessories		, ,
N	XF-AE1M	650.00	THROAT MIC, W/ACOUSTIC TUBE, BODY & RING PTT
N	XF-AE1N	600.00	THROAT MIC, W/ACOUSTIC TUBE & BODY PTT
Submini	iature Remote Cor	ntrol Options	
			proved for use in hazardous atmospheres.
N	XF-AE6H	215.00	MICROPHONE, MINI-LAPEL, 3-WIRE, BLACK
N	XF-AE6G	215.00	MICROPHONE, PALM, 2-WIRE, BLACK



Issued: 01/30/23

XL-400P PORTABLES

Band: VHF, UHF, 700/800 Product Code: XF

E/C	Model No.	List Price \$	Description					
10. Au	10. Audio Accessories (Cont'd)							
Headse	ets							
N	XF-AE2E	650.00	HEADSET, LTWT, BTH, DUAL IN-EAR, IN-LINE PTT					
N	XF-AE2F	650.00	HEADSET, LTWT, BTH, DUAL IN-EAR, PIGTAIL PTT					
N	XF-AE1P	600.00	HEADSET, HEAVY DUTY, BTH, W/PTT					
N	XF-AE1R	600.00	HEADSET, HEAVY DUTY, OTH, W/PTT					
11 . Car	rying Accessories	3						
N	XF-HC7M	130.00	STRAP, EXTREME REFLECTIVE, XL LENGTH					
N	XF-HC7L	125.00	STRAP, EXTREME REFLECTIVE, STANDARD LENGTH					
N	XF-HC7R	20.00	ANTI-SWAY STRAP, EXTREME					
N	XF-HC3L	30.00	BELT CLIP, METAL					
Cases								
N	XF-HC7P	160.00	CASE, EXTREME RADIO					



Band: VHF, UHF, 700/800

Product Code: XF

E/C	Model No.	List Price \$	Description				
12. Mis	12. Miscellaneous						
Connectors							
N	XF-ZN7V	10.00	COVER, SIDE CONNECTOR, XL-400P				
Cables							
N	XF-CJ4A	230.00	CABLE, DATA INTERFACE				
N	XF-CJ3A	170.00	CABLE, USB, PROGRAMMING				
N	XF-CJ3B	170.00	CABLE, KVL, KEY LOADING				
S	14035-6100-A1	170.00	KFD CABLE, TIA ADAPTER Enables loading of encryption keys				
			from the Tait KFD to an XL portable				
Warrant	у						
N	XF-Y1EWP	100.00	SERVICE ASSIST, EXT WARRANTY 1YR, XL400P				
N	XF-Y2EWP	150.00	SERVICE ASSIST, EXT WARRANTY 2YR, XL400P				
N	XF-Y3EWP	200.00	SERVICE ASSIST, EXT WARRANTY 3YR, XL400P				
Australi	an C-Tick Certificati	on					
N	XF-CERT1	0.01	OPTION, C-TICK CERTIFICATION				
Manuals	3						
V	MM400XF	65.00	MANUAL, MAINT, XL PORTABLE For XL-400P				
V	MM100BN	35.00	MANUAL, USER, BEON CLIENT				



Issued: 01/30/23

Band: VHF, UHF, 700/800 Product Code: XL

Issued: 09/29/22







Black-Yellow Full Keypad



Green Full Keypad

The XL-200P portables are multi-application radios that can operate on the following systems:

ProVoice[™]

• P25 Trunking

Conventional

EDACS[®]

• P25 Conventional

All XL-200P orders must be placed through the Product Configurator. The following is for information only. Transceiver, Antenna, and Battery must be ordered for a complete operating radio package.

Transceiver, Antenna, and Battery must be ordered for a complete operating radio package.				
E/C	Model No.	List Price \$	Description	

1. Transceiver (Select Keypad Type and Frequency Range) (All models below include the P25 Conventional Operational Mode Package)

Full Keypad

С	XL-PFM1M-NA*	3,160.00	PORTABLE, XL-200P, FKP, BLK, US, NA
С	XL-PFM2M-NA*	3,160.00	PORTABLE, XL-200P, FKP, BLK, NRB, NA

Non-rebanded radios support frequencies up to 870 MHz

*WARNING: Effective Feb 15, 2022, in order to provide LTE operation, all -NA or -INTL model radios MUST also have the XL-PL8T, LTE Operation feature bit, selected.

N	XL-PL8T	1,200.00	FEATURE, LTE
Frequency	/ Range		
NB	XL-PKGF1	1,600.00	FEATURE PACKAGE, ALL BANDS, V+U+7/800
NB	XL-PKGF2	1,100.00	FEATURE PACKAGE, DUAL BAND, VHF+UHF
NB	XL-PKGF3	1,100.00	FEATURE PACKAGE, DUAL BAND, VHF+7/800
NB	XL-PKGF4	1,100.00	FEATURE PACKAGE, DUAL BAND, UHF+7/800
N	XL-PL4L	0.01	FEATURE, SINGLE BAND, 7/800
N	XL-PL4K	0.01	FEATURE, SINGLE BAND, UHF
N	XL-PL4J	0.01	FEATURE, SINGLE BAND, VHF

For keyloader, see section 9.



Band: VHF, UHF, 700/800 Product Code: XL



Midnight Black Full Keypad



Black-Yellow Full Keypad



Issued: 09/29/22

Green Full Keypad

The XL-200P portables are multi-application radios that can operate on the following systems:

ProVoice[™]

• P25 Trunking

Conventional

• EDACS®

P25 Conventional

All XL-200P orders must be placed through the Product Configurator. The following is for information only. Transceiver, Antenna, and Battery must be ordered for a complete operating radio package.

Hallsce	riansceiver, Antenna, and Battery must be ordered for a complete operating radio package.						
E/C	Model No.	List Price \$	Description				

1. Transceiver (Select Keypad Type and Frequency Range) (All models below include the P25 Conventional Operational Mode Package)

Full Keypad

С	XL-PFM2M-INTL*	3,160.00	PORTABLE, XL-200P, FKP, BLK, NRB, INTL
			Non-rebanded radios support frequencies up to 870 MHz
С	XL-PFM1Y-NA*	3,160.00	PORTABLE, XL-200P, FKP, YEL, US, NA
			Non-rebanded radios support frequencies up to 870 MHz

*WARNING: Effective Feb 15, 2022, in order to provide LTE operation, all -NA or -INTL model radios MUST also have the XL-PL8T, LTE Operation feature bit, selected.

N	XL-PL8T	1,200.00	FEATURE, LTE
Freque	ncy Range		
NB	XL-PKGF1	1,600.00	FEATURE PACKAGE, ALL BANDS, V+U+7/800
NB	XL-PKGF2	1,100.00	FEATURE PACKAGE, DUAL BAND, VHF+UHF
NB	XL-PKGF3	1,100.00	FEATURE PACKAGE, DUAL BAND, VHF+7/800
NB	XL-PKGF4	1,100.00	FEATURE PACKAGE, DUAL BAND, UHF+7/800
N	XL-PL4L	0.01	FEATURE, SINGLE BAND, 7/800
Ν	XL-PL4K	0.01	FEATURE, SINGLE BAND, UHF
N	XL-PL4J	0.01	FEATURE, SINGLE BAND, VHF

For keyloader, see section 9.



XL-200P PORTABLES

Band: VHF, UHF, 700/800 Product Code: XL



Midnight Black Full Keypad



Black-Yellow Full Keypad



Green Full Keypad

The XL-200P portables are multi-application radios that can operate on the following systems:

ProVoice[™]

• P25 Trunking

Conventional

• EDACS° • P25 Conventional

All XL-200P orders must be placed through the Product Configurator. The following is for information only. Transceiver, Antenna, and Battery must be ordered for a complete operating radio package.

E/C	Model No.	List Price \$	Description					
	 Transceiver (Select Keypad Type and Frequency Range) (All models below include the P25 Conventional Operational Mode Package) 							
Full Ke	ypad							
С	XL-PFM2Y-NA*	3,160.00	PORTABLE, XL-200P, FKP, YEL, NRB, NA					
			Non-rebanded radios support frequencies up to 870 MHz					
С	XL-PFM2Y-INTL*	3,160.00	PORTABLE, XL-200P, FKP, YEL, NRB, INTL					
			Non-rebanded radios support frequencies up to 870 MHz					
*WARN	IING: Effective Feb 15, 20	22, in order to pro	ovide LTE operation, all -NA or -INTL model radios MUST also have the					
	XL-PL8T, LTE Opera	tion feature bit, s	elected.					

	7.L . LO., L. L OPO.	ation loataro bit, o	otootoa.
Ν	XL-PL8T	1,200.00	FEATURE, LTE
Fred	quency Range		
NB	XL-PKGF1	1,600.00	FEATURE PACKAGE, ALL BANDS, V+U+7/800
NB	XL-PKGF2	1,100.00	FEATURE PACKAGE, DUAL BAND, VHF+UHF
NB	XL-PKGF3	1,100.00	FEATURE PACKAGE, DUAL BAND, VHF+7/800
NB	XL-PKGF4	1,100.00	FEATURE PACKAGE, DUAL BAND, UHF+7/800
Ν	XL-PL4L	0.01	FEATURE, SINGLE BAND, 7/800
Ν	XL-PL4K	0.01	FEATURE, SINGLE BAND, UHF
Ν	XL-PL4J	0.01	FEATURE, SINGLE BAND, VHF

For keyloader, see section 9.



Band: VHF, UHF, 700/800

Product Code: XL



Midnight Black Full Keypad



Black-Yellow Full Keypad



Issued: 09/29/22

Green Full Keypad

The XL-200P portables are multi-application radios that can operate on the following systems:

ProVoice[™]

• P25 Trunking

Conventional

FDACS®

• P25 Conventional

All XL-200P orders must be placed through the Product Configurator. The following is for information only. Transceiver, Antenna, and Battery must be ordered for a complete operating radio package.

E/C	Model No.	List Price \$	Description					
	1. Transceiver (Select Keypad Type and Frequency Range) (All models below include the P25 Conventional Operational Mode Package)							
Full Key	/pad							
С	XL-PFM1P-NA*	3,160.00	PORTABLE, XL-200P, FKP, PGRN, US, NA					
С	XL-PFM2P-NA*	3,160.00	PORTABLE, XL-200P, FKP, PGRN, NRB, NA					
			Non-rebanded radios support frequencies up to 870 MHz					
*WARN	ING: Effective Feb 15, 2	2022, in order to pro	ovide LTE operation, all -NA or -INTL model radios MUST also have the					
	XL-PL8T, LTE Ope	ration feature bit, se	elected.					
N	XL-PL8T	1,200.00	FEATURE, LTE					
Freque	ncy Range							
NB	XL-PKGF1	1,600.00	FEATURE PACKAGE, ALL BANDS, V+U+7/800					
NB	XL-PKGF2	1,100.00	FEATURE PACKAGE, DUAL BAND, VHF+UHF					
NB	XL-PKGF3	1,100.00	FEATURE PACKAGE, DUAL BAND, VHF+7/800					
NB	XL-PKGF4	1,100.00	FEATURE PACKAGE, DUAL BAND, UHF+7/800					
N	XL-PL4L	0.01	FEATURE, SINGLE BAND, 7/800					
N	XL-PL4K	0.01	FEATURE, SINGLE BAND, UHF					
N	XL-PL4J	0.01	FEATURE, SINGLE BAND, VHF					

For keyloader, see section 9.



Band: VHF, UHF, 700/800 Product Code: XL

Issued: 09/29/22







Black-Yellow Full Keypad



Green Full Keypad

The XL-200P portables are multi-application radios that can operate on the following systems:

ProVoice[™]

• P25 Trunking

Conventional

EDACS[®]

• P25 Conventional

All XL-200P orders must be placed through the Product Configurator. The following is for information only. Transceiver, Antenna, and Battery must be ordered for a complete operating radio package.

Transceiver, Antenna, and Battery must be ordered for a complete operating radio package.				
F/C	Model No	List Price \$	Description	

1. Transceiver (Select Keypad Type and Frequency Range) (All models below include the P25 Conventional Operational Mode Package)

Full Keypad

C XL-PFM2P-INTL* 3,160.00

PORTABLE, XL-200P, FKP, PGRN, NRB, INTL

Non-rebanded radios support frequencies up to 870 MHz

*WARNING: Effective Feb 15, 2022, in order to provide LTE operation, all -NA or -INTL model radios MUST also have the XL-PL8T, LTE Operation feature bit, selected.

N	XL-PL8T	1,200.00	FEATURE, LTE
Frequency	/ Range		
NB	XL-PKGF1	1,600.00	FEATURE PACKAGE, ALL BANDS, V+U+7/800
NB	XL-PKGF2	1,100.00	FEATURE PACKAGE, DUAL BAND, VHF+UHF
NB	XL-PKGF3	1,100.00	FEATURE PACKAGE, DUAL BAND, VHF+7/800
NB	XL-PKGF4	1,100.00	FEATURE PACKAGE, DUAL BAND, UHF+7/800
N	XL-PL4L	0.01	FEATURE, SINGLE BAND, 7/800
N	XL-PL4K	0.01	FEATURE, SINGLE BAND, UHF
N	XL-PL4J	0.01	FEATURE, SINGLE BAND, VHF

For keyloader, see section 9.



Band: VHF, UHF, 700/800

Product Code: XL



Midnight Black Partial Keypad



Black-Yellow Partial Keypad



Issued: 09/29/22

Partial Keypad

The XL-200P portables are multi-application radios that can operate on the following systems:

ProVoice[™]

• P25 Trunking

Conventional

EDACS[®]

• P25 Conventional

All XL-200P orders must be placed through the Product Configurator. The following is for information only. Transceiver, Antenna, and Battery must be ordered for a complete operating radio package.

		•		•	_	•	_	
E/C	Model No.	List Price \$	Description					

1. Transceiver (Select Keypad Type and Frequency Range) (All models below include the P25 Conventional Operational Mode Package)

Partial Keypad

С	XL-PPM1M-NA*	2,945.00	PORTABLE, XL-200P, PKP, BLK, US, NA
С	XL-PPM2M-NA*	2,945.00	PORTABLE, XL-200P, PKP, BLK, NRB, NA
			Non-rebanded radios support frequencies up to 870 MHz
С	XL-PPM2M-INTL*	2,945.00	PORTABLE, XL-200P, PKP, BLK, NRB, INTL
			Non-rebanded radios support frequencies up to 870 MHz

***WARNING**: Effective Feb 15, 2022, in order to provide LTE operation, all -NA or -INTL model radios MUST also have the XL-PL8T, LTE Operation feature bit, selected.

N	XL-PL8T	1,200.00	FEATURE, LTE
Freque	ncy Range		
NB	XL-PKGF1	1,600.00	FEATURE PACKAGE, ALL BANDS, V+U+7/800
NB	XL-PKGF2	1,100.00	FEATURE PACKAGE, DUAL BAND, VHF+UHF
NB	XL-PKGF3	1,100.00	FEATURE PACKAGE, DUAL BAND, VHF+7/800
NB	XL-PKGF4	1,100.00	FEATURE PACKAGE, DUAL BAND, UHF+7/800
N	XL-PL4L	0.01	FEATURE, SINGLE BAND, 7/800
Ν	XL-PL4K	0.01	FEATURE, SINGLE BAND, UHF
Ν	XL-PL4J	0.01	FEATURE, SINGLE BAND, VHF
		•	

For keyloader, see section 9.



Band: VHF, UHF, 700/800

Product Code: XL

Issued: 09/29/22



Midnight Black Partial Keypad



Black-Yellow Partial Keypad



Green Partial Keypad

The XL-200P portables are multi-application radios that can operate on the following systems:

ProVoice[™]

• P25 Trunking

Conventional

• EDACS®

P25 Conventional

All XL-200P orders must be placed through the Product Configurator. The following is for information only. Transceiver, Antenna, and Battery must be ordered for a complete operating radio package.

Transceiver, America, and Battery must be ordered for a complete operating radio package.				
E/C	Model No.	List Price \$	Description	

1. Transceiver (Select Keypad Type and Frequency Range) (All models below include the P25 Conventional Operational Mode Package)

Partial Keypad

С	XL-PPM1Y-NA*	2,945.00	PORTABLE, XL-200P, PKP, YEL, US, NA
С	XL-PPM2Y-NA*	2,945.00	PORTABLE, XL-200P, PKP, YEL, NRB, NA
			Non-rebanded radios support frequencies up to 870 MHz
С	XL-PPM2Y-INTL*	2,945.00	PORTABLE, XL-200P, PKP, YEL, NRB, INTL
			Non-rebanded radios support frequencies up to 870 MHz

***WARNING**: Effective Feb 15, 2022, in order to provide LTE operation, all -NA or -INTL model radios MUST also have the XL-PL8T, LTE Operation feature bit, selected.

N	XL-PL8T	1,200.00	FEATURE, LTE
Frequency	/ Range		
NB	XL-PKGF1	1,600.00	FEATURE PACKAGE, ALL BANDS, V+U+7/800
NB	XL-PKGF2	1,100.00	FEATURE PACKAGE, DUAL BAND, VHF+UHF
NB	XL-PKGF3	1,100.00	FEATURE PACKAGE, DUAL BAND, VHF+7/800
NB	XL-PKGF4	1,100.00	FEATURE PACKAGE, DUAL BAND, UHF+7/800
N	XL-PL4L	0.01	FEATURE, SINGLE BAND, 7/800
N	XL-PL4K	0.01	FEATURE, SINGLE BAND, UHF
N	XL-PL4J	0.01	FEATURE, SINGLE BAND, VHF

For keyloader, see section 9.



Band: VHF, UHF, 700/800

Product Code: XL



Midnight Black Partial Keypad



Black-Yellow Partial Keypad



Issued: 09/29/22

Partial Keypad

The XL-200P portables are multi-application radios that can operate on the following systems:

ProVoice[™]

• P25 Trunking

Conventional

EDACS[®]

• P25 Conventional

All XL-200P orders must be placed through the Product Configurator. The following is for information only. Transceiver, Antenna, and Battery must be ordered for a complete operating radio package.

		-		-	-	_	-	_	
E/C	Model No.	List Price \$	Description						

1. Transceiver (Select Keypad Type and Frequency Range) (All models below include the P25 Conventional Operational Mode Package)

Partial Keypad

С	XL-PPM1P-NA*	2,945.00	PORTABLE, XL-200P, PKP, PGRN, US, NA
С	XL-PPM2P-NA*	2,945.00	PORTABLE, XL-200P, PKP, PGRN, NRB, NA
			Non-rebanded radios support frequencies up to 870 MHz
С	XL-PPM2P-INTL*	2,945.00	PORTABLE, XL-200P, PKP, PGRN, NRB, INTL
			Non-rebanded radios support frequencies up to 870 MHz

***WARNING**: Effective Feb 15, 2022, in order to provide LTE operation, all -NA or -INTL model radios MUST also have the XL-PL8T, LTE Operation feature bit, selected.

N	XL-PL8T	1,200.00	FEATURE, LTE
Freque	ncy Range		
NB	XL-PKGF1	1,600.00	FEATURE PACKAGE, ALL BANDS, V+U+7/800
NB	XL-PKGF2	1,100.00	FEATURE PACKAGE, DUAL BAND, VHF+UHF
NB	XL-PKGF3	1,100.00	FEATURE PACKAGE, DUAL BAND, VHF+7/800
NB	XL-PKGF4	1,100.00	FEATURE PACKAGE, DUAL BAND, UHF+7/800
N	XL-PL4L	0.01	FEATURE, SINGLE BAND, 7/800
N	XL-PL4K	0.01	FEATURE, SINGLE BAND, UHF
N	XL-PL4J	0.01	FEATURE, SINGLE BAND, VHF

For keyloader, see section 9.



Band: VHF, UHF, 700/800 Product Code: XL



Midnight Black Full Keypad



Black-Yellow Full Keypad



Green Full Keypad

The XL-200P portables are multi-application radios that can operate on the following systems:

ProVoice[™]

• P25 Trunking

Conventional

EDACS®

• P25 Conventional

All XL-200P orders must be placed through the Product Configurator. The following is for information only. Transceiver, Antenna, and Battery must be ordered for a complete operating radio package.

	E/C	Model No.	List Price \$	Description			
	1. Transceiver (Select Keypad Type and Frequency Range) (All models below include the P25 Conventional Operational Mode Package)						
Full Keypad							
	С	XL-PFM1M-C1D1	3,545.00	PORTABLE, XL-200P, FULL, MID BLK, US, C1D1			
	C	VI_DEM1V_C1D1	2 5 4 5 0 0	POPTABLE VI-200B EILL BLK-VEL US C1D1			

С	XL-PFM1M-C1D1	3,545.00	PORTABLE, XL-200P, FULL, MID BLK, US, C1D1
С	XL-PFM1Y-C1D1	3,545.00	PORTABLE, XL-200P, FULL, BLK-YEL, US, C1D1
С	XL-PFM1P-C1D1	3,545.00	PORTABLE, XL-200P, FULL, PGRN, US, C1D1
Freque	ncy Range		
NB	XL-PKGF1	1,600.00	FEATURE PACKAGE, ALL BANDS, V+U+7/800
NB	XL-PKGF2	1,100.00	FEATURE PACKAGE, DUAL BAND, VHF+UHF
NB	XL-PKGF3	1,100.00	FEATURE PACKAGE, DUAL BAND, VHF+7/800
NB	XL-PKGF4	1,100.00	FEATURE PACKAGE, DUAL BAND, UHF+7/800
N	XL-PL4L	0.01	FEATURE, SINGLE BAND, 7/800
N	XL-PL4K	0.01	FEATURE, SINGLE BAND, UHF
N	XL-PL4J	0.01	FEATURE, SINGLE BAND, VHF

For keyloader, see section 9.



Band: VHF, UHF, 700/800 Product Code: XL







Black-Yellow Full Keypad



Issued: 09/29/22

Green Full Keypad

The XL-200P portables are multi-application radios that can operate on the following systems:

ProVoice[™]

• P25 Trunking

Conventional

FDACS®

• P25 Conventional

All XL-200P orders must be placed through the Product Configurator. The following is for information only. Transceiver, Antenna, and Battery must be ordered for a complete operating radio package.

E/C	Model No.	List Price \$	Description
	sceiver (Select Keypa nal Mode Package)	ad Type and Fre	quency Range) (All models below include the P25 Conventional
Full Keyr	•		
С	XL-PFM2M-C1D1	3,545.00	PORTABLE, XL-200P, FULL, MIDNT BLK, NRB, C1D1
			Non-rebanded radios support frequencies up to 870 MHz
С	XL-PFM2Y-C1D1	3,545.00	PORTABLE, XL-200P, FULL, BLK-YEL, NRB, C1D1
			Non-rebanded radios support frequencies up to 870 MHz
Frequen	cy Range		
NB	XL-PKGF1	1,600.00	FEATURE PACKAGE, ALL BANDS, V+U+7/800
NB	XL-PKGF2	1,100.00	FEATURE PACKAGE, DUAL BAND, VHF+UHF
NB	XL-PKGF3	1,100.00	FEATURE PACKAGE, DUAL BAND, VHF+7/800
NB	XL-PKGF4	1,100.00	FEATURE PACKAGE, DUAL BAND, UHF+7/800
N	XL-PL4L	0.01	FEATURE, SINGLE BAND, 7/800
N	XL-PL4K	0.01	FEATURE, SINGLE BAND, UHF
N	XL-PL4J	0.01	FEATURE, SINGLE BAND, VHF
For key	loader see section 9)	

For keyloader, see section 9.



Band: VHF, UHF, 700/800

Issued: 09/29/22

Product Code: XL



Midnight Black Full Keypad



Black-Yellow Full Keypad



Green Full Keypad

The XL-200P portables are multi-application radios that can operate on the following systems:

ProVoice[™]

• P25 Trunking

Conventional

EDACS[®]

• P25 Conventional

All XL-200P orders must be placed through the Product Configurator. The following is for information only. Transceiver, Antenna, and Battery must be ordered for a complete operating radio package.

E/C	Model No.	ist Price \$	Description				
	eiver (Select Keypad ıl Mode Package)	Type and Freq	uency Range) (All models below include the P25 Conventional				
Full Keypa	d						
С	XL-PFM2P-C1D1	3,545.00	PORTABLE, XL-200P, FULL, PGRN, NRB, C1D1				
			Non-rebanded radios support frequencies up to 870 MHz				
Frequency Range							
NB	XL-PKGF1	1,600.00	FEATURE PACKAGE, ALL BANDS, V+U+7/800				
NB	XL-PKGF2	1,100.00	FEATURE PACKAGE, DUAL BAND, VHF+UHF				
NB	XL-PKGF3	1,100.00	FEATURE PACKAGE, DUAL BAND, VHF+7/800				
NB	XL-PKGF4	1,100.00	FEATURE PACKAGE, DUAL BAND, UHF+7/800				
N	XL-PL4L	0.01	FEATURE, SINGLE BAND, 7/800				
N	XL-PL4K	0.01	FEATURE, SINGLE BAND, UHF				
N	XL-PL4J	0.01	FEATURE, SINGLE BAND, VHF				

For keyloader, see section 9.



Band: VHF, UHF, 700/800

Product Code: XL



Midnight Black Partial Keypad



Black-Yellow Partial Keypad



Issued: 09/29/22

Green Partial Keypad

The XL-200P portables are multi-application radios that can operate on the following systems:

ProVoice[™]

• P25 Trunking

Conventional

• EDACS°

P25 Conventional

All XL-200P orders must be placed through the Product Configurator. The following is for information only. Transceiver, Antenna, and Battery must be ordered for a complete operating radio package.

E/C	Model No.	List Price \$	Description				
Transceiver (Select Keypad Type and Frequency Range) (All models below include the P25 Conventional Operational Mode Package)							
Partial Ke	• •						
С	XL-PPM1M-C1D1	3,325.00	PORTABLE, XL-200P, PARTIAL, MID BLK, US, C1D1				
С	XL-PPM1Y-C1D1	3,325.00	PORTABLE, XL-200P, PARTIAL, BLK-YEL, US, C1D1				
С	XL-PPM1P-C1D1	3,325.00	PORTABLE, XL-200P, PART, PGRN, US, C1D1				
С	XL-PPM2M-C1D1	3,325.00	PORTABLE, XL-200P, PART, MIDNT BLK, NRB, C1D1				
			Non-rebanded radios support frequencies up to 870 MHz				
Frequency	Range						
NB	XL-PKGF1	1,600.00	FEATURE PACKAGE, ALL BANDS, V+U+7/800				
NB	XL-PKGF2	1,100.00	FEATURE PACKAGE, DUAL BAND, VHF+UHF				
NB	XL-PKGF3	1,100.00	FEATURE PACKAGE, DUAL BAND, VHF+7/800				
NB	XL-PKGF4	1,100.00	FEATURE PACKAGE, DUAL BAND, UHF+7/800				
N	XL-PL4L	0.01	FEATURE, SINGLE BAND, 7/800				
N	XL-PL4K	0.01	FEATURE, SINGLE BAND, UHF				
N	XL-PL4J	0.01	FEATURE, SINGLE BAND, VHF				

For keyloader, see section 9.



Band: VHF, UHF, 700/800

Issued: 09/29/22

Product Code: XL



The XL-200P portables are multi-application radios that can operate on the following systems:

ProVoice[™]

• P25 Trunking

Conventional

EDACS[®]

• P25 Conventional

All XL-200P orders must be placed through the Product Configurator. The following is for information only. Transceiver, Antenna, and Battery must be ordered for a complete operating radio package.

E/C	Model No.	List Price \$	Description				
Operationa	Transceiver (Select Keypad Type and Frequency Range) (All models below include the P25 Conventional Operational Mode Package)						
Partial Key	/pad						
С	XL-PPM2Y-C1D1	3,325.00	PORTABLE, XL-200P, PART, BLK-YEL, NRB, C1D1 Non-rebanded radios support frequencies up to 870 MHz				
С	XL-PPM2P-C1D1	3,325.00	PORTABLE, XL-200P, PART, PGRN, NRB, C1D1				
			Non-rebanded radios support frequencies up to 870 MHz				
Frequency	Range						
NB	XL-PKGF1	1,600.00	FEATURE PACKAGE, ALL BANDS, V+U+7/800				
NB	XL-PKGF2	1,100.00	FEATURE PACKAGE, DUAL BAND, VHF+UHF				
NB	XL-PKGF3	1,100.00	FEATURE PACKAGE, DUAL BAND, VHF+7/800				
NB	XL-PKGF4	1,100.00	FEATURE PACKAGE, DUAL BAND, UHF+7/800				
N	XL-PL4L	0.01	FEATURE, SINGLE BAND, 7/800				
N	XL-PL4K	0.01	FEATURE, SINGLE BAND, UHF				
N	XL-PL4J	0.01	FEATURE, SINGLE BAND, VHF				

For keyloader, see section 9.



Band: VHF, UHF, 700/800

Product Code: XL



Midnight Black Full Keypad



Black-Yellow Full Keypad



Issued: 09/29/22

Full Keypad

The XL-200P portables are multi-application radios that can operate on the following systems:

ProVoice[™]

P25 Trunking

Conventional

FDACS®

• P25 Conventional

All XL-200P orders must be placed through the Product Configurator. The following is for information only. Transceiver, Antenna, and Battery must be ordered for a complete operating radio package.

E/C	Model No.	List Price \$	Description				
1. Tran	sceiver (Select Ke	eypad Type and Free	quency Range) (All models below include the P25 Conventional				
	onal Mode Package)						
Full Key	pad						
С	XL-PFM1M	3,160.00	PORTABLE, XL-200P, FULL, MIDNT BLK, US				
С	XL-PFM1Y	3,160.00	PORTABLE, XL-200P, FULL, BLK-YEL, US				
С	XL-PFM1P	3,160.00	PORTABLE, XL-200P, FULL, PGRN, US				
Frequen	icy Range						
NB	XL-PKGF1	1,600.00	FEATURE PACKAGE, ALL BANDS, V+U+7/800				
NB	XL-PKGF2	1,100.00	FEATURE PACKAGE, DUAL BAND, VHF+UHF				
NB	XL-PKGF3	1,100.00	FEATURE PACKAGE, DUAL BAND, VHF+7/800				
NB	XL-PKGF4	1,100.00	FEATURE PACKAGE, DUAL BAND, UHF+7/800				
N	XL-PL4L	0.01	FEATURE, SINGLE BAND, 7/800				
N	XL-PL4K	0.01	FEATURE, SINGLE BAND, UHF				
N	XL-PL4J	0.01	FEATURE, SINGLE BAND, VHF				
For key	For keyloader, see section 9.						



Band: VHF, UHF, 700/800

Issued: 09/29/22

Product Code: XL



The XL-200P portables are multi-application radios that can operate on the following systems:

ProVoice[™]

• P25 Trunking

Conventional

FDACS[®]

• P25 Conventional

All XL-200P orders must be placed through the Product Configurator. The following is for information only. Transceiver, Antenna, and Battery must be ordered for a complete operating radio package.

E/C	Model No.	List Price \$	Description				
	1. Transceiver (Select Keypad Type and Frequency Range) (All models below include the P25 Conventional Operational Mode Package)						
Full Key	9 :						
C	XL-PFM2M	3,160.00	PORTABLE, XL-200P, FULL, MIDNT BLK, NRB Non-rebanded radios support frequencies up to 870 MHz				
С	XL-PFM2Y	3,160.00	PORTABLE, XL-200P, FULL, BLK-YEL, NRB Non-rebanded radios support frequencies up to 870 MHz				
Frequen	cy Range						
NB	XL-PKGF1	1,600.00	FEATURE PACKAGE, ALL BANDS, V+U+7/800				
NB	XL-PKGF2	1,100.00	FEATURE PACKAGE, DUAL BAND, VHF+UHF				
NB	XL-PKGF3	1,100.00	FEATURE PACKAGE, DUAL BAND, VHF+7/800				
NB	XL-PKGF4	1,100.00	FEATURE PACKAGE, DUAL BAND, UHF+7/800				
N	XL-PL4L	0.01	FEATURE, SINGLE BAND, 7/800				
N	XL-PL4K	0.01	FEATURE, SINGLE BAND, UHF				
N	XL-PL4J	0.01	FEATURE, SINGLE BAND, VHF				
For key	For keyloader, see section 9.						



Band: VHF, UHF, 700/800 Product Code: XL



Midnight Black Full Keypad



Black-Yellow Full Keypad



Issued: 09/29/22

Green Full Keypad

The XL-200P portables are multi-application radios that can operate on the following systems:

ProVoice[™]

• P25 Trunking

Conventional

FDACS®

• P25 Conventional

All XL-200P orders must be placed through the Product Configurator. The following is for information only. Transceiver, Antenna, and Battery must be ordered for a complete operating radio package.

E/C	Model No.	List Price \$	Description					
	1. Transceiver (Select Keypad Type and Frequency Range) (All models below include the P25 Conventional Operational Mode Package)							
Full Key	pad							
С	XL-PFM2P	3,160.00	PORTABLE, XL-200P, FULL, PGRN, NRB Non-rebanded radios support frequencies up to 870 MHz					
Frequen	cy Range							
NB	XL-PKGF1	1,600.00	FEATURE PACKAGE, ALL BANDS, V+U+7/800					
NB	XL-PKGF2	1,100.00	FEATURE PACKAGE, DUAL BAND, VHF+UHF					
NB	XL-PKGF3	1,100.00	FEATURE PACKAGE, DUAL BAND, VHF+7/800					
NB	XL-PKGF4	1,100.00	FEATURE PACKAGE, DUAL BAND, UHF+7/800					
N	XL-PL4L	0.01	FEATURE, SINGLE BAND, 7/800					
N	XL-PL4K	0.01	FEATURE, SINGLE BAND, UHF					
N	XL-PL4J	0.01	FEATURE, SINGLE BAND, VHF					
For keyloader, see section 9								

For keyloader, see section 9.



XL-200P PORTABLES

Band: VHF, UHF, 700/800

Issued: 09/29/22

Product Code: XL



Midnight Black Partial Keypad



Black-Yellow Partial Keypad



Green Partial Keypad

The XL-200P portables are multi-application radios that can operate on the following systems:

ProVoice[™]

• P25 Trunking

Conventional

EDACS[®]

• P25 Conventional

All XL-200P orders must be placed through the Product Configurator. The following is for information only. Transceiver, Antenna, and Battery must be ordered for a complete operating radio package.

E/C	Model No.	List Price \$	Description
1. Tran	sceiver (Select Ke	eypad Type and Free	quency Range) (All models below include the P25 Conventional
Operatio	nal Mode Package)		
Partial K	eypad		
С	XL-PPM1M	2,945.00	PORTABLE, XL-200P, PARTIAL, MIDNT BLK, US
С	XL-PPM1Y	2,945.00	PORTABLE, XL-200P, PARTIAL, BLK-YEL, US
С	XL-PPM1P	2,945.00	PORTABLE, XL-200P, PART, PGRN, US
С	XL-PPM2M	2,945.00	PORTABLE, XL-200P, PART, MIDNT BLK, NRB Non-rebanded
			radios support frequencies up to 870 MHz
Frequen	cy Range		
NB	XL-PKGF1	1,600.00	FEATURE PACKAGE, ALL BANDS, V+U+7/800
NB	XL-PKGF2	1,100.00	FEATURE PACKAGE, DUAL BAND, VHF+UHF
NB	XL-PKGF3	1,100.00	FEATURE PACKAGE, DUAL BAND, VHF+7/800
NB	XL-PKGF4	1,100.00	FEATURE PACKAGE, DUAL BAND, UHF+7/800
N	XL-PL4L	0.01	FEATURE, SINGLE BAND, 7/800
N	XL-PL4K	0.01	FEATURE, SINGLE BAND, UHF
N	XL-PL4J	0.01	FEATURE, SINGLE BAND, VHF
		_	

For keyloader, see section 9.



Band: VHF, UHF, 700/800 Product Code: XL







Black-Yellow Partial Keypad



Issued: 09/29/22

Partial Keypad

The XL-200P portables are multi-application radios that can operate on the following systems:

ProVoice[™]

• P25 Trunking

• Conventional

• EDACS®

• P25 Conventional

All XL-200P orders must be placed through the Product Configurator. The following is for information only. Transceiver, Antenna, and Battery must be ordered for a complete operating radio package.

E/C	Model No.	List Price \$	Description			
	1. Transceiver (Select Keypad Type and Frequency Range) (All models below include the P25 Conventional Operational Mode Package)					
Partial Keypad						
С	XL-PPM2Y	2,945.00	PORTABLE, XL-200P, PART, BLK-YEL, NRB Non-rebanded radios support frequencies up to 870 MHz			

С	XL-PPM2P	2,945.00	PORTABLE, XL-200P, PART, PGRN, NRB Non-rebanded radios support frequencies up to 870 MHz
Frequency	Range		
NB	XL-PKGF1	1,600.00	FEATURE PACKAGE, ALL BANDS, V+U+7/800
NB	XL-PKGF2	1,100.00	FEATURE PACKAGE, DUAL BAND, VHF+UHF
NB	XL-PKGF3	1,100.00	FEATURE PACKAGE, DUAL BAND, VHF+7/800
NB	XL-PKGF4	1,100.00	FEATURE PACKAGE, DUAL BAND, UHF+7/800
N	XL-PL4L	0.01	FEATURE, SINGLE BAND, 7/800
N	XL-PL4K	0.01	FEATURE, SINGLE BAND, UHF
N	XL-PL4J	0.01	FEATURE, SINGLE BAND, VHF

For keyloader, see section 9.



XL-200P PORTABLES

Band: VHF, UHF, 700/800 Product Code: XL

Transceiver, Antenna, and Battery must be ordered for a complete operating radio package.

E/C	Model No.	List Price \$	Description			
2. Antenna (Select one)						
N	XL-NC5Z	110.00	ANTENNA, FLEX, HELICAL, 136-870 MHZ			
N	XL-NC8E	60.00	ANTENNA, WHIP, DUAL-BAND, UHF/700/800 MHZ			
N	XL-NC8D	45.00	ANTENNA, WHIP, 1/2 WAVE 762-870 MHZ			
N	XL-NC8F	40.00	ANTENNA, WHIP, 1/4 WAVE, 762-870 MHz			
	=		the radio to Immersible operation)			
N	XL-PKGMR	250.00	OPTION, IMMERSIBLE RADIO OPERATION (applies to any Operational Mode Feature Package)			
4. Opera	ational Mode Package	es*				
NB	XL-P25ED	2,200.00	FEATURE PACKAGE, P25 AND EDACS TRUNKING EDACS includes analog trunking, ProVoice™ digital trunking, Status Message, and Extended Addressing (EA). Supports 800 MHz 9600 Wideband for EDACS only. Does not support any form of EDACS on VHF/UHF			
NB	XL-PKGPT	1,600.00	FEATURE PACKAGE, P25 TRUNKING Includes Phase 1 Trunking and Status Message			
NB	XL-PKGED	1,600.00	FEATURE PACKAGE, EDACS TRUNKING Includes analog trunking, ProVoice™ digital trunking, and Extended Addressing (EA). Supports 800 MHz 9600 Wideband for EDACS only. Does not support any form of EDACS on VHF/UHF			
N	XL-LTE-NA-UG	1,550.00	UPGRDE KIT, XL-200P, LTE, NA MODEM Provides a kitted module for fielded radios manufactured after 2/2020. If installation at an L3Harris facility is desired, must include L3Harris labor for upgrade.			
N	XL-LTE-INTL-UG	1,550.00	UPGRDE KIT, XL-200P, LTE, INTL MODEM Provides a kitted module for fielded radios manufactured after 2/2020. If installation at an L3Harris facility is desired, must include L3Harris labor for upgrade.			
N	XL-LTE-NA-FACUG	1,750.00	FACUG KIT, XL-200P, LTE, NA MODEM Provides the parts and labor required for an L3Harris facility to perform the upgrade of an XL-200P manufactured after 02/2020 to the NA version of the Global Modem.			
N	XL-LTE-NA-LFACU(G 1,950.00	LEGACY FACUG KIT, XL-200P, LTE, NA MODEM Provides the parts and labor required for an L3Harris facility to perform the upgrade of a legacy XL-200P built between 02/2017 and 02/2020 to the NA version of the Global Modem.			

^{*}All Trunking Operational Mode Packages include Emergency, Dynamic Regroup, ProScan™, Priority System Scan, and 1024 systems/groups.



Band: VHF, UHF, 700/800 Product Code: XL

E/C	Model No.	List Price \$	Description				
4. Oper	4. Operational Mode Packages* (Cont'd)						
N	XL-LTE-FACUG	1,790.00	FACTORY UPGRDE, LTE NA MODEM Provides an LTE module installed in the replacement radio for the customer's returned radio manufactured between 9/2015 and 2/2017.				
N	XL-LTE-NA-LUG	1,800.00	LEGACY UPGRDE KIT, XL-200P, LTE, NA MODEM Provides a kitted module for fielded radios manufactured between 2/2017 and 2/2020. If installation at an L3Harris facility is desired, must include L3Harris labor for upgrade.				
N	XL-LTE-INTL-LUG	1,800.00	LEGACY UPGRDE KIT, XL-200P, LTE, INTL MODEM Provides a kitted module for fielded radios manufactured between 2/2017 and 2/2020. If installation at an L3Harris facility is desired, must include L3Harris labor for upgrade.				
N	XL-LTE-INTL-FAC	UG 1,750.00	FACUG KIT, XL-200P, LTE, INTL MODEM Provides the parts and labor required for an L3Harris facility to perform the upgrade of an XL-200P manufactured after 02/2020 to the INTL version of the Global Modem.				
N	XL-LTE-INTL-LFAC	:UG 1,950.00	LEGACY FACUG KIT, XL-200P, LTE, INTL MODEM Provides the parts and labor required for an L3Harris facility to perform the upgrade of a legacy XL-200P built between 02/2017 and 02/2020 to the INTL version of the Global Modem.				
N	BM-PKGCL-XL	365.00	APP, BEON XL RADIO FAMILY BeOn Client License enabling the LTE radio to provide PTT over LTE or WiFi networks. A BeOn Server is required to enable this option.				
N	XL-PL6A	365.00	FEATURE, MCPTT For MCPTT Client only. Requires subscription service and LTE modem for operation				

^{*}All Trunking Operational Mode Packages include Emergency, Dynamic Regroup, ProScan™, Priority System Scan, and 1024 systems/groups.

5. SIM Cards						
VN	XL-SV1V	10.00	BROADBAND, SIM CARD, VERIZON Removable Nano SIM that can be purchased separately and added to LTE-capable devices. A non-removable embedded SIM is included and added to LTE-capable radios manufactured after October 25, 2019			
VN	XL-SV1T	10.00	BROADBAND, SIM CARD, AT&T Removable Nano SIM that can be added through the product configurator			
VN	XL-SV1F	10.00	BROADBAND, SIM CARD, FIRSTNET Removable Nano SIM that can be added through the product configurator. Broadband Managed Services is not an option for FirstNet services. Please contact your cognizant AT&T consultant to activate devices on FirstNet.			
VN	XL-SV3K	10.00	BROADBAND, SIM CARD, FIRSTNET WHT			



Issued: 09/29/22

XL-200P PORTABLES

Band: VHF, UHF, 700/800 Product Code: XL

E/C	Model No.	List Price \$	Description
6. Devi	ce Management		
N	RE-XL002	60.00	DEVICE MGMT ANNUAL SUBSCRIPTION
7. Hazl	oc Options		
N	XL-PA4L XL-PA2A	260.00 225.00	BATT, LION, 4800, HI-CAP, HAZLOC RADIO C1D2 This option upgrades the radio to UL Class 1 Division 2 hazardous locations. It equips the radio with the necessary markings and a UL high-capacity battery. BATTERY, LION, 3100, HAZLOC RADIO C1D2, UL This option upgrades the radio to UL Class 1 Division 2 hazardous locations. It equips the radio with the necessary markings and a UL battery.
8. Encr	yption Options*		
N	XL-PL4U	0.01	FEATURE, SINGLE-KEY DES ENCRYPTION**
N	XL-PL9E	0.01	FEATURE, SINGLE-KEY AES ENCRYPTION**
N	XL-PL8Y	0.01	FEATURE, ENCRYPTION LITE***
N	XL-PL4D	250.00	FEATURE, DES-CFB
N	XL-PKG8F	750.00	FEATURE, 256-AES, 64-DES ENCRYPTION
*Orde	ring multi-key AFS	provides full P25 CAP (compliance

^{*}Ordering multi-key AES provides full P25 CAP compliance.

Option for AES Encrypted Radios

N XL-PL7J 1.00 FEATURE, FIPS 140-2 OPERATION LEVEL 1



^{**}Single-Key DES and Single-Key AES are available for P25 Conventional and P25 Trunked operation. Neither is available for EDACS operation.

^{***}Encryption Lite is standard on digital operational modes and is not available on EDACS. Encryption Lite must be selected in the Product Configurator.

Band: VHF, UHF, 700/800

Product Code: XL

E/C	Model No.	List Price \$	Description
9. Softv	vare Features		
Software	e Options		
N	XL-PL6B	350.00	FEATURE, ADVANCED SAFETY Suite of safety features designed around NFPA Standard features including two-action power off, ESM over-temperature alert, out-of-range indication, RSM failure detection, advanced battery management, Bluetooth paired indicator, and display backlight customization
N	XL-PL4E	250.00	FEATURE, CONVENTIONAL VOTE SCAN
N	XL-PL8R	125.00	FEATURE, RF SAFE When option is enabled, the radio is always in RF Safe mode (0.1W) and is locked at 0.1W power
N	XL-PL9V	125.00	FEATURE, USER SAFETY TO ICS
N	XL-FW2X	0.01	OPERATION, LOAD NIFOG PERSONALITY
P25 Sof	tware Options		
N	XL-PL5L	625.00	FEATURE, P25 OTAR (OVER-THE-AIR-REKEYING)
N	XL-PL9L	650.00	FEATURE, HIGH VELOCITY DATA TDMA
NB	XL-PKGPD	350.00	FEATURE PACKAGE, P25 DATA Includes MDT and Radio TextLink
N	XL-PL9N	325.00	FEATURE, TDMA CC
N	XL-PL5K	350.00	FEATURE, ProFile™ OTAP OVER-THE-AIR PRGM
N	XL-PL9K	300.00	FEATURE, VIDA ID
N	XL-PL4F	250.00	FEATURE, P25 PHASE 2, TDMA
N	XL-PL8N	300.00	FEATURE, IN-BAND GPS
N	XL-PL9F	275.00	FEATURE, P25C FALLBACK/MS FAILSOFT Required for Motorola customers using P25C Failsoft on a Motorola System. This feature is not needed for L3Harris-only systems
N	XL-PL9G	275.00	FEATURE, 3000 ALIASES When feature is enabled, users can write all 3000 configured aliases to the radio without incident. When feature is not enabled, users will only be able to use the I-Call list of 255 entries maximum
N	XL-PL9H	175.00	FEATURE, 250 ZONES Enable this feature if planning to configure radio with more than 50 zones. RPM2 can configure up to 250 zones; however, radio will only store the first 50 if this feature is not enabled.
N	XL-PL8M	175.00	FEATURE, EDATA
N	XL-LLA	125.00	FEATURE, LINK LAYER AUTHENTICATION
N	XL-SP2V	0.01	FEATURE, FEDERAL/INTERNATIONAL STANDARD This feature can only be configured for customers that are NOT FCC regulated such as Federal (NTIA) and International customers



Issued: 09/29/22

Description

XL-200P PORTABLES

Model No.

List Price \$

Band: VHF, UHF, 700/800 Product Code: XL

E/C

Ν

N N

Ν

XL-CH4W

XL-PS9X

XL-CH5T

XL-CH5U

10. Battery (Select one)			
greate not red the ba	r than 9 months, ship commended because ttery. Batteries that h	ping batteries sepa the chemicals in th ave been stored fo	batteries near deployment is advised. For deployment schedules arately, at a later date, is recommended. Storing battery packs is ne battery degrade over time and this affects the functionality of or longer than their warranty period (12 months) may become non-3Harris battery warranty.
N N	XL-PA4K XL-PA4M	175.00 205.00	BATTERY, LI-ION, HI-CAPACITY, 4800 MAH BATTERY, LI-ION, HI-CAPACITY, 4800 MAH, C1D2 For use as a spare UL C1D2 high-capacity battery with XL-PA4L. Ordering this UL battery for use with a non-HazLoc radio does not produce a HazLoc radio
N	XL-PA3V	150.00	BATTERY, LI-ION, 3100 MAH
N	XL-PA5C	200.00	BATTERY, LI-ION, 3100 MAH, UL, C1D1
N	XL-PA3X	175.00	BATTERY, LI-ION, 3100 MAH, UL For use as a spare battery with UL C1D2 radio option XL-PA2A. Ordering this UL battery for use with a non-HazLoc radio does not produce a HazLoc radio
11. Cl	hargers		
Rapid	Chargers		
N	XL-CH6F	245.00	CHARGER, DESKTOP, 2-BAY, LI BAT, XL-200
N	XL-CH5L	245.00	CHARGER, DESKTOP, 2-BAY, XL-200P
N	XL-CH6A	200.00	CHARGER, 1-BAY
N	XL-CH4Z	15.00	KIT, RSM HANGER, 1-BAY DESK CHARGER
N	XL-CH4Y	10.00	KIT, GANG PLATE, 1-BAY DESK CHARGER
N N	XL-CH5A XL-CH5B	895.00 215.00	CHARGER, 6-BAY WALL MOUNT KIT, CHARGER, 6-BAY, XL-200P
N	XL-CH6G	925.00	CHARGER, DESKTOP, 6-BAY, XTRM, XL-200
S	AT6085A	895.00	CHARGER, 12 BAY, LITHIUM, XL Charges batteries only. Does not charge radios with batteries attached
Vehicular Chargers			

CHARGER, VC4000

mAh) batteries.

mAh) batteries.

POWER ADAPTER KIT, VC4000 CHARGER

ENH VEH CHGR, XL GLOBAL LTE, STANDARD For use with all XL-200P Global LTE portables using standard capacity (3100

ENH VEH CHGR, XL GLOBAL LTE, HIGH CAP For use with

all XL-200P Global LTE portables using high capacity (4800

200.00

1,499.00

1,499.00

35.00



Band: VHF, UHF, 700/800

Product Code: XL

E/C	Model No.	List Price \$	Description
11. Cha	rgers (Cont'd)		
Vehicula	ar Chargers (Cont	'd)	
N	XL-CH5M	1,499.00	ENH VEH CHGR, XL, STANDARD For use with standard or Verizon LTE-equipped XL portables using standard capacity (3100 mAh) batteries.
N	XL-CH5N	1,499.00	ENH VEH CHGR, XL, HIGH CAPACITY For use with standard or Verizon LTE-equipped XL portables using high capacity (4800 mAh) batteries.
N	XL-CH5R	1,499.00	ENH VEH CHGR, XL, HAZLOC For use with UL C1D1 rated XL portables using the L3Harris UL C1D1 rated HazLoc battery.
N N	XL-CH6H XL-AE2X	250.00 235.00	VEHICULAR CHARGER, XTRM, XL-200 MICROPHONE, BOOM, EVC, XL-200
12. Aud	lio Accessories		
N	XL-CJ4B	225.00	ADAPTER, 6-PIN HIROSE, EXT CABLE
N	XL-AE1S	179.00	BLUETOOTH, COVERT, EARPIECE/MIC/PTT
Speaker	· Microphones		
N	XL-AE2W	399.00	SPEAKER MIC, 500F, XL-200P For use with all XL-200P portables, including UL C1D2 and UL C1D1 Hazardous Location rated
N	XL-AE2J	300.00	MICROPHONE, ANTENNA SPEAKER, EMRG, 25.6 IN
N	XL-AE1V	299.00	SPEAKER MIC, WIRELESS, BLUETOOTH, ADVANCED
N	XL-AE2T	299.00	SPEAKER MIC, WIRELESS, BLUETOOTH, ADV, ANZ For use in Australia and New Zealand
N	XL-AE4B	225.00	SPEAKER MICROPHONE, EMERG BUTTON
N	XL-AE9N	195.00	SPEAKER MICROPHONE
N	XL-AE2V	190.00	SPEAKER MIC, REVO NC2, C1D2 Features passive noise cancellation, IP-68 immersion, 360-degree clothing clip, 2.5mm earphone jack, PTT/emergency buttons, and Hi/Lo volume slider switch. UL C1D2 HazLoc rating for use with UL C1D2 rated XL portables
N	XL-AE1K	65.00	EARPHONE, SPEAKER MIC, RIGHT ANGLE, 2.5MM Includes the cable with 2.5 mm plug, transducer, acoustic tube, and earpiece
N	XL-AE3Z	65.00	EARPHONE, LAPEL MICROPHONE For use with Speaker Mics that have an earphone jack



Issued: 09/29/22

XL-200P PORTABLES

Band: VHF, UHF, 700/800 Product Code: XL

E/C	Model No.	List Price \$	Description
12. Aud	io Accessories (C	ont'd)	
Surveilla	ance Accessories		
N	XL-AE1L	825.00	SKULL MIC, W/BODY PTT & EARCUP
N	XL-AE1M	650.00	THROAT MIC, W/ACOUSTIC TUBE, BODY & RING PTT
N	XL-AE1N	600.00	THROAT MIC, W/ACOUSTIC TUBE & BODY PTT
	ature Remote Cor		
The follo	wing subminiature	·	proved for use in hazardous atmospheres.
N	XL-AE6H	215.00	MICROPHONE, MINI-LAPEL, 3-WIRE, BLACK
N	XL-AE6G	215.00	MICROPHONE, PALM, 2-WIRE, BLACK
N	XL-AE6M	215.00	MICROPHONE, PALM, 2-WIRE, BEIGE
Headset	S		
N	XL-AE2A	650.00	HEADSET, IN-EAR, BOOM MIC, IN-LINE PTT
N	XL-AE2B	650.00	HEADSET, LTWT, OTH, SINGLE EAR, IN-LINE PTT
N	XL-AE2C	650.00	HEADSET, LTWT, BTH, DUAL EAR, IN-LINE PTT
N	XL-AE2D	650.00	HEADSET, LTWT, BTH, DUAL EAR, PIGTAIL PTT
N	XL-AE2E	650.00	HEADSET, LTWT, BTH, DUAL IN-EAR, IN-LINE PTT
N	XL-AE2F	650.00	HEADSET, LTWT, BTH, DUAL IN-EAR, PIGTAIL PTT
N	XL-AE1H	650.00	HEADSET, TACTICAL, BOOM MIC, EARPIECE, W/PTT
N	XL-AE1P	600.00	HEADSET, HEAVY DUTY, BTH, W/PTT
N	XL-AE1R	600.00	HEADSET, HEAVY DUTY, OTH, W/PTT
	ying Accessories	(0.00	DELT LOOP LEATUED DREMIUM
N	XL-HC4A	60.00	BELT LOOP, LEATHER, PREMIUM
N	XL-HC3J	55.00	STRAP, LEATHER
N N	XL-HC3L XL-HC3K	30.00	BELT CLIP, METAL STRAP, NYLON
		20.00	STRAF, NTLON
Standar		400.00	CASE LEATUED DUVIDAN DELTI COD D CHATVEL C L.
N	XL-HC4Y	120.00	CASE, LEATHER, BLK HDW, BELT LOOP, D-SWIVEL Can be used with all XL portable radio and battery combinations that do not include the XL high capacity battery. Case contains no reflective surfaces
N	XL-HC4W	120.00	CASE, LEATHER, BELT LOOP, D-SWIVEL Can be used with all XL portable radio and battery combinations that do not include the XL high capacity battery
N	XL-HC4V	100.00	CASE, LEATHER, W/ BELT LOOP, BLK HDW Can be used with all XL portable radio and battery combinations that do not include the XL high capacity battery. Case contains no reflective surfaces
N	XL-HC6Y	65.00	CASE, LEATHER, 2.5 IN BELT LOOP, DSWIVEL, HCB For use with any XL portable radio when paired with its corresponding high capacity battery (4800 mAh)



Band: VHF, UHF, 700/800 Product Code: XL

E/C	Model No.	List Price \$	Description
	ying Accessories (Cont'd)	
	d Cases (Cont'd)		
N	XL-HC6Z	55.00	CASE, LEATHER, 3 IN BELT LOOP, HCB For use with any XL portable radio when paired with its corresponding high capacity battery (4800 mAh)
N	XL-HC4Z	60.00	CASE, LEATHER, 2.5" BELT LOOP, D-SWIVEL For use with any XL portable radio when paired with its corresponding standard capacity battery (3100 mAh)
N	XL-HC6A	50.00	CASE, LEATHER, 3" BELT LOOP For use with any XL portable radio when paired with its corresponding standard capacity battery (3100 mAh)
N	XL-HC4X	80.00	CASE, NYLON, BLK HDW, BELT LOOP, D-SWIVEL Can be used with all XL portable radio and battery combinations that do not include the XL high capacity battery. Case contains no reflective surfaces
N	XL-HC4U	80.00	CASE, NYLON, BLACK, BELT LOOP, D-SWIVEL Can be used with all XL portable radio and battery combinations that do not include the XL high capacity battery
N	XL-HC4T	75.00	CASE, NYLON, BLACK, MOLLE STRAP Can be used with all XL portable radio and battery combinations. Case contains no reflective surfaces
N	XL-HC7W	75.00	CASE, NYLON, TAN, MOLLE STRAP Can be used with all XL portable radio and battery combinations
Premiur	n Cases		
N	XL-HC4R	200.00	CASE, LEATHER, PREMIUM, SHOULDER STRAP, LTE Only for use with XL portables that have the LTE option installed and using standard or UL CID2 batteries (XL-PA3V and XL-PA3X)
N	XL-HC7T	195.00	KIT, CASE, LTHR, NO D-POST, W/RINGS, SSTRAP, PREM Only for use with XL portables that do not have the LTE option installed and using the standard or UL CID2 batteries (XL-PA3V and XL-PA3X)
N	XL-HC4P	175.00	CASE, LEATHER, PREM, BELT LOOP, D-SWIVEL, LTE Only for use with XL portables that have the LTE option installed and using standard or UL CID2 batteries (XL-PA3V and XL-PA3X)
N	XL-HC4L	170.00	KIT, CASE, LTHER, W/DPOST, W/RNGS, PREM Only for use with XL portables that do not have the LTE option installed and using standard or UL CID2 batteries (XL-PA3V and XL-PA3X)



Issued: 09/29/22

XL-200P PORTABLES

Band: VHF, UHF, 700/800 Product Code: XL

E/C	Model No.	List Price \$	Description	
13. Carry	ing Accessories (Co	ont'd)		
Premium Cases (Cont'd)				
N	XL-HC7S	155.00	CASE, LTHR, NO D-POST, W/RINGS, PREMIUM Only for use with XL portables that do not have the LTE option installed and using the standard or UL CID2 batteries (XL-PA3V and XL-PA3X)	
N	XL-HC4K	145.00	KIT, CASE, LEATHER, W/DPOST, PREM Only for use with XL portables that do not have the LTE option installed and using standard or UL CID2 batteries (XL-PA3V and XL-PA3X)	
14. Misco	ellaneous			
Knob Kit				
S	14035-1948-30	25.00	KIT, GLOVE FRIENDLY KNOB COVER – VOL&CHAN	
Connecto	ors			
N	XL-ZN7V	10.00	COVER, SIDE CONNECTOR, XL-200P	
Cables				
N	XL-CJ4A	230.00	CABLE, DATA INTERFACE	
N	XL-CJ3A	170.00	CABLE, USB, PROGRAMMING	
N	XL-CJ3B	170.00	CABLE, KVL, KEY LOADING	
S	14035-6100-A1	170.00	KFD CABLE, TIA ADAPTER Enables loading of encryption keys from the Tait KFD to an XL portable	
Warranty				
N	XL-Y1EWP	100.00	SERVICE ASSIST, EXT WARRANTY 1YR, XL200P	
N	XL-Y2EWP	150.00	SERVICE ASSIST, EXT WARRANTY 2YR, XL200P	
N	XL-Y3EWP	200.00	SERVICE ASSIST, EXT WARRANTY 3YR, XL200P	
Australia	n C-Tick Certification	on		
N	XL-CERT1	0.01	OPTION, C-TICK CERTIFICATION	
Manuals				
V	MM200XL	65.00	MANUAL, MAINT, XL SERIES	
V	MM100BN	35.00	MANUAL, USER, BEON CLIENT	



This page intentionally blank



XL-185P PORTABLES

Band: VHF, UHF, 700/800/900

Product Code: XS

Issued: 09/29/22



The XL-185P portables are multi-application radios that can operate on the following systems:

ProVoice[™]

• P25 Trunking

Conventional

EDACS[®]

• P25 Conventional

All XL-185P orders must be placed through the Product Configurator. The following is for information only. Transceiver, Antenna, and Battery must be ordered for a complete operating radio package.

Transcei	Transceiver, Antenna, and Battery must be ordered for a complete operating radio package.				
E/C	Model No.	ist Price \$	Description		
1. Transo	eiver (Select Keypac	Type) (All mode	els below include the P25 Conventional Operational Mode Package)		
Full Keypa	d Multi-Band				
С	XS-PFM9M-NA*	2,455.00	PORTABLE, XL-185P, 7/8/9, FKP, BLK, US, NA		
С	XS-PFS1M-NA*	2,455.00	PORTABLE, XL-185P, 7/8, FKP, BLK, US, NA		
С	XS-PFSVM-NA*	2,455.00	PORTABLE, XL-185P, VHF, FKP, BLK, NA		
С	XS-PFSUM-NA*	2,455.00	PORTABLE, XL-185P, UHF, FKP, BLK, NA		
С	XS-PFS2M-NA*	2,455.00	PORTABLE, XL-185P, 7/8, FKP, BLK, NRB, NA		
			Non-rebanded radios support frequencies up to 870 MHz		
С	XS-PFS2M-INTL*	2,455.00	PORTABLE, XL-185P, 7/8, FKP, BLK, NRB, INTL		
			Non-rebanded radios support frequencies up to 870 MHz		
*WARNING		· ·	ide LTE operation, all -NA or -INTL model radios MUST also have the		
	XS-PL8T, LTE Operati	on feature bit, sel	ected.		
N	XS-PL8T	1,200.00	FEATURE, LTE		
Frequency	Band Options for Mult	-Band Radios			
N	XS-PL4J	0.01	FEATURE, SINGLE BAND VHF		
N	XS-PL4K	0.01	FEATURE, SINGLE BAND UHF		
N	XS-PL4L	0.01	FEATURE, SINGLE BAND, 7/800		
N	XS-PL9D	0.01	FEATURE, SINGLE BAND, 900		
NB	XS-PKGF5	1,100.00	FEATURE PACKAGE, DUAL BAND, 7/800 + 900		
Fan karda	- d- u 0				

For keyloader, see section 9.



Band: VHF, UHF, 700/800/900

Product Code: XS



The XL-185P portables are multi-application radios that can operate on the following systems:

ProVoice[™]

• P25 Trunking

Conventional

Issued: 09/29/22

• EDACS°

P25 Conventional

All XL-185P orders must be placed through the Product Configurator. The following is for information only. Transceiver, Antenna, and Battery must be ordered for a complete operating radio package.

Transceiver, Antenna, and Battery must be ordered for a complete operating radio package.				
E/C	Model No.	List Price \$	Description	
1. Tran	sceiver (Select Keyp	ad Type) (All mo	dels below include the P25 Conventional Operational Mode Package)	
Full Key	pad Multi-Band			
С	XS-PFM9Y-NA*	2,455.00	PORTABLE, XL-185P, 7/8/9, FKP, YEL, US, NA	
С	XS-PFS1Y-NA*	2,455.00	PORTABLE, XL-185P, 7/8, FKP, YEL, US, NA	
С	XS-PFSVY-NA*	2,455.00	PORTABLE, XL-185P, VHF, FKP, YEL, NA	
С	XS-PFSUY-NA*	2,455.00	PORTABLE, XL-185P, UHF, FKP, YEL, NA	
С	XS-PFS2Y-NA*	2,455.00	PORTABLE, XL-185P, 7/8, FKP, YEL, NRB, NA	
			Non-rebanded radios support frequencies up to 870 MHz	
С	XS-PFS2Y-INTL*	2,455.00	PORTABLE, XL-185P, 7/8, FKP, YEL, NRB, INTL	
			Non-rebanded radios support frequencies up to 870 MHz	
*WARNI		·	ovide LTE operation, all -NA or -INTL model radios MUST also have the	
	XS-PL8T, LTE Oper	ation feature bit, s	elected.	
N	XS-PL8T	1,200.00	FEATURE, LTE	
Frequen	cy Band Options for Mu	ulti-Band Radios		
N	XS-PL4J	0.01	FEATURE, SINGLE BAND VHF	
N	XS-PL4K	0.01	FEATURE, SINGLE BAND UHF	
N	XS-PL4L	0.01	FEATURE, SINGLE BAND, 7/800	
N	XS-PL9D	0.01	FEATURE, SINGLE BAND, 900	
NB	XS-PKGF5	1,100.00	FEATURE PACKAGE, DUAL BAND, 7/800 + 900	
Ear kov	landar con costion (

For keyloader, see section 9.



Band: VHF, UHF, 700/800/900

Product Code: XS



The XL-185P portables are multi-application radios that can operate on the following systems:

ProVoice[™]

• P25 Trunking

Conventional

EDACS[®]

• P25 Conventional

All XL-185P orders must be placed through the Product Configurator. The following is for information only. Transceiver, Antenna, and Battery must be ordered for a complete operating radio package.

Transcei	Transceiver, Antenna, and Battery must be ordered for a complete operating radio package.				
E/C	Model No.	List Price \$	Description		
1. Transc	eiver (Select Keypa	d Type) (All mode	els below include the P25 Conventional Operational Mode Package)		
Full Keypa	d Multi-Band				
С	XS-PFM9P-NA*	2,455.00	PORTABLE, XL-185P, 7/8/9, FKP, PGRN, US, NA		
С	XS-PFS1P-NA*	2,455.00	PORTABLE, XL-185P, 7/8, FKP, PGRN, US, NA		
С	XS-PFSVP-NA*	2,455.00	PORTABLE, XL-185P, VHF, FKP, PGRN, NA		
С	XS-PFSUP-NA*	2,455.00	PORTABLE, XL-185P, UHF, FKP, PGRN, NA		
С	XS-PFS2P-NA*	2,455.00	PORTABLE, XL-185P, 7/8, FKP, PGRN, NRB, NA		
			Non-rebanded radios support frequencies up to 870 MHz		
С	XS-PFS2P-INTL*	2,455.00	PORTABLE, XL-185P, 7/8, FKP, PGRN, NRB, INTL		
			Non-rebanded radios support frequencies up to 870 MHz		
*WARNING			ide LTE operation, all -NA or -INTL model radios MUST also have the		
	XS-PL8T, LTE Opera	tion feature bit, sel	ected.		
N	XS-PL8T	1,200.00	FEATURE, LTE		
Frequency	Band Options for Mul	ti-Band Radios			
N	XS-PL4J	0.01	FEATURE, SINGLE BAND VHF		
N	XS-PL4K	0.01	FEATURE, SINGLE BAND UHF		
N	XS-PL4L	0.01	FEATURE, SINGLE BAND, 7/800		
N	XS-PL9D	0.01	FEATURE, SINGLE BAND, 900		
NB	XS-PKGF5	1,100.00	FEATURE PACKAGE, DUAL BAND, 7/800 + 900		

For keyloader, see section 9.



Band: VHF, UHF, 700/800/900

Product Code: XS







Issued: 09/29/22

Black Partial Keypad

Partial Keypad

Green Partial Keypad

The XL-185P portables are multi-application radios that can operate on the following systems:

ProVoice[™]

• P25 Trunking

Conventional

• EDACS°

• P25 Conventional

All XL-185P orders must be placed through the Product Configurator. The following is for information only.

Transceiver, Antenna, and Battery must be ordered for a complete operating radio package.

Transce	Transceiver, Antenna, and Battery must be ordered for a complete operating radio package.				
E/C	Model No.	List Price \$	Description		
1. Trans	sceiver (Select Keypa	ad Type) (All mo	dels below include the P25 Conventional Operational Mode Package)		
Partial Ke	eypad Multi-Band				
С	XS-PPM9M-NA*	2,235.00	PORTABLE, XL-185P, 7/8/9, PKP, BLK, US, NA		
С	XS-PPS1M-NA*	2,235.00	PORTABLE, XL-185P, 7/8, PKP, BLK, US, NA		
С	XS-PPSVM-NA*	2,235.00	PORTABLE, XL-185P, VHF, PKP, BLK NA		
С	XS-PPSUM-NA*	2,235.00	PORTABLE, XL-185P, UHF, PKP, BLK, NA		
С	XS-PPS2M-NA*	2,235.00	PORTABLE, XL-185P, 7/8, PKP, BLK, NRB, NA		
			Non-rebanded radios support frequencies up to 870 MHz		
С	XS-PPS2M-INTL*	2,235.00	PORTABLE, XL-185P, 7/8, PKP, BLK, NRB, INTL		
			Non-rebanded radios support frequencies up to 870 MHz		
*WARNIN	NG: Effective Feb 15, 20	022, in order to pr	ovide LTE operation, all -NA or -INTL model radios MUST also have the		
	XS-PL8T, LTE Opera	ation feature bit, s	elected.		
N	XS-PL8T	1,200.00	FEATURE, LTE		

N	XS-PL8T	1,200.00	FEATURE, LTE
Frequency	Band Options for Multi	-Band Radios	
N	XS-PL4J	0.01	FEATURE, SINGLE BAND VHF
N	XS-PL4K	0.01	FEATURE, SINGLE BAND UHF
N	XS-PL4L	0.01	FEATURE, SINGLE BAND, 7/800
N	XS-PL9D	0.01	FEATURE, SINGLE BAND, 900
NB	XS-PKGF5	1,100.00	FEATURE PACKAGE, DUAL BAND, 7/800 + 900

For keyloader, see section 9.



Band: VHF, UHF, 700/800/900

Product Code: XS

Issued: 09/29/22







Partial Keypad

Partial Keypad

Partial Keypad

The XL-185P portables are multi-application radios that can operate on the following systems:

ProVoice[™]

• P25 Trunking

• Conventional

• EDACS®

• P25 Conventional

All XL-185P orders must be placed through the Product Configurator. The following is for information only. Transceiver, Antenna, and Battery must be ordered for a complete operating radio package.

		=	
E/C	Model No.	List Price \$	Description
1. Tra	nsceiver (Select Keypa	ad Type) (All mo	dels below include the P25 Conventional Operational Mode Package)
Partial	Keypad Multi-Band		
С	XS-PPM9Y-NA*	2,235.00	PORTABLE, XL-185P, 7/8/9, PKP, YEL, US, NA
С	XS-PPS1Y-NA*	2,235.00	PORTABLE, XL-185P, 7/8, PKP, YEL, US, NA
С	XS-PPSVY-NA*	2,235.00	PORTABLE, XL-185P, VHF, PKP, YEL, NA
С	XS-PPSUY-NA*	2,235.00	PORTABLE, XL-185P, UHF, PKP, YEL, NA
С	XS-PPS2Y-NA*	2,235.00	PORTABLE, XL-185P, 7/8, PKP, YEL, NRB, NA
			Non-rebanded radios support frequencies up to 870 MHz
С	XS-PPS2Y-INTL*	2,235.00	PORTABLE, XL-185P, 7/8, PKP, YEL, NRB, INTL
			Non-rebanded radios support frequencies up to 870 MHz

*WARNING: Effective Feb 15, 2022, in order to provide LTE operation, all -NA or -INTL model radios MUST also have the XS-PL8T, LTE Operation feature bit, selected.

N	XS-PL8T	1,200.00	FEATURE, LTE
Frequenc	cy Band Options	for Multi-Band Radios	
N	XS-PL4J	0.01	FEATURE, SINGLE BAND VHF
N	XS-PL4K	0.01	FEATURE, SINGLE BAND UHF
N	XS-PL4L	0.01	FEATURE, SINGLE BAND, 7/800
N	XS-PL9D	0.01	FEATURE, SINGLE BAND, 900
NB	XS-PKGF5	1,100.00	FEATURE PACKAGE, DUAL BAND, 7/800 + 900

For keyloader, see section 9.



Band: VHF, UHF, 700/800/900

Product Code: XS







Issued: 09/29/22

Partial Keypad

Partial Keypad

Green Partial Keypad

The XL-185P portables are multi-application radios that can operate on the following systems:

ProVoice[™]

• P25 Trunking

Conventional

• EDACS°

• P25 Conventional

All XL-185P orders must be placed through the Product Configurator. The following is for information only. Transceiver, Antenna, and Battery must be ordered for a complete operating radio package.

E/C	Model No.	List Price \$	Description
1. Tran	sceiver (Select Keyp	ad Type) (All mo	dels below include the P25 Conventional Operational Mode Package)
Partial k	Keypad Multi-Band		
С	XS-PPM9P-NA*	2,235.00	PORTABLE, XL-185P, 7/8/9, PKP, PGRN, US, NA
С	XS-PPS1P-NA*	2,235.00	PORTABLE, XL-185P, 7/8, PKP, PGRN, US, NA
С	XS-PPSVP-NA*	2,235.00	PORTABLE, XL-185P, VHF, PKP, PGRN NA
С	XS-PPSUP-NA*	2,235.00	PORTABLE, XL-185P, UHF, PKP, PGRN, NA
С	XS-PPS2P-NA*	2,235.00	PORTABLE, XL-185P, 7/8, PKP, PGRN, NRB, NA
			Non-rebanded radios support frequencies up to 870 MHz
С	XS-PPS2P-INTL*	2,235.00	PORTABLE, XL-185P, 7/8, PKP, PGRN, NRB, INTL
			Non-rebanded radios support frequencies up to 870 MHz

***WARNING**: Effective Feb 15, 2022, in order to provide LTE operation, all -NA or -INTL model radios MUST also have the XS-PL8T, LTE Operation feature bit, selected.

N	XS-PL8T	1,200.00	FEATURE, LTE
Frequency	Band Options for Mul	ti-Band Radios	
N	XS-PL4J	0.01	FEATURE, SINGLE BAND VHF
N	XS-PL4K	0.01	FEATURE, SINGLE BAND UHF
N	XS-PL4L	0.01	FEATURE, SINGLE BAND, 7/800
N	XS-PL9D	0.01	FEATURE, SINGLE BAND, 900
NB	XS-PKGF5	1,100.00	FEATURE PACKAGE, DUAL BAND, 7/800 + 900

For keyloader, see section 9.



Band: VHF, UHF, 700/800/900

Product Code: XS



The XL-185P portables are multi-application radios that can operate on the following systems:

ProVoice[™]

• P25 Trunking

Conventional

EDACS[®]

• P25 Conventional

All XL-185P orders must be placed through the Product Configurator. The following is for information only. Transceiver, Antenna, and Battery must be ordered for a complete operating radio package.

Transco	Transcerver, Arteening, and Battery mast be ordered for a complete operating radio package.						
E/C	Model No.	List Price \$	Description				
1. Trans	1. Transceiver (Select Keypad Type) (All models below include the P25 Conventional Operational Mode Package)						
Full Keyp	ad Single Band						
С	XS-PFS1M-C1D1	2,835.00	PORTABLE, XL-185P, 7/800, FKP, BLK, US, C1D1				
С	XS-PFS1Y-C1D1	2,835.00	PORTABLE, XL-185P, 7/800, FKP, YEL, US, C1D1				
С	XS-PFS1P-C1D1	2,835.00	PORTABLE, XL-185P, 7/800, FKP, PGRN, US, C1D1				
С	XS-PFS2M-C1D1	2,835.00	PORTABLE, XL-185P, 7/800, FKP, BLK NRB, C1D1				
			Non-rebanded radios support frequencies up to 870 MHz				
С	XS-PFS2Y-C1D1	2,835.00	PORTABLE, XL-185P, 7/800, FKP, YEL, NRB, C1D1				
			Non-rebanded radios support frequencies up to 870 MHz				
С	XS-PFS2P-C1D1	2,835.00	PORTABLE, XL-185P, 7/800, FKP, PGRN, NRB, C1D1				
			Non-rebanded radios support frequencies up to 870 MHz				
С	XS-PFSVM-C1D1	2,835.00	PORTABLE, XL-185P, VHF, FKP, BLK, C1D1				
С	XS-PFSVY-C1D1	2,835.00	PORTABLE, XL-185P, VHF, FKP, YEL, C1D1				
С	XS-PFSVP-C1D1	2,835.00	PORTABLE, XL-185P, VHF, FKP, PGRN, C1D1				
For keylo	For keyloader, see section 9.						



Band: VHF, UHF, 700/800/900

Product Code: XS



Black Full Keypad



Yellow Full Keypad



Issued: 09/29/22

Green Full Keypad

The XL-185P portables are multi-application radios that can operate on the following systems:

ProVoice[™]

P25 Trunking

Conventional

EDACS[®]

P25 Conventional

All XL-185P orders must be placed through the Product Configurator. The following is for information only. Transceiver, Antenna, and Battery must be ordered for a complete operating radio package.

	,	,	S	
E/C	Model No.	List Price \$	Description	

1. Transceiver (Select Keypad Type) (All models below include the P25 Conventional Operational Mode Package)

Full Keypad Single Band

С	XS-PFSUM-C1D1	2,835.00	PORTABLE, XL-185P, UHF, FKP, BLK, C1D1
С	XS-PFSUY-C1D1	2,835.00	PORTABLE, XL-185P, UHF, FKP, YEL, C1D1
С	XS-PFSUP-C1D1	2,835.00	PORTABLE, XL-185P, UHF, FKP, PGRN, C1D1

For keyloader, see section 9.



Band: VHF, UHF, 700/800/900

Product Code: XS

Issued: 09/29/22



The XL-185P portables are multi-application radios that can operate on the following systems:

ProVoice[™]

• P25 Trunking

Conventional

EDACS[®]

• P25 Conventional

All XL-185P orders must be placed through the Product Configurator. The following is for information only. Transceiver, Antenna, and Battery must be ordered for a complete operating radio package.

	, , , , , , , , , , , , , , , , , , , ,	,	S. C.			
E/C	Model No.	List Price \$	Description			
1. Tran	1. Transceiver (Select Keypad Type) (All models below include the P25 Conventional Operational Mode Package)					
Full Key	pad Multi-Band					
С	XS-PFM9M	2,455.00	PORTABLE, XL-185P, 7/8/900, FKP, BLK, US			
С	XS-PFM9Y	2,455.00	PORTABLE, XL-185P, 7/8/900, FKP, YEL, US			
С	XS-PFM9P	2,455.00	PORTABLE, XL-185P, 7/8/900, FKP, PGRN, US			
Frequen	cy Band Options for	r Multi-Band Radios				
N	XS-PL4J	0.01	FEATURE, SINGLE BAND VHF			
N	XS-PL4K	0.01	FEATURE, SINGLE BAND UHF			
N	XS-PL4L	0.01	FEATURE, SINGLE BAND, 7/800			
N	XS-PL9D	0.01	FEATURE, SINGLE BAND, 900			
NB	XS-PKGF5	1,100.00	FEATURE PACKAGE, DUAL BAND, 7/800 + 900			
For key	For keyloader, see section 9					

For keyloader, see section 9.



Band: VHF, UHF, 700/800/900

Product Code: XS







Issued: 09/29/22

Black Partial Keypad

Partial Keypad

Green Partial Keypad

The XL-185P portables are multi-application radios that can operate on the following systems:

ProVoice[™]

P25 Trunking

Conventional

• EDACS°

• P25 Conventional

All XL-185P orders must be placed through the Product Configurator. The following is for information only. Transceiver, Antenna, and Battery must be ordered for a complete operating radio package.

		•					
E/C	Model No.	List Price \$	Description				
1. Trans	1. Transceiver (Select Keypad Type) (All models below include the P25 Conventional Operational Mode Package)						
Partial K	eypad Multi-Band						
С	XS-PPM9M	2,235.00	PORTABLE, XL-185P, 7/8/900, PKP, BLK, US				
С	XS-PPM9Y	2,235.00	PORTABLE, XL-185P, 7/8/900, PKP, YEL, US				
С	XS-PPM9P	2,235.00	PORTABLE, XL-185P, 7/8/900, PKP, PGRN, US				
Frequen	Frequency Band Options for Multi-Band Radios						
N	XS-PL4J	0.01	FEATURE, SINGLE BAND VHF				
N	XS-PL4K	0.01	FEATURE, SINGLE BAND UHF				
N	XS-PL4L	0.01	FEATURE, SINGLE BAND, 7/800				
N	XS-PL9D	0.01	FEATURE, SINGLE BAND, 900				
NB	XS-PKGF5	1,100.00	FEATURE PACKAGE, DUAL BAND, 7/800 + 900				
For kevl	loader, see sectio	n 9.					

roi keyloadei, see section 9.



Band: VHF, UHF, 700/800/900

Product Code: XS

Issued: 09/29/22



The XL-185P portables are multi-application radios that can operate on the following systems:

ProVoice[™]

• P25 Trunking

Conventional

EDACS®

• P25 Conventional

All XL-185P orders must be placed through the Product Configurator. The following is for information only. Transceiver, Antenna, and Battery must be ordered for a complete operating radio package.

	,	,	S. C.			
E/C	Model No.	List Price \$	Description			
1. Trar	1. Transceiver (Select Keypad Type) (All models below include the P25 Conventional Operational Mode Package)					
Full Key	pad Single Band					
С	XS-PFS1M	2,455.00	PORTABLE, XL-185P, 7/800 MHZ, FKP, BLK, US			
С	XS-PFS1Y	2,455.00	PORTABLE, XL-185P, 7/800 MHZ, FKP, YEL, US			
С	XS-PFS1P	2,455.00	PORTABLE, XL-185P, 7/800, FKP, PGRN, US			
С	XS-PFS2M	2,455.00	PORTABLE, XL-185P, 7/800 MHZ, FKP, BLK, NRB			
			Non-rebanded radios support frequencies up to 870 MHz			
С	XS-PFS2Y	2,455.00	PORTABLE, XL-185P, 7/800 MHZ, FKP, YEL, NRB			
			Non-rebanded radios support frequencies up to 870 MHz			
С	XS-PFS2P	2,455.00	PORTABLE, XL-185P, 7/800, FKP, PGRN, NRB Non-rebanded			
			radios support frequencies up to 870 MHz			

For keyloader, see section 9.



Band: VHF, UHF, 700/800/900

Product Code: XS



The XL-185P portables are multi-application radios that can operate on the following systems:

ProVoice[™]

• P25 Trunking

Conventional

Issued: 09/29/22

• EDACS°

• P25 Conventional

All XL-185P orders must be placed through the Product Configurator. The following is for information only. Transceiver, Antenna, and Battery must be ordered for a complete operating radio package.

E/C	Model No.	List Price \$	Description
1. Tra	nsceiver (Select Ke	eypad Type) (All mo	dels below include the P25 Conventional Operational Mode Package)
Full Ke	ypad Single Band		
С	XS-PFSVM	2,455.00	PORTABLE, XL-185P, VHF, FKP, BLK
С	XS-PFSVY	2,455.00	PORTABLE, XL-185P, VHF, FKP, YEL
С	XS-PFSVP	2,455.00	PORTABLE, XL-185P, VHF, FKP, PGRN
С	XS-PFSUM	2,455.00	PORTABLE, XL-185P, UHF, FKP, BLK
С	XS-PFSUY	2,455.00	PORTABLE, XL-185P, UHF, FKP, YEL
С	XS-PFSUP	2,455.00	PORTABLE, XL-185P, UHF, FKP, PGRN
E 1		0	

For keyloader, see section 9.



XL-185P PORTABLES

Band: VHF, UHF, 700/800/900

Product Code: XS







Black Partial Keypad

Yellow Partial Keypad

Green Partial Keypad

The XL-185P portables are multi-application radios that can operate on the following systems:

ProVoice[™]

P25 Trunking

Conventional

EDACS[®]

• P25 Conventional

All XL-185P orders must be placed through the Product Configurator. The following is for information only. Transceiver, Antenna, and Battery must be ordered for a complete operating radio package.

E/C	Model No.	List Price \$	Description			
1. Tran	1. Transceiver (Select Keypad Type) (All models below include the P25 Conventional Operational Mode Package)					
Partial K	eypad Single Band					
С	XS-PPS1M	2,235.00	PORTABLE, XL-185P, 7/800 MHZ, PKP, BLK, US			
С	XS-PPS1Y	2,235.00	PORTABLE, XL-185P, 7/800 MHZ, PKP, YEL, US			
С	XS-PPS1P	2,235.00	PORTABLE, XL-185P, 7/800, PKP, PGRN, US			
С	XS-PPS2M	2,235.00	PORTABLE, XL-185P, 7/800 MHZ, PKP, BLK, NRB			
			Non-rebanded radios support frequencies up to 870 MHz			
С	XS-PPS2Y	2,235.00	PORTABLE, XL-185P, 7/800 MHZ, PKP, YEL, NRB			
			Non-rebanded radios support frequencies up to 870 MHz			
С	XS-PPS2P	2,235.00	PORTABLE, XL-185P, 7/800, PKP, PGRN, NRB Non-rebanded			
			radios support frequencies up to 870 MHz			

For keyloader, see section 9.



Band: VHF, UHF, 700/800/900

Product Code: XS



Yellow



Issued: 09/29/22

Black Partial Keypad

Partial Keypad

Green Partial Keypad

The XL-185P portables are multi-application radios that can operate on the following systems:

ProVoice[™]

P25 Trunking

Conventional

• EDACS°

• P25 Conventional

All XL-185P orders must be placed through the Product Configurator. The following is for information only. Transceiver, Antenna, and Battery must be ordered for a complete operating radio package.

E/C	Model No.	List Price \$	Description
1. Tra	ansceiver (Select Ke	ypad Type) (All mod	dels below include the P25 Conventional Operational Mode Package)
С	XS-PPSVM	2,235.00	PORTABLE, XL-185P, VHF, PKP, BLK
С	XS-PPSVY	2,235.00	PORTABLE, XL-185P, VHF, PKP, YEL
С	XS-PPSVP	2,235.00	PORTABLE, XL-185P, VHF, PKP, PGRN
С	XS-PPSUM	2,235.00	PORTABLE, XL-185P, UHF, PKP, BLK
С	XS-PPSUY	2,235.00	PORTABLE, XL-185P, UHF, PKP, YEL
С	XS-PPSUP	2,235.00	PORTABLE, XL-185P, UHF, PKP, PGRN
Forks	vilandar san santia	- 0	

For keyloader, see section 9.



Band: VHF, UHF, 700/800/900

Product Code: XS

Issued: 09/29/22

Transceiver, Antenna, and Battery must be ordered for a complete operating radio package.

E/C	Model No.	List Price \$	Description
2. Anter	nna (Select one)		
N N N N N	XS-NC5Z XS-NC8E XS-NC8F XS-NC8D XS-NC8L	110.00 60.00 40.00 45.00 50.00	ANTENNA, FLEX, HELICAL, 136-870 MHZ ANTENNA, WHIP, DUAL-BAND, UHF/700/800 MHZ ANTENNA, WHIP, 1/4 WAVE, 762-870 MHZ ANTENNA, WHIP, 1/2 WAVE, 762-870 MHZ ANTENNA, WHIP, 1/4 WAVE 762-944 MHZ For use with 700/800/900 MHz radios only ANTENNA, WHIP, 1/2 WAVE 762-944 MHZ For use with
2 Imma	arcible Mode (This for	atura ungradas	700/800/900 MHz radios only the radio to Immersible operation)
N	XS-PKGMR	250.00	OPTION, IMMERSIBLE RADIO OPERATION (applies to any Operational Mode Feature Package)
4. Opera	ational Mode Package	es*	
NB	XS-P25ED	2,200.00	FEATURE PACKAGE, P25 AND EDACS TRUNKING EDACS includes analog trunking, ProVoice™ digital trunking, Status Message, and Extended Addressing (EA). Supports 800 MHz 9600 Wideband and 900 MHz 9600 Narrowband for EDACS only. Does not support EDACS VHF/UHF
NB	XS-PKGPT	1,600.00	FEATURE PACKAGE, P25 TRUNKING Includes Phase 1 Trunking and Status Message
NB	XS-PKGED	1,600.00	FEATURE PACKAGE, EDACS TRUNKING Includes analog trunking, ProVoice™ digital trunking, and Extended Addressing (EA). Supports 800 MHz 9600 Wideband and 900 MHz 9600 Narrowband for EDACS only. Does not support EDACS VHF/UHF
N	XS-LTE-NA-UG	1,550.00	UPGRADE KIT, XL-185P, LTE, NA MODEM Provides a kitted module for fielded radios manufactured after 2/2020. If installation at an L3Harris facility is desired, must include L3Harris labor for upgrade.
N	XS-LTE-INTL-UG	1,550.00	UPGRADE KIT, XL-185P, LTE, INTL MODEM Provides a kitted module for fielded radios manufactured after 2/2020. If installation at an L3Harris facility is desired, must include L3Harris labor for upgrade.
N	XS-LTE-NA-FACUG	1,750.00	FACUG KIT, XL-185P, LTE, NA MODEM Provides the parts and labor required for an L3Harris facility to perform the upgrade of an XL-185P manufactured after 02/2020 to the NA version of the Global Modem.

^{*}All Trunking Operational Mode Packages include Emergency, Dynamic Regroup, ProScan™, Priority System Scan and 1024 systems/groups.



Band: VHF, UHF, 700/800/900

Product Code: XS

E/C	Model No.	List Price \$	Description
4. Opera	ational Mode Packa	iges* (Cont'd)	
N	XS-LTE-NA-LFAC	CUG 1,950.00	LEGACY FACUG KIT, XL-185P, LTE, NA MODEM Provides the parts and labor required for an L3Harris facility to perform the upgrade of a legacy XL-185P built between 02/2017 and 02/2020 to the NA version of the Global Modem.
N	XS-LTE-NA-LUG	1,800.00	LEGACY UPGRDE KIT, XL-185P, LTE, NA MODEM Provides a kitted module for fielded radios manufactured between 2/2017 and 2/2020. If installation at an L3Harris facility is desired, must include L3Harris labor for upgrade.
N	XS-LTE-INTL-LU	G 1,800.00	LEGACY UPGRDE KIT, XL-185P, LTE, INTL MODEM Provides a kitted module for fielded radios manufactured between 2/2017 and 2/2020. If installation at an L3Harris facility is desired, must include L3Harris labor for upgrade.
N	XS-LTE-INTL-FA	CUG 1,750.00	FACUG KIT, XL-185P, LTE, INTL MODEM Provides the parts and labor required for an L3Harris facility to perform the upgrade of an XL-185P manufactured after 02/2020 to the INTL version of the Global Modem.
N	XS-LTE-INTL-LFA	CUG 1,950.00	LEGACY FACUG KIT, XL-185P, LTE, INTL MODEM Provides the parts and labor required for an L3Harris facility to perform the upgrade of a legacy XL-185P built between 02/2017 and 02/2020 to the INTL version of the Global Modem.
N	BM-PKGCL-XL	365.00	APP, BEON XL RADIO FAMILY BeOn Client License enabling the LTE radio to provide PTT over LTE or WiFi networks. A BeOn Server is required to enable this option.
N	XS-PL6A	365.00	FEATURE, MCPTT For MCPTT Client only, requires subscription service and LTE modem for operation

^{*}All Trunking Operational Mode Packages include Emergency, Dynamic Regroup, ProScan™, Priority System Scan, and 1024 systems/groups.

5. SIM C	5. SIM Cards				
VN	XS-SV1V	10.00	BROADBAND, SIM CARD, VERIZON Removable Nano SIM that can be purchased separately and added to LTE-capable devices. A non-removable embedded SIM is included and added to LTE-capable radios manufactured after October 25, 2019		
VN	XS-SV1T	10.00	BROADCAST SIM CARD, AT&T Removable Nano SIM that can be added through the product configurator		
VN	XS-SV1F	10.00	BROADBAND, SIM CARD, FIRSTNET Removable Nano SIM that can be added through the product configurator. Broadband Managed Services is not an option for FirstNet services. Please contact your cognizant AT&T consultant to activate devices on FirstNet.		
VN	XS-SV3K	10.00	BROADBAND, SIM CARD, FIRSTNET WHT		





Issued: 09/29/22

Band: VHF, UHF, 700/800/900

Product Code: XS

Issued: 09/29/22

E/C	Model No.	List Price \$	Description
6. Devi	ce Management		
N	RE-XL002	60.00	DEVICE MGMT ANNUAL SUBSCRIPTION
7. Hazl	oc Options		
N	XS-PA4L XS-PA2A	260.00 225.00	BATT, LION, 4800, HI-CAP, HAZLOC RADIO C1D2 This option upgrades the radio to UL Class 1 Division 2 hazardous locations. It equips the radio with the necessary markings and a UL high-capacity battery. BATT, LION, 3100, HAZLOC RADIO ULC1D2, LTE This option upgrades the radio to UL Class 1 Division 2 hazardous locations. It equips the radio with the necessary markings and a UL battery.
8. Encr	yption Options*		
N	XS-PL4U	0.01	FEATURE, SINGLE-KEY DES ENCRYPTION**
N	XS-PL9E	0.01	FEATURE, SINGLE-KEY AES ENCRYPTION**
N	XS-PL8Y	0.01	FEATURE, ENCRYPTION LITE***
N	XS-PL4D	250.00	FEATURE, DES-CFB
N	XS-PKG8F	750.00	FEATURE, 256-AES, 64-DES ENCRYPTION

^{*}Ordering multi-key AES provides full P25 CAP compliance.

Option for AES Encrypted Radios

N XS-PL7J 1.00 FEATURE, FIPS 140-2 OPERATION LEVEL 1



^{**}Single-Key DES and Single-Key AES are available for P25 Conventional and P25 Trunked operation. Neither is available for EDACS operation.

^{***}Encryption Lite is standard on digital operational modes and is not available on EDACS. Encryption Lite must be selected in the Product Configurator.

Band: VHF, UHF, 700/800/900

Product Code: XS

E/C	Model No.	List Price \$	Description
9. Softv	ware Features		
Softwar	e Options		
N	XS-PL6B	350.00	FEATURE, ADVANCED SAFETY Suite of safety features designed around NFPA Standard features including two-action power off, ESM over-temperature alert, out-of-range indication, RSM failure detection, advanced battery management, Bluetooth paired indicator, and display backlight customization
N	XS-PL4E	250.00	FEATURE, CONVENTIONAL VOTE SCAN
N	XS-PL8R	125.00	FEATURE, RF SAFE When option is enabled, the radio is always in RF Safe mode (0.1W) and is locked at 0.1W power
N	XS-PL9V	125.00	FEATURE, USER SAFETY TO ICS
N	XS-FW2X	0.01	OPERATION, LOAD NIFOG PERSONALITY
P25 Sof	tware Options		
N	XS-PL5L	625.00	FEATURE, P25 OTAR (OVER-THE-AIR-REKEYING)
N	XS-PL9L	650.00	FEATURE, HIGH VELOCITY DATA TDMA
NB	XS-PKGPD	350.00	FEATURE PACKAGE, P25 DATA Includes Radio TextLink
N	XS-PL9N	325.00	FEATURE, TDMA CC
N	XS-PL5K	350.00	FEATURE, ProFile™ OTAP OVER-THE-AIR PRGM
N	XS-PL9K	300.00	FEATURE, VIDA IDE
N	XS-PL8N	300.00	FEATURE, IN-BAND GPS
N	XS-PL4F	250.00	FEATURE, P25 PHASE 2, TDMA
N	XS-PL9F	275.00	FEATURE, P25C FALLBACK/MS FAILSOFT Required for Motorola customers using P25C Failsoft on a Motorola System. This feature is not needed for L3Harris-only systems
N	XS-PL9G	275.00	FEATURE, 3000 ALIASES When feature is enabled, users can write all 3000 configured aliases to the radio without incident. When feature is not enabled, users will only be able to use the I-Call list of 255 entries maximum
N	XS-PL9H	175.00	FEATURE, 250 ZONES Enable this feature if planning to configure radio with more than 50 zones. RPM2 can configure up to 250 zones; however, radio will only store the first 50 if this feature is not enabled.
N	XS-PL8M	175.00	FEATURE, EDATA
N	XS-LLA	125.00	FEATURE, LINK LAYER AUTHENTICATION
N	XS-SP2V	0.01	FEATURE, FEDERAL/INTERNATIONAL STANDARD This feature can only be configured for customers that are NOT FCC regulated such as Federal (NTIA) and International customers



Issued: 09/29/22

XL-185P PORTABLES

Band: VHF, UHF, 700/800/900

Product Code: XS

E/C	Model No.	List Price \$	Description
10 Rattery (Select one)			

For best battery lifecycle quality, shipment of batteries near deployment is advised. For deployment schedules greater than 9 months, shipping batteries separately, at a later date, is recommended. Storing battery packs is not recommended because the chemicals in the battery degrade over time and this affects the functionality of the battery. Batteries that have been stored for longer than their warranty period (12 months) may become nonfunctional and will not be covered under the L3Harris battery warranty.

N N	XS-PA4K XS-PA4M	175.00 205.00	BATTERY, LI-ION, HI-CAPACITY, 4800 MAH BATTERY, LI-ION, HI-CAPACITY, 4800 MAH, C1D2 For use as a spare UL C1D2 high-capacity battery with XS-PA4L. Ordering this UL battery for use with a non-HazLoc radio does not produce a HazLoc radio
Ν	XS-PA3V	150.00	BATTERY, LI-ION, 3100 MAH
N	XS-PA5C	200.00	BATTERY, LI-ION, 3100 MAH, UL, C1D1
N	XS-PA3X	175.00	BATTERY, LI-ION, 3100 MAH, ULC1D2, LTE For use as a spare battery with UL radio option XS-PA2A. Ordering this UL battery for use with a non-HazLoc radio does not produce a HazLoc radio.



Band: VHF, UHF, 700/800/900

Product Code: XS

E/C	Model No.	List Price \$	Description		
11. Cha	11. Chargers				
Rapid C	hargers				
N	XS-CH6F	245.00	CHARGER, DESKTOP, 2-BAY, LI BAT, XL-185		
N	XS-CH5L	245.00	CHARGER, DESKTOP, 2-BAY, XL-185P		
N	XS-CH6A	200.00	CHARGER, 1-BAY		
N	XS-CH4Z	15.00	KIT, RSM HANGER, 1-BAY, DESK CHARGER		
N	XS-CH4Y	10.00	KIT, GANG PLATE, 1-BAY, DESK CHARGER		
N	XS-CH5A	895.00	CHARGER, 6-BAY, XL-185P		
N	XS-CH5B	215.00	WALL MOUNT KIT, CHARGER, 6-BAY, XL-185P		
N	XS-CH6G	925.00	CHARGER, DESKTOP, 6-BAY, XTRM, XL-185		
S	AT6085A	895.00	CHARGER, 12 BAY, LITHIUM, XL Charges batteries only. Does		
			not charge radios with batteries attached		
Vehicul	ar Chargers				
N	XS-CH4W	200.00	CHARGER, VC4000		
N	XS-PS9X	35.00	POWER ADAPTER KIT, VC4000 CHARGER		
N	XS-CH5T	1,499.00	ENH VEH CHGR, XL GLOBAL LTE, STANDARD For use with		
			all XL-185P Global LTE portables using standard capacity (3100		
			mAh) batteries.		
N	XS-CH5U	1,499.00	ENH VEH CHGR, XL GLOBAL LTE, HIGH CAP For use with		
			all XL-185P Global LTE portables using high capacity (4800		
			mAh) batteries.		
N	XS-CH5M	1,499.00	ENH VEH CHGR, XL, STANDARD For use with standard or		
			Verizon LTE-equipped XL portables using standard capacity		
			(3100 mAh) batteries.		
N	XS-CH5N	1,499.00	ENH VEH CHGR, XL, HIGH CAPACITY For use with standard or		
			Verizon LTE-equipped XL portables using high capacity (4800		
			mAh) batteries.		
N	XS-CH5R	1,499.00	ENH VEH CHGR, XL, HAZLOC For use with UL C1D1 rated		
	VO 01:		XL portables using the L3Harris UL C1D1 rated HazLoc battery.		
N	XS-CH6H	250.00	VEHICULAR CHARGER, XTRM, XL-185		
N	XS-AE2X	235.00	MICROPHONE, BOOM, EVC, XL-185		



Issued: 09/29/22

XL-185P PORTABLES

Band: VHF, UHF, 700/800/900

Product Code: XS

E/C	Model No.	List Price \$	Description
12. Au	dio Accessories		
N	XS-CJ4B	225.00	ADAPTER, 6-PIN HIROSE, XL-185P, EXT CABLE
N	XS-AE1S	179.00	BLUETOOTH, COVERT, EARPIECE/MIC/PTT
Speake	r Microphones		
N	XS-AE2W	399.00	SPEAKER MIC, 500F, XL-185P For use with all XL-185P portables, including UL C1D2 and UL C1D1 Hazardous Location rated
N	XS-AE2J	300.00	MICROPHONE, ANTENNA SPEAKER, EMRG, 25.6 IN
N	XS-AE1V	299.00	SPEAKER MIC, WIRELESS, BLUETOOTH, ADVANCED
N	XS-AE4B	225.00	SPEAKER MICROPHONE, EMER BUTTON
N	XS-AE9N	195.00	SPEAKER MICROPHONE
N	XS-AE2V	190.00	SPEAKER MIC, REVO NC2, C1D2 Features passive noise cancellation, IP-68 immersion, 360-degree clothing clip, 2.5mm earphone jack, PTT/emergency buttons, and Hi/Lo volume slider switch. UL C1D2 HazLoc rating for use with UL C1D2 rated XL portables
N	XS-AE1K	65.00	EARPHONE, SPEAKER MIC, RIGHT ANGLE, 2.5MM Includes the cable with 2.5 mm plug, transducer, acoustic tube, and earpiece
N	XS-AE3Z	65.00	EARPHONE, LAPEL MICROPHONE For use with Speaker Mics that have an earphone jack



Band: VHF, UHF, 700/800/900

Product Code: XS

E/C	Model No.	List Price \$	Description				
12. Aud	12. Audio Accessories (Cont'd)						
Surveilla	nce Accessories	3					
N	XS-AE1L	825.00	SKULL MIC, W/BODY PTT & EARCUP, XL-185P				
N	XS-AE1M	650.00	THROAT MIC, W/ACOUSTIC TUBE & BODY PTT				
N	XS-AE1N	600.00	THROAT MIC, W/ACOUSTIC TUBE, BODY & RING PTT				
Subminiature Remote Control Options							
The follo	wing subminiatu	re options are not app	roved for use in hazardous atmospheres.				
N	XS-AE6H	215.00	MICROPHONE, MINI-LAPEL, 3-WIRE, BLACK				
N	XS-AE6G	215.00	MICROPHONE, PALM, 2-WIRE, BLACK				
N	XS-AE6M	215.00	MICROPHONE, PALM, 2-WIRE, BEIGE				
Headset	S						
N	XS-AE2A	650.00	HEADSET, IN-EAR, BOOM MIC, IN-LINE PTT				
N	XS-AE2B	650.00	HEADSET, LTWT, OTH, SINGLE EAR, IN-LINE PTT				
N	XS-AE2C	650.00	HEADSET, LTWT, BTH, DUAL EAR, IN-LINE PTT				
N	XS-AE2D	650.00	HEADSET, LTWT, BTH, DUAL EAR, PIGTAIL PTT				
N	XS-AE2E	650.00	HEADSET, LTWT, BTH, DUAL IN-EAR, IN-LINE PTT				
N	XS-AE2F	650.00	HEADSET, LTWT, BTH, DUAL IN-EAR, PIGTAIL PTT				
N	XS-AE1H	650.00	HEADSET, TACTICAL, BOOM MIC, EARPIECE, W/PTT				
N	XS-AE1P	600.00	HEADSET, HEAVY DUTY, BTH, W/PTT, XL-185P				
N	XS-AE1R	600.00	HEADSET, HEAVY DUTY, OTH, W/PTT, XL-185P				



Issued: 09/29/22

XL-185P PORTABLES

Band: VHF, UHF, 700/800/900

Product Code: XS

= 10	M 1 12:				
E/C	Model No.	List Price \$	Description		
13. Carrying Accessories					
N	XS-HC4A	60.00	BELT LOOP, LEATHER, PREMIUM		
N	XS-HC3J	55.00	STRAP, LEATHER		
N	XS-HC3L	30.00	BELT CLIP, METAL		
N	XS-HC3K	20.00	STRAP, NYLON		
Standar	d Cases				
N	XS-HC4Y	120.00	CASE, LEATHER, BLK HDW, BELT LOOP, D-SWIVEL Can be used with all XL portable radio and battery combinations that do not include the XL high capacity battery. Case contains no reflective surfaces		
N	XS-HC4W	120.00	CASE, LEATHER, BELT LOOP, D-SWIVEL Can be used with all XL portable radio and battery combinations that do not include the XL high capacity battery		
N	XS-HC4V	100.00	CASE, LEATHER, W/BELT LOOP, BLK HDW Can be used with all XL portable radio and battery combinations that do not include the XL high capacity battery. Case contains no reflective surfaces		
N	XS-HC6Y	65.00	CASE, LEATHER, 2.5 IN BELT LOOP, DSWIVEL, HCB For use with any XL portable radio when paired with its corresponding high capacity battery (4800 mAh)		
N	XS-HC6Z	55.00	CASE, LEATHER, 3 IN BELT LOOP, HCB For use with any XL portable radio when paired with its corresponding high capacity battery (4800 mAh)		
N	XS-HC4Z	60.00	CASE, LEATHER, 2.5" BELT LOOP, D-SWIVEL For use with any XL portable radio when paired with its corresponding standard capacity battery (3100 mAh)		
N	XS-HC6A	50.00	CASE, LEATHER, 3" BELT LOOP For use with any XL portable radio when paired with its corresponding standard capacity battery (3100 mAh)		
N	XS-HC4X	80.00	CASE, NYLON, BLK HDW, BELT LOOP, D-SWIVEL Can be used with all XL portable radio and battery combinations that do not include the XL high capacity battery. Case contains no reflective surfaces		
N	XS-HC4U	80.00	CASE, NYLON, BLACK, BELT LOOP, D-SWIVEL Can be used with all XL portable radio and battery combinations that do not include the XL high capacity battery		
N	XS-HC4T	75.00	CASE, NYLON, BLACK, MOLLE STRAP Can be used with all XL portable radio and battery combinations. Case contains no reflective surfaces		
N	XS-HC7W	75.00	CASE, NYLON, TAN, MOLLE STRAP Can be used with all XL portable radio and battery combinations		



Band: VHF, UHF, 700/800/900

Product Code: XS

E/C	Model No.	List Price \$	Description			
13. Car	13. Carrying Accessories (Cont'd)					
Premiun						
N N	XS-HC4R XS-HC7T	200.00 195.00	CASE, LEATHER, PREMIUM, SHOULDER STRAP, LTE Only for use with XL portables that have the LTE option installed and using standard or UL C1D2 batteries (XS-PA3V and XS-PA3X) KIT, CASE, LTHR, NO D-POST, W/RINGS, SSTRAP, PREM			
			Only for use with XL portables that do not have the LTE option installed and using the standard or UL CID2 batteries (XS-PA3V and XS-PA3X)			
N	XS-HC4P	175.00	CASE, LEATHER, PREM, BELT LOOP, D-SWIVEL, LTE Only for use with XL portables that have the LTE option installed and using standard or UL C1D2 batteries (XS-PA3V and XS-PA3X)			
N	XS-HC4L	170.00	KIT, CASE, LTHER, W/DPOST, W/RNGS, PREM Only for use with XL portables that do not have the LTE option installed and using standard or UL C1D2 batteries (XS-PA3V and XS-PA3X)			
N	XS-HC7S	155.00	CASE, LTHR, NO D-POST, W/RINGS, PREMIUM Only for use with XL portables that do not have the LTE option installed and using the standard or UL CID2 batteries (XS-PA3V and XS-PA3X)			
N	XS-HC4K	145.00	KIT, CASE, LEATHER, W/DPOST, PREM Only for use with XL portables that do not have the LTE option installed and using standard or UL C1D2 batteries (XS-PA3V and XS-PA3X)			
14. Mis	cellaneous					
Cables						
N	XS-CJ4A	230.00	CABLE, DATA INTERFACE, XL-185P			
N	XS-CJ3A	170.00	CABLE, USB, PROGRAMMING			
N	XS-CJ3B	170.00	CABLE, KVL, KEY LOADING			
S	14035-6100-A1	170.00	KFD CABLE, TIA ADAPTER Enables loading of encryption keys from the Tait KFD to an XL portable			
Warrant	у					
N	XS-Y1EWP	100.00	SERVICE ASSIST, EXT WARRANTY 1YR, XL185P			
N	XS-Y2EWP	150.00	SERVICE ASSIST, EXT WARRANTY 2YR, XL185P			
N	XS-Y3EWP	200.00	SERVICE ASSIST, EXT WARRANTY 3YR, XL185P			
Manuals	3					
V	MM200XL	65.00	MANUAL, MAINT, XL SERIES			
V	MM100BN	35.00	MANUAL, USER, BEON CLIENT			



Issued: 09/29/22

XL-150P PORTABLES Band: VHF, UHF, 700/800, 900

Product Code: XV



XL-150P

The XL-150P portables are multi-application radios that can operate on the following systems:

- P25 Trunking Phase 1
- P25 Conventional
- Conventional

• P25 Trunking Phase 2

All XL-150P orders must be placed through the Product Configurator. The following is for information only.

Trans	ceiver, Antenna, and I	Battery must be	ordered for a complete operating radio package.		
E/C	Model No.	List Price \$	Description		
1. Package (All packages below include 3100 mAh Li-Ion battery, antenna, 2-bay charger, belt clip, Encryption Lite, single-key AES, single-key DES, Bluetooth*, GPS, WiFi*, P25 Phase 1 and Phase 2 Trunking, P25 Conventional, and the Analog Conventional Operational Mode Package)					
Full Key	pad Single Band				
С	XV-PFS9M-NA*	3,815.00	PORTABLE, XL-150P, 900, FKP, BLK, US, NA Modem capability is only available as a factory install. No field upgrade available.		
С	XV-PFS1M-NA*	4,080.00	PORTABLE, XL-150P, 7/8, FKP, BLK, US, NA Modem capability is only available as a factory install. No field upgrade available.		
С	XV-PFSVM-NA*	4,080.00	PORTABLE, XL-150P, VHF, FKP, BLK, NA LTE Modem capability is only available as a factory install. No field upgrade available.		
С	XV-PFSUM-NA*	4,080.00	PORTABLE, XL-150P, UHF, FKP, BLK, NA Modem capability is only available as a factory install. No field upgrade available.		
*WARNING: Effective Feb 15, 2022, in order to provide LTE operation, all -NA or -INTL model radios MUST also have the					
	XV-PL8T, LTE Oper	'	1		
Ν	XV-PL8T	1,200.00	FEATURE, LTE		

For keyloader, see section 9.



Band: VHF, UHF, 700/800, 900

Product Code: XV



XL-150P

The XL-150P portables are multi-application radios that can operate on the following systems:

- P25 Trunking Phase 1
- P25 Conventional
- Conventional

• P25 Trunking Phase 2

All XL-150P orders must be placed through the Product Configurator. The following is for information only. Transceiver, Antenna, and Battery must be ordered for a complete operating radio package.

E/C	Model No.	List Price \$	Description

1. Package (All packages below include 3100 mAh Li-Ion battery, antenna, 2-bay charger, belt clip, Encryption Lite, single-key AES, single-key DES, Bluetooth*, GPS, WiFi*, P25 Phase 1 and Phase 2 Trunking, P25 Conventional, and the Analog Conventional Operational Mode Package)

Full Keypad Single Band

C XV-PFS2M-NA* 4,080.00 PORTABLE, XL-150P 7/8, FKP, BLK, NRB, NA

Non-rebanded radios support frequencies up to 870 MHz. Modem capability is only available as a factory install. No field

upgrade available.

*WARNING: Effective Feb 15, 2022, in order to provide LTE operation, all -NA or -INTL model radios MUST also have the

XV-PL8T, LTE Operation feature bit, selected.

N XV-PL8T 1,200.00 FEATURE, LTE

C XV-PFS9M 3,815.00 PORTABLE, XL-150P, 900, FKP, BLK, US

C XV-PFS1M 4,080.00 PORTABLE, XL-150P, 7/800MHZ, FKP, BLK, US

For keyloader, see section 9.

EXPORT CONTROL NOTE: Our products may require a validated Export License issued by the Department of Commerce prior to exporting from the United States.



XL-150P PORTABLES

Band: VHF, UHF, 700/800, 900

Product Code: XV



XL-150P

The XL-150P portables are multi-application radios that can operate on the following systems:

- P25 Trunking Phase 1
- P25 Conventional
- Conventional

• P25 Trunking Phase 2

All XL-150P orders must be placed through the Product Configurator. The following is for information only. Transceiver, Antenna, and Battery must be ordered for a complete operating radio package.

|--|

1. Package (All packages below include 3100 mAh Li-Ion battery, antenna, 2-bay charger, belt clip, Encryption Lite, single-key AES, single-key DES, Bluetooth*, GPS, WiFi*, P25 Phase 1 and Phase 2 Trunking, P25 Conventional, and the Analog Conventional Operational Mode Package)

Full Keypad Single Band

С	XV-PFS2M	4,080.00	PORTABLE, XL-150P, 7/800MHZ, FKP, BLK, NRB
			Non-rebanded radios support frequencies up to 870 MHz
С	XV-PFSVM	4,080.00	PORTABLE, XL-150P, VHF, FKP, BLK
С	XV-PFSUM	4,080.00	PORTABLE, XL-150P, UHF, FKP, BLK

For keyloader, see section 9.



Band: VHF, UHF, 700/800, 900

Product Code: XV

E/C	Model No.	List Price \$	Description
2. Ante	nna		
N	XV-NC5Z	110.00	ANTENNA, FLEX, HELICAL, 136-870 MHZ
N	XV-NC8E	60.00	ANTENNA, WHIP, DUAL-BAND, UHF/700/800 MHZ
N	XV-NC8F	40.00	ANTENNA, WHIP, 1/4 WAVE, 762-870 MHZ
N	XV-NC8D	45.00	ANTENNA, WHIP, 1/2 WAVE, 762-870 MHZ
N	XV-NC8K	50.00	ANTENNA, WHIP, 1/2 WAVE, 762-944 MHZ For use only on 900 MHz portables
N	XV-NC8L	50.00	ANTENNA, WHIP, 1/4 WAVE, 762-944 MHZ For use only on 900 MHz portables
3. Oper	rational Mode Packa	iges*	
N	XV-LTE-NA-UG	1,445.00	UPGRADE KIT, XL-150P, LTE, NA MODEM Provides a kitted module for field installation. If installation at an L3Harris facility is desired, must include L3Harris labor for upgrade (XV-UPGRLAB)
N	XV-UPGRLAB	145.00	LABOR, HARRIS LTE MODEM INSTALLATION Provides L3Harris installation of XV- LTE-NA-UG Upgrade Kit. (XV- LTE-NA-UG ordered separately.)
N	BM-PKGCL-XL	365.00	APP, BEON XL RADIO FAMILY BeOn Client License enabling the LTE radio to provide PTT over LTE or WiFi networks. A BeOn Server is required to enable this option.
N	XV-PL6A	365.00	FEATURE, MCPTT For MCPTT Client only. Requires subscription service and LTE modem for operation

^{*}All Trunking Operational Mode Packages include Emergency, Dynamic Regroup, ProScan™, Priority System Scan, and 1024 systems/groups.



Band: VHF, UHF, 700/800, 900

Product Code: XV

E/C	Model No.	List Price \$	Description		
4. SIM C	4. SIM Cards				
VN	XV-SV1V	10.00	BROADBAND, SIM CARD, VERIZON Removable Nano SIM that can be added through the product configurator		
VN	XV-SV1T	10.00	BROADBAND, SIM CARD, AT&T Removable Nano SIM that can be added through the product configurator		
VN	XV-SV1F	10.00	BROADBAND, SIM CARD, FIRSTNET Removable Nano SIM that can be added through the product configurator. Broadband Managed Services is not an option for FirstNet services. Please contact your cognizant AT&T consultant to activate devices on FirstNet.		
VN	XV-SV3K	10.00	BROADBAND, SIM CARD, FIRSTNET WHT		
5. Device	e Management				
N	RE-XL002	60.00	DEVICE MGMT ANNUAL SUBSCRIPTION		
6. Softwa	are Features				
Software	Options				
N	XV-PL6B	350.00	FEATURE, ADVANCED SAFETY Suite of safety features designed around NFPA Standard features including two-action power off, ESM over-temperature alert, out-of-range indication, RSM failure detection, advanced battery management, Bluetooth paired indicator, and display backlight customization		
N	XV-PL4E	250.00	FEATURE, CONVENTIONAL VOTE SCAN		
N	XV-PL9V	125.00	FEATURE, USER SAFETY TO ICS		
N	XV-FW2X	0.01	OPERATION, LOAD NIFOG PERSONALITY		
P25 Software Options					
N	XV-PL9L	650.00	FEATURE, HIGH VELOCITY DATA TDMA		
N	XV-PL9N	325.00	FEATURE, TDMA CC		
N	XV-PL9K	300.00	FEATURE, VIDA ID		
NB N	XV-PKGPD XV-PL5K	350.00 350.00	FEATURE PACKAGE, P25 DATA Includes Radio TextLink FEATURE, ProFile™ OTAP OVER-THE-AIR PRGM		



Band: VHF, UHF, 700/800, 900

Product Code: XV

E/C	Model No.	List Price \$	Description
6. Softv	ware Features (C	ont'd)	
N	XV-PL9F	275.00	FEATURE, P25C FALLBACK/MS FAILSOFT Required for Motorola customers using P25C Failsoft on a Motorola System. This feature is not needed for L3Harris-only systems
N N	XV-LLA XV-SP2V	125.00 0.01	FEATURE, LINK LAYER AUTHENTICATION FEATURE, FEDERAL/INTERNATIONAL STANDARD This feature can only be configured for customers that are NOT FCC regulated such as Federal (NTIA) and International customers

7. Battery

For best battery lifecycle quality, shipment of batteries near deployment is advised. For deployment schedules greater than 9 months, shipping batteries separately, at a later date, is recommended. Storing battery packs is not recommended because the chemicals in the battery degrade over time and this affects the functionality of the battery. Batteries that have been stored for longer than their warranty period (12 months) may become nonfunctional and will not be covered under the L3Harris battery warranty.

N N	XV-PA4K XV-PA3V	175.00 150.00	BATTERY, LI-ION, HI-CAPACITY, 4800 MAH BATTERY, LI-ION, 3100 MAH	
8. Chargers				
	Chargers			
N	XV-CH6F	245.00	CHARGER, DESKTOP, 2-BAY, LI BAT, XL-150	
N	XV-CH6A	200.00	CHARGER, 1-BAY	
Ν	XV-CH4Z	15.00	KIT, RSM HANGER, 1-BAY, DESK CHARGER	
Ν	XV-CH4Y	10.00	KIT, GANG PLATE, 1-BAY, DESK CHARGER	
Ν	XV-CH5A	895.00	CHARGER, 6-BAY, XL-150P	
Ν	XV-CH5B	215.00	WALL MOUNT KIT, CHARGER, 6-BAY, XL-150P	
Ν	XV-CH6G	925.00	CHARGER, DESKTOP, 6-BAY, XTRM, XL-150	
S	AT6085A	895.00	CHARGER, 12 BAY, LITHIUM, XL Charges batteries only. Does	
			not charge radios with batteries attached	
Vehic	ular Chargers			
Ν	XV-CH4W	200.00	CHARGER, VC4000	
Ν	XV-PS9X	35.00	POWER ADAPTER KIT, VC4000 CHARGER	
N	XV-CH5T	1,499.00	ENH VEH CHGR, XL GLOBAL LTE, STANDARD For use with	
			all XL-150P Global LTE portables using standard capacity (3100	
			mAh) batteries.	
N	XV-CH5U	1,499.00	ENH VEH CHGR, XL GLOBAL LTE, HIGH CAP For use with	
			all XL-150P Global LTE portables using high capacity (4800	
			mAh) batteries.	
N	XV-CH5M	1,499.00	ENH VEH CHGR, XL, STANDARD For use with standard or	
			Verizon LTE-equipped XL portables using standard capacity	
			(3100 mAh) batteries.	



XL-150P PORTABLES

Band: VHF, UHF, 700/800, 900

Product Code: XV

E/C	Model No.	List Price \$	Description		
8. Char	gers (Cont'd)				
Vehicul	ar Chargers (Cont	.'d)			
N	XV-CH5N	1,499.00	ENH VEH CHGR, XL, HIGH CAPACITY For use with standard or Verizon LTE-equipped XL portables using high capacity (4800 mAh) batteries.		
N	XV-CH5R	1,499.00	ENH VEH CHGR, XL, HAZLOC For use with UL C1D1 rated XL portables using the L3Harris UL C1D1 rated HazLoc battery.		
N N	XV-CH6H XV-AE2X	250.00 235.00	VEHICULAR CHARGER, XTRM, XL-150 MICROPHONE, BOOM, EVC, XL-150		
9. Audi	o Accessories				
N. Addi	XV-CJ4B	225.00	ADAPTER, 6-PIN HIROSE, XL-150P, EXT CABLE		
N	XV-AE1S	179.00	BLUETOOTH, COVERT, EARPIECE/MIC/PTT		
Speake	r Microphones				
N	XV-AE2W	399.00	SPEAKER MIC, 500F, XL-150P		
N	XV-AE2J	300.00	MICROPHONE, ANTENNA SPEAKER, EMRG, 25.6 IN		
N	XV-AE1V	299.00	SPEAKER MIC, WIRELESS, BLUETOOTH, ADVANCED		
N	XV-AE4B	225.00	SPEAKER MICROPHONE, EMER BUTTON		
N	XV-AE9N	195.00	SPEAKER MICROPHONE		
N	XV-AE2V	190.00	SPEAKER MIC, REVO NC2, C1D2 Features passive noise cancellation, IP-68 immersion, 360-degree clothing clip, 2.5mm earphone jack, PTT/emergency buttons, and Hi/Lo volume slider switch.		
N	XV-AE1K	65.00	EARPHONE, SPEAKER MIC, RIGHT ANGLE, 2.5MM Includes the cble with 2.5 mm plug, transducer, acoustic tube, and earpiece		
N	XV-AE3Z	65.00	EARPHONE, LAPEL MICROPHONE For use with Speaker Mics that have an earphone jack		
Surveillance Accessories					
N	XV-AE1L	825.00	SKULL MIC, W/BODY PTT & EARCUP, XL-150P		
N	XV-AE1M	650.00	THROAT MIC, W/ACOUSTIC TUBE & BODY PTT		
N	XV-AE1N	600.00	THROAT MIC, W/ACOUSTIC TUBE, BODY & RING PTT		
Subminiature Remote Control Options					
	_		proved for use in hazardous atmospheres.		
N	XV-AE6H	215.00	MICROPHONE, MINI-LAPEL, 3-WIRE, BLACK		
N	XV-AE6G	215.00	MICROPHONE, PALM, 2-WIRE, BLACK		
N	XV-AE6M	215.00	MICROPHONE, PALM, 2-WIRE, BEIGE		



Band: VHF, UHF, 700/800, 900

Product Code: XV

E/C	Model No.	List Price \$	Description		
9. Audi	o Accessories (Co	ont'd)			
Headse	Headsets				
N	XV-AE2A	650.00	HEADSET, IN-EAR, BOOM MIC, IN-LINE PTT		
N	XV-AE2C	650.00	HEADSET, LTWT, BTH, DUAL EAR, IN-LINE PTT		
N	XV-AE2D	650.00	HEADSET, LTWT, BTH, DUAL EAR, PIGTAIL PTT		
N	XV-AE2E	650.00	HEADSET, LTWT, BTH, DUAL IN-EAR, IN-LINE PTT		
N	XV-AE2F	650.00	HEADSET, LTWT, BTH, DUAL IN-EAR, PIGTAIL PTT		
N	XV-AE1H	650.00	HEADSET, TACTICAL, BOOM MIC, EARPIECE, W/PTT		
N	XV-AE1P	600.00	HEADSET, HEAVY DUTY, BTH, W/PTT, XL-150P		
N	XV-AE1R	600.00	HEADSET, HEAVY DUTY, OTH, W/PTT, XL-150P		
10. Car	rying Accessories	5			
N	XV-HC4A	60.00	BELT LOOP, LEATHER, PREMIUM		
N	XV-HC3J	55.00	STRAP, LEATHER		
N	XV-HC3L	30.00	BELT CLIP, METAL		
N	XV-HC3K	20.00	STRAP, NYLON		
Standar	rd Cases				
N	XV-HC4Y	120.00	CASE, LEATHER, BLK HDW, BELT LOOP, D-SWIVEL Can be used with all XL portable radio and battery combinations that do not include the XL high capacity battery. Case contains no reflective surfaces		
N	XV-HC4W	120.00	CASE, LEATHER, BELT LOOP, D-SWIVEL Can be used with all XL portable radio and battery combinations that do not include the XL high capacity battery		
N	XV-HC4V	100.00	CASE, LEATHER, W/ BELT LOOP, BLK HDW Can be used with all XL portable radio and battery combinations that do not include the XL high capacity battery. Case contains no reflective surfaces		
N	XV-HC6Y	65.00	CASE, LEATHER, 2.5 IN BELT LOOP, DSWIVEL, HCB For use with any XL portable radio when paired with its corresponding high capacity battery (4800 mAh)		
N	XV-HC6Z	55.00	CASE, LEATHER, 3 IN BELT LOOP, HCB For use with any XL portable radio when paired with its corresponding high capacity battery (4800 mAh)		



XL-150P PORTABLES

Band: VHF, UHF, 700/800, 900

Product Code: XV

E/C	Model No.	List Price \$	Description
10. Car	rying Accessories ((Cont'd)	
Standar	d Cases (Cont'd)		
N	XV-HC4Z	60.00	CASE, LEATHER, 2.5 IN BELT LOOP, D-SWIVEL For use with any XL portable radio when paired with its corresponding standard capacity battery (3100 mAh)
N	XV-HC6A	50.00	CASE, LEATHER, 3 IN BELT LOOP For use with any XL portable radio when paired with its corresponding standard capacity battery (3100 mAh)
N	XV-HC4X	80.00	CASE, NYLON, BLK HDW, BELT LOOP, D-SWIVEL Can be used with all XL portable radio and battery combinations that do not include the XL high capacity battery. Case contains no reflective surfaces
N	XV-HC4U	80.00	CASE, NYLON, BLACK, BELT LOOP, D-SWIVEL Can be used with all XL portable radio and battery combinations that do not include the XL high capacity battery
N	XV-HC4T	75.00	CASE, NYLON, BLACK, MOLLE STRAP Can be used with all XL portable radio and battery combinations. Case contains no reflective surfaces
N	XV-HC7W	75.00	CASE, NYLON, TAN, MOLLE STRAP Can be used with all XL portable radio and battery combinations
Premiun	n Cases		
N	XV-HC4R	200.00	CASE, LEATHER, PREMIUM, SHOULDER STRAP, LTE Only for use with XL portables that have the LTE option installed and using standard batteries (XV-PA3V)
N	XV-HC7T	195.00	KIT, CASE, LTHR, NO D-POST, W/RINGS, SSTRAP, PREM Only for use with XL portables that do not have the LTE option installed and using standard batteries (XV-PA3V)
N	XV-HC4P	175.00	CASE, LEATHER, PREM, BELT LOOP, D-SWIVEL, LTE Only for use with XL portables that have the LTE option installed and using standard batteries (XV-PA3V)
N	XV-HC4L	170.00	KIT, CASE, LTHER, W/DPOST, W/RNGS, PREM Only for use with XL portables that do not have the LTE option installed and using standard (XV-PA3V) or UL C1D2 batteries
N	XV-HC7S	155.00	CASE, LTHR, NO D-POST, W/RINGS, PREMIUM Only for use with XL portables that do not have the LTE option installed and using standard batteries (XV-PA3V)
N	XV-HC4K	145.00	KIT, CASE, LEATHER, W/DPOST, PREM Only for use with XL portables that do not have the LTE option installed and using standard (XV-PA3V) or UL C1D2 batteries



Band: VHF, UHF, 700/800, 900

Product Code: XV

E/C	Model No.	List Price \$	Description			
11 . Misc	11. Miscellaneous					
Connecto	Connectors					
N	XV-ZN7V	10.00	COVER, SIDE CONNECTOR, XL-150P			
Cables	Cables					
N	XV-CJ4A	230.00	CABLE, DATA INTERFACE, XL-150P			
N	XV-CJ3A	170.00	CABLE, USB, PROGRAMMING			
N	XV-CJ3B	170.00	CABLE, KVL, KEY LOADING			
S	14035-6100-A1	170.00	KFD CABLE, TIA ADAPTER Enables loading of encryption keys			
			from the Tait KFD to an XL portable			
Warranty						
N	XV-Y1EWP	100.00	SERVICE ASSIST, EXT WARRANTY 1YR, XL150P			
N	XV-Y2EWP	150.00	SERVICE ASSIST, EXT WARRANTY 2YR, XL150P			
N	XV-Y3EWP	200.00	SERVICE ASSIST, EXT WARRANTY 3YR, XL150P			
Manuals						
V	MM200XL	65.00	MANUAL, MAINT, XL SERIES			
V	MM100BN	35.00	MANUAL, USER, BEON CLIENT			



Band: VHF/UHF, 700/800 Product Code: XN

Issued: 09/29/22



Midnight Black Full Keypad

The XL-95P portables are multi-application radios that can operate on the following systems:

ProVoice[™]

• P25 Trunking

Conventional

• EDACS®

• P25 Conventional

All XL-95P orders must be placed through the Product Configurator. The following is for information only. Transceiver, Antenna, and Battery must be ordered for a complete operating radio package.

Model No.	List Price \$	Description			
1. Transceiver (All models below include the P25 Conventional Operational Mode Package)					
ıd					
XN-PF78M	2,200.00	PORTABLE, XL-95P, 7/800 MHZ, BLK			
XN-PFVUM	2,300.00	PORTABLE, XL-95P, 136-522 MHZ, BLK			
a (Select one)					
XN-NC8D	45.00	ANTENNA, WHIP, 1/2 WAVE 762-870 MHZ			
XN-NC8F	40.00	ANTENNA, WHIP, 1/4 WAVE, 762-870 MHZ			
XN-NC5Z	110.00	ANTENNA, FLEX, HELICAL, 136-870 MHZ			
XN-NC8E	60.00	ANTENNA, WHIP, DUAL-BAND, UHF/700/800 MHZ			
XN-NC1L	25.00	ANTENNA, 378-430 MHZ, WHIP			
XN-NC5B	25.00	ANTENNA, 378-403 MHZ, HELICAL			
XN-NC1U	25.00	ANTENNA, 403-430 MHZ, HELICAL			
XN-NC1N	25.00	ANTENNA, 440-512 MHZ, WHIP			
	eiver (All models ad XN-PF78M XN-PFVUM a (Select one) XN-NC8D XN-NC8F XN-NC5Z XN-NC5Z XN-NC5E XN-NC1L XN-NC5B XN-NC1U	eiver (All models below include the day of the control of the cont			

For keyloader, see section 9.



Band: VHF/UHF, 700/800 Product Code: XN

Transceiver, Antenna, and Battery must be ordered for a complete operating radio package.

E/C	Model No.	List Price \$	Description		
2. Ante	2. Antenna (Select one) (Cont'd)				
N	XN-NC1F	25.00	ANTENNA, 440-494 MHZ, HELICAL		
N	XN-NC5Y	25.00	ANTENNA, 470-512 MHZ, HELICAL		
N	XN-NC5W	25.00	ANTENNA, 150-174 MHZ, HELICAL, WIDEBAND		
N	XN-NC1C	25.00	ANTENNA, 150-162 MHZ, HELICAL		
N	XN-NC1B	25.00	ANTENNA, 136-151 MHZ, HELICAL		
3. Imm	ersible Mode (This	feature upgrades	the radio to Immersible operation)		
N	XN-PKGMR	250.00	OPTION, IMMERSIBLE RADIO OPERATION (applies to any Operational Mode Feature Package)		
4. Opei	ational Mode Packa	ages*			
NB	XN-P25ED	2,200.00	FEATURE PACKAGE, P25 AND EDACS TRUNKING EDACS includes analog trunking, ProVoice™ digital trunking, Status Message, and Extended Addressing (EA). Supports 800 MHz 9600 Wideband for EDACS only. Does not support any form of EDACS on VHF/UHF		
NB	XN-PKGPT	1,100.00	FEATURE PACKAGE, P25 TRUNKING Includes Status Message, Direct Frequency Entry, and ESK/P25 Personality Lock		
N	BM-PKGCL-XL	365.00	APP, BEON XL RADIO FAMILY BeOn Client License enabling the LTE radio to provide PTT over LTE or WiFi networks. A BeOn Server is required to enable this option		
*All Trunking Operational Mode Packages include Emergency, Dynamic Regroup, ProScan™, Priority System Scan, and 1024 systems/groups					

1024 systems/groups.

5. De	evice Management		
N	RE-XL002	60.00	DEVICE MGMT ANNUAL SUBSCRIPTION
6. HazLoc Options			
N	XN-PA4T	225.00	BATTERY, LI-ION, 3100 MAH, CID2, UL This option upgrades the radio to UL Class I Division 2 hazardous locations. It equips the radio with the necessary markings and a UL battery*

^{*}XL-95P UL CID2 Approval Pending for VHF/UHF model (Date to be announced)



Issued: 09/29/22

Band: VHF/UHF, 700/800 Product Code: XN

Issued: 09/29/22

E/C	Model No.	List Price \$	Description			
7. Encry	7. Encryption Options*					
N	XN-PL4U	0.01	FEATURE, SINGLE-KEY DES ENCRYPTION**			
N	XN-PL9E	0.01	FEATURE, SINGLE-KEY AES ENCRYPTION**			
N	XN-PL8Y	0.01	FEATURE, ENCRYPTION LITE***			
N	XN-PL4D	250.00	FEATURE, DES-CFB			
N	XN-PKG8F	750.00	FEATURE, 256-AES, 64-DES ENCRYPTION			
Option for AES Encrypted Radios						
N	XN-PL7J	1.00	FEATURE, FIPS 140-2 OPERATION LEVEL 1			

^{*}Ordering multi-key AES provides full P25 CAP compliance.

^{***}Encryption Lite is standard on digital operational modes and is not available on EDACS. Encryption Lite must be selected in the Product Configurator.

8. Sof	tware Features		
Softwa	are Options		
N	XN-PL9L	650.00	FEATURE, HIGH VELOCITY DATA TDMA
N	XN-PL5K	350.00	FEATURE, ProFile™ OTAP OVER-THE-AIR PRGM
N	XN-PL9N	325.00	FEATURE, TDMA CC
N	XN-PL9K	300.00	FEATURE, VIDA ID
N	XN-PL8N	300.00	FEATURE, IN-BAND GPS
N	XN-PL4E	250.00	FEATURE, CONVENTIONAL VOTE SCAN
N	XN-PL9V	125.00	FEATURE, USER SAFETY TO ICS
Ν	XN-FW2X	0.01	OPERATION, LOAD NIFOG PERSONALITY
P25 S	oftware Options		
N	XN-PL5L	625.00	FEATURE, P25 OTAR (OVER-THE-AIR-REKEYING)
NB	XN-PKGPD	350.00	FEATURE PACKAGE, P25 DATA Includes HVD-FDMA, MDT, and
			Radio TextLink
N	XN-PL4F	250.00	FEATURE, P25 PHASE 2, TDMA
Ν	XN-PL9F	275.00	FEATURE, P25C FALLBACK/MS FAILSOFT Required for
			Motorola customers using P25C Failsoft on a Motorola System.

This feature is not needed for L3Harris-only systems



^{**}Single-Key DES and Single-Key AES are available for P25 Conventional and P25 Trunked operation. Neither is available for EDACS operation.

Band: VHF/UHF, 700/800 Product Code: XN

E/C	Model No.	List Price \$	Description			
8. Softv	8. Software Features (Cont'd)					
P25 Software Options (Cont'd)						
N	XN-PL9G	275.00	FEATURE, 3000 ALIASES When feature is enabled, users can write all 3000 configured aliases to the radio without incident. When feature is not enabled, users will only be able to use the I-Call list of 255 entries maximum			
N	XN-PL9H	175.00	FEATURE, 250 ZONES Enable this feature if planning to configure radio with more than 50 zones. RPM2 can configure up to 250 zones; however, radio will only store the first 50 if this feature is not enabled.			
N	XN-PL8M	175.00	FEATURE, EDATA			
N	XN-LLA	125.00	FEATURE, LINK LAYER AUTHENTICATION			
N	XN-SP2V	0.01	FEATURE, FEDERAL/INTERNATIONAL STANDARD This feature can only be configured for customers that are NOT FCC regulated such as Federal (NTIA) and International customers			

9. Battery (Select one)

For best battery lifecycle quality, shipment of batteries near deployment is advised. For deployment schedules greater than 9 months, shipping batteries separately, at a later date, is recommended. Storing battery packs is not recommended because the chemicals in the battery degrade over time and this affects the functionality of the battery. Batteries that have been stored for longer than their warranty period (12 months) may become nonfunctional and will not be covered under the L3Harris battery warranty.

N N	XN-PA3R XN-PA4V	105.00 105.00	BATTERY, LI-ION, 3100 MAH BATTERY, LI-ION, 3100 MAH, ALT Compatible with the following chargers: XN-CH5X, XN-CH5Y, and XN-CH5A
Battery E	nclosure (Optional)		
N	XN-PA3S	75.00	BATTERY, AA CLAMSHELL Enclosure for AA batteries which are not included. Lithium AA batteries are recommended for use
10. Charg	gers		
Rapid Cha	argers		
N	XN-CH5X	150.00	CHARGER,1-BAY, TRI-CHEMISTRY
N	XN-CH5Y	825.00	CHARGER, 6-BAY, TRI-CHEMISTRY
N	XN-CH5A	895.00	CHARGER, 6-BAY, LI BATTERY, P/XG/XL RADIOS
N	XN-AE4A	100.00	WALL MOUNT KIT, CHARGER, 6-BAY, LI-ION/POLY
N	XN-CH6G	925.00	CHARGER, DESKTOP, 6-BAY, XTRM, XL-95
Vehicular	Chargers		
N	XN-CH6J	250.00	VEHICULAR CHARGER, XL CONNECT



Issued: 09/29/22

XL-95P PORTABLES

Band: VHF/UHF, 700/800 Product Code: XN

E/C	Model No.	List Price \$	Description			
11 . Aud	L1. Audio Accessories					
N	XN-CJ2U	175.00	ADAPTER, XL-95P, 6-PIN HIROSE			
Speaker	r Microphones					
N	XN-AE1V	299.00	SPEAKER MIC, WIRELESS, BLUETOOTH, ADVANCED			
N	XN-AE2T	299.00	SPEAKER MIC, WIRELESS, BLUETOOTH, ADV, ANZ For use in Australia and New Zealand			
N	XN-AE4C	285.00	SPEAKER MIC, RUGGED, COILED, HI-VIS Includes Yellow Rubber PTT Button, Emergency Button, Yellow Removable Grill, Accessory Jack, and Watertight Accessory Connector. For use with all XL-95P portables including UL CID2 Hazardous Location rated*			
N	XN-AE6C	260.00	SPEAKER MIC, RUGGED, COILED Includes Rubber PTT Button, Emergency Button, and Watertight Accessory Connector. For use with all XL-95P portables including UL CID2 Hazardous Location rated*			
N	XN-AE6M	175.00	SPEAKER MIC, PUBLIC SAFETY, STRAIGHT, 18 IN. Includes Rubber PTT Button, Emergency Button, 2-Position Volume Control, Earphone Jack, and Antenna Port. (Order antenna separately)			
N	XN-AE6L	175.00	SPEAKER MIC, STRAIGHT, 25.6 IN. Includes Rubber PTT Button, Emergency Button, 2-Position Volume Control, Earphone Jack, and Antenna Port. (Order antenna separately)			
N	XN-AE6N	175.00	SPEAKER MIC, STRAIGHT, 30 IN. Includes Rubber PTT Button, Emergency Button, 2-Position Volume Control, Earphone Jack, and Antenna Port. (Order antenna separately)			
N	XN-AE9D	175.00	SPEAKER MIC Includes Rubber PTT Button, Emergency Button, 2-Position Volume Control, and Earphone Jack. For use with all XL-95P portables including UL CID2 Hazardous Location rated*			
N	XN-AE6A	160.00	SPEAKER MIC, COILED Includes Rubber PTT Button, Emergency Button, 2-Position Volume Control, and Earphone Jack. For use with all XL-95P portables including UL CID2 Hazardous Location rated*			

^{*}XL-95P UL CID2 Approval Pending for VHF/UHF model (Date to be announced)



Band: VHF/UHF, 700/800 Product Code: XN

E/C	Model No.	List Price \$	Description
11. Audi	o Accessories (Con	t'd)	
Speaker	Microphones (Cont	d)	
N	XN-AE1K	65.00	EARPHONE, SPEAKER MIC, RIGHT ANGLE, 2.5 MM Includes the Cable with 2.5 mm Plug, Transducer, Acoustic Tube, and Earpiece
N	XN-AE3Z	65.00	EARPHONE, LAPEL MICROPHONE For use with Speaker/Mics that have earphone jack. For use with all XL-95P portables including UL CID2 Hazardous Location rated*

*XL-95P UL CID2 Approval Pending for VHF/UHF model (Date to be announced)

12. Carrying Accessories					
N	XN-HC4A	60.00	BELT LOOP, LEATHER, PREMIUM		
N	XN-HC7T	35.00	BELT LOOP, LEATHER WITH SWIVEL		
N	XN-HC2G	20.00	BELT CLIP, STANDARD, XL-95		
N	XN-HC2E	15.00	STRAP, LEATHER RETAINING, XL-95		
Standard	Standard Cases				
N	XN-HC2C	130.00	CASE, LEATHER, W/BELT LOOP, XL-95		
N	XN-HC2D	100.00	CASE, LEATHER, W/SHOULDER STRP, XL-95		
N	XN-HC2A	80.00	CASE, BLACK NYLON, W/BELT LOOP, XL-95		
N	XN-HC3Z	75.00	CASE, NYLON, TACTICAL GREEN, MOLLE STRAP		



Issued: 09/29/22

XL-95P PORTABLES

Band: VHF/UHF, 700/800 Product Code: XN

E/C	Model No.	List Price \$	Description		
13. Misc	13. Miscellaneous				
Knob Kit					
N	XN-ZN2J	25.00	KIT, OVERSIZE KNOB, XL-95		
Cables					
N	XN-CJ4E	550.00	CABLE, XL95P, TTL/USB PROGRAMMING		
N	XN-CJ3A	250.00	CABLE, USB PROGRAMMING		
Warranty	•				
N	XN-Y1EWP	100.00	SERVICE ASSIST, EXT WARRANTY 1YR, XL95P		
N	XN-Y2EWP	150.00	SERVICE ASSIST, EXT WARRANTY 2YR, XL95P		
N	XN-Y3EWP	200.00	SERVICE ASSIST, EXT WARRANTY 3YR, XL95P		
Manuals					
V	MM950XN	65.00	MANUAL, MAINT, XL PORTABLE For XL-95P and XL-45P		
V	MM100BN	35.00	MANUAL, USER, BEON CLIENT		



This page intentionally blank



XL-45P PORTABLES

Band: VHF/ UHF,700/800 Product Code: XK



Gray Full Keypad

The XL-45P portables are multi-application radios that can operate on the following systems:

• P25 Trunking

• P25 Conventional

Conventional

All XL-45P orders must be placed through the Product Configurator. The following is for information only. Transceiver, Antenna, and Battery must be ordered for a complete operating radio package.

	, ,					
E/C	Model No.	List Price \$	Description			
1. Tran	1. Transceiver (All models below include the P25 Phase 1 Trunking and Conventional Operational Mode					
Packag	(e)					
Full Ke	ypad					
С	XK-PF78B	2,200.00	PORTABLE, XL-45P, 7/800 MHZ, PH1, GRAY			
С	XK-PF78B-C	2,100.00	PORTABLE, XL-45P, 7/800 MHZ, CONV, WIFI, GRAY			
С	XK-PFVUB	2,300.00	PORTABLE, XL-45P, 136-522 MHZ, PH1, GRAY			
С	XK-PFVUB-C	2,200.00	PORTABLE, XL-45P, 136-522M, CONV, WIFI, GRAY			
2. Ante	enna (Select one)					
N	XK-NC8D	45.00	ANTENNA, WHIP, 1/2 WAVE 762-870 MHZ			
N	XK-NC8F	40.00	ANTENNA, WHIP, 1/4 WAVE, 762-870 MHZ			
N	XK-NC5Z	110.00	ANTENNA, FLEX, HELICAL, 136-870 MHZ			
N	XK-NC8E	60.00	ANTENNA, WHIP, DUAL-BAND, UHF/700/800 MHZ			
N	XK-NC1L	25.00	ANTENNA, 378-430 MHZ, WHIP			

For keyloader, see section 9.



Band: VHF/ UHF,700/800 Product Code: XK

Transceiver, Antenna, and Battery must be ordered for a complete operating radio package.

	,	,	and the first of the first particular partic			
E/C	Model No.	List Price \$	Description			
2. Ante	enna (Select one) (C	ont'd)				
N	XK-NC5B	25.00	ANTENNA, 378-403 MHZ, HELICAL			
N	XK-NC1U	25.00	ANTENNA, 403-430 MHZ, HELICAL			
N	XK-NC1N	25.00	ANTENNA, 440-512 MHZ, WHIP			
N	XK-NC1F	25.00	ANTENNA, 440-494 MHZ, HELICAL			
N	XK-NC5Y	25.00	ANTENNA, 470-512 MHZ, HELICAL			
N	XK-NC5W	25.00	ANTENNA, 150-174 MHZ,HELICAL,WIDEBAND			
N	XK-NC1C	25.00	ANTENNA, 150-162 MHZ, HELICAL			
N	XK-NC1B	25.00	ANTENNA, 136-151 MHZ, HELICAL			
3. Oper	3. Operational Mode Packages*					
N	BM-PKGCL-XL	365.00	APP, BEON XL RADIO FAMILY BeOn Client License enabling the LTE radio to provide PTT over LTE or WiFi networks. A BeOn Server is required to enable this option			

*All Trunking Operational Mode Packages include Emergency, Dynamic Regroup, ProScan™, Priority System Scan, and 1024 systems/groups.

4. D	evice Management		
Ν	RE-XL002	60.00	DEVICE MGMT ANNUAL SUBSCRIPTION
5. E	ncryption Options		
Ν	XK-PL4U	0.01	FEATURE, SINGLE-KEY DES ENCRYPTION*
Ν	XK-PL9E	0.01	FEATURE, SINGLE-KEY AES ENCRYPTION*
Ν	XK-PL8Y	0.01	FEATURE, ENCRYPTION LITE**

^{*}Single-Key DES and Single-Key AES are available for P25 Conventional and P25 Trunked operation.



Issued: 09/29/22

^{**}Encryption Lite is standard on digital operational modes. Encryption Lite must be selected in the Product Configurator.

XL-45P PORTABLES

Band: VHF/ UHF,700/800 Product Code: XK

E/C	Model No.	List Price \$	Description		
6. Software Features					
Softwar	e Options				
N	XK-PL9L	650.00	FEATURE, HIGH VELOCITY DATA TDMA		
NB	XK-PKGPD	350.00	FEATURE PACKAGE, P25 DATA Includes HVD-FDMA, MDT, and Radio TextLink		
N	XK-PL5K	350.00	FEATURE, ProFile™ OTAP OVER-THE-AIR PRGM		
N	XK-PL9A	350.00	FEATURE, WI-FI OPERATION		
N	XK-PL9N	325.00	FEATURE, TDMA CC		
N	XK-PL9K	300.00	FEATURE, VIDA ID		
N	XK-PL8N	300.00	FEATURE, IN-BAND GPS		
N	XK-PL4M	275.00	FEATURE, GPS OPERATION		
N	XK-PL4F	250.00	FEATURE, P25 PHASE 2, TDMA		
N	XK-PL4E	250.00	FEATURE, CONVENTIONAL VOTE SCAN		
N	XK-PL9V	125.00	FEATURE, USER SAFETY TO ICS		
N	XK-FW2X	0.01	OPERATION, LOAD NIFOG PERSONALITY		
P25 Sof	tware Options				
N	XK-PL9F	275.00	FEATURE, P25C FALLBACK/MS FAILSOFT Required for Motorola customers using P25C Failsoft on a Motorola System. This feature is not needed for L3Harris-only systems		
N	XK-PL9G	275.00	FEATURE, 3000 ALIASES When feature is enabled, users can write all 3000 configured aliases to the radio without incident. When feature is not enabled, users will only be able to use the I-Call list of 255 entries maximum		
N	XK-PL9H	175.00	FEATURE, 250 ZONES Enable this feature if planning to configure radio with more than 50 zones. RPM2 can configure up to 250 zones; however, radio will only store the first 50 if this feature is not enabled.		
N	XK-PL8M	175.00	FEATURE, EDATA		
N	XK-LLA	125.00	FEATURE, LINK LAYER AUTHENTICATION		
N	XK-SP2V	0.01	FEATURE, FEDERAL/INTERNATIONAL STANDARD This feature can only be configured for customers that are NOT FCC regulated such as Federal (NTIA) and International customers		



Band: VHF/ UHF,700/800 Product Code: XK

E/	С	Model No.	List Price \$	Description
		<i>t</i>		

7. Battery (Select one)

For best battery lifecycle quality, shipment of batteries near deployment is advised. For deployment schedules greater than 9 months, shipping batteries separately, at a later date, is recommended. Storing battery packs is not recommended because the chemicals in the battery degrade over time and this affects the functionality of the battery. Batteries that have been stored for longer than their warranty period (12 months) may become nonfunctional and will not be covered under the L3Harris battery warranty.

Turiction	nat and witt not be cove	red dilder the L	Sharis battery warranty.
N N	XK-PA3R XK-PA4V	105.00 105.00	BATTERY, LI-ION, 3100 MAH BATTERY, LI-ION, 3100 MAH, ALT Compatible with the following chargers: XK-CH5X, XK-CH5Y, and XK-CH5A
Battery	Enclosure (Optional)		
N	XK-PA3S	75.00	BATTERY, AA CLAMSHELL Enclosure for AA batteries which are not included. Lithium AA batteries are recommended for use
8. Cha	rgers		
Rapid (Chargers		
N	XK-CH5X	150.00	CHARGER,1-BAY, TRI-CHEMISTRY
N	XK-CH6G	925.00	CHARGER, DESKTOP, 6-BAY, XTRM, XL-45
N	XK-CH5Y	825.00	CHARGER, 6-BAY, TRI-CHEMISTRY
N	XK-CH5A	895.00	CHARGER, 6-BAY, LI BATTERY, P/XG/XL RADIOS
N	XK-AE4A	100.00	WALL MOUNT KIT, CHARGER, 6-BAY, LI-ION/POLY
Vehicu	lar Chargers		
N	XK-CH6J	250.00	VEHICULAR CHARGER, XL CONNECT



XL-45P PORTABLES

Band: VHF/ UHF,700/800 Product Code: XK

E/C	Model No.	List Price \$	Description
9. Audi	o Accessories		
N	XK-CJ2U	175.00	ADAPTER, XL-45P, 6-PIN HIROSE
Speake	r Microphones		
N	XK-AE1V	299.00	SPEAKER MIC, WIRELESS, BLUETOOTH, ADVANCED
N	XK-AE2T	299.00	SPEAKER MIC, WIRELESS, BLUETOOTH, ADV, ANZ For use in Australia and New Zealand
N	XK-AE4C	285.00	SPEAKER MIC, RUGGED, COILED, HI-VIS Includes Yellow Rubber PTT Button, Emergency Button, Yellow Removable Grill, Accessory Jack, and Watertight Accessory Connector.
N	XK-AE6C	260.00	SPEAKER MIC, RUGGED, COILED Includes Rubber PTT Button, Emergency Button, and Watertight Accessory Connector
N	XK-AE6M	175.00	SPEAKER MIC, PUBLIC SAFETY, STRAIGHT, 18 IN. Includes Rubber PTT Button, Emergency Button, 2-Position Volume Control, Earphone Jack, and Antenna Port. (Order antenna separately)
N	XK-AE6L	175.00	SPEAKER MIC, STRAIGHT, 25.6 IN. Includes Rubber PTT Button, Emergency Button, 2-Position Volume Control, Earphone Jack, and Antenna Port. (Order antenna separately)
N	XK-AE6N	175.00	SPEAKER MIC, STRAIGHT, 30 IN. Includes Rubber PTT Button, Emergency Button, 2-Position Volume Control, Earphone Jack, and Antenna Port. (Order antenna separately)
N	XK-AE9D	175.00	SPEAKER MIC Includes Rubber PTT Button, Emergency Button, 2-Position Volume Control, and Earphone Jack.
N	XK-AE6A	160.00	SPEAKER MIC, COILED Includes Rubber PTT Button, Emergency Button, 2-Position Volume Control, and Earphone Jack
N	XK-AE1K	65.00	EARPHONE, SPEAKER MIC, RIGHT ANGLE, 2.5 MM Includes the Cable with 2.5 mm Plug, Transducer, Acoustic Tube, and Earpiece
N	XK-AE3Z	65.00	EARPHONE, LAPEL MICROPHONE For use with Speaker/Mics that have earphone jack.



Band: VHF/ UHF,700/800 Product Code: XK

10. Carrying Accessories N XK-HC4A 60.00 BELT LOOP, LEATHER, PREMIUM N XK-HC7T 35.00 BELT LOOP, LEATHER WITH SWIVEL N XK-HC2G 20.00 BELT CLIP, STANDARD, XL-45 N XK-HC2E 15.00 STRAP, LEATHER RETAINING, XL-45 Standard Cases N XK-HC2C 130.00 CASE, LEATHER, W/BELT LOOP, XL-45 N XK-HC2D 100.00 CASE, LEATHER, W/SHOULDER STRP, XL-45 N XK-HC2A 80.00 CASE, BLACK NYLON, W/BELT LOOP, XL-45 N XK-HC3Z 75.00 CASE, NYLON, TACTICAL GREEN, MOLLE STRAP 11. Miscellaneous Knob Kit N XK-ZN2J 25.00 KIT, OVERSIZE KNOB, XL-45	
N XK-HC7T 35.00 BELT LOOP, LEATHER WITH SWIVEL N XK-HC2G 20.00 BELT CLIP, STANDARD, XL-45 N XK-HC2E 15.00 STRAP, LEATHER RETAINING, XL-45 Standard Cases N XK-HC2C 130.00 CASE, LEATHER, W/BELT LOOP, XL-45 N XK-HC2D 100.00 CASE, LEATHER, W/SHOULDER STRP, XL-45 N XK-HC2A 80.00 CASE, BLACK NYLON, W/BELT LOOP, XL-45 N XK-HC3Z 75.00 CASE, NYLON, TACTICAL GREEN, MOLLE STRAP 11. Miscellaneous Knob Kit	
N XK-HC2G 20.00 BELT CLIP, STANDARD, XL-45 N XK-HC2E 15.00 STRAP, LEATHER RETAINING, XL-45 Standard Cases N XK-HC2C 130.00 CASE, LEATHER, W/BELT LOOP, XL-45 N XK-HC2D 100.00 CASE, LEATHER, W/SHOULDER STRP, XL-45 N XK-HC2A 80.00 CASE, BLACK NYLON, W/BELT LOOP, XL-45 N XK-HC3Z 75.00 CASE, NYLON, TACTICAL GREEN, MOLLE STRAP 11. Miscellaneous Knob Kit	
N XK-HC2E 15.00 STRAP, LEATHER RETAINING, XL-45 Standard Cases N XK-HC2C 130.00 CASE, LEATHER, W/BELT LOOP, XL-45 N XK-HC2D 100.00 CASE, LEATHER, W/SHOULDER STRP, XL-45 N XK-HC2A 80.00 CASE, BLACK NYLON, W/BELT LOOP, XL-45 N XK-HC3Z 75.00 CASE, NYLON, TACTICAL GREEN, MOLLE STRAP 11. Miscellaneous Knob Kit	
Standard Cases N XK-HC2C 130.00 CASE, LEATHER, W/BELT LOOP, XL-45 N XK-HC2D 100.00 CASE, LEATHER, W/SHOULDER STRP, XL-45 N XK-HC2A 80.00 CASE, BLACK NYLON, W/BELT LOOP, XL-45 N XK-HC3Z 75.00 CASE, NYLON, TACTICAL GREEN, MOLLE STRAP 11. Miscellaneous Knob Kit	
N XK-HC2C 130.00 CASE, LEATHER, W/BELT LOOP, XL-45 N XK-HC2D 100.00 CASE, LEATHER, W/SHOULDER STRP, XL-45 N XK-HC2A 80.00 CASE, BLACK NYLON, W/BELT LOOP, XL-45 N XK-HC3Z 75.00 CASE, NYLON, TACTICAL GREEN, MOLLE STRAP 11. Miscellaneous Knob Kit	
N XK-HC2D 100.00 CASE, LEATHER, W/SHOULDER STRP, XL-45 N XK-HC2A 80.00 CASE, BLACK NYLON, W/BELT LOOP, XL-45 N XK-HC3Z 75.00 CASE, NYLON, TACTICAL GREEN, MOLLE STRAP 11. Miscellaneous Knob Kit	
N XK-HC2A 80.00 CASE, BLACK NYLON, W/BELT LOOP, XL-45 N XK-HC3Z 75.00 CASE, NYLON, TACTICAL GREEN, MOLLE STRAP 11. Miscellaneous Knob Kit	
N XK-HC3Z 75.00 CASE, NYLON, TACTICAL GREEN, MOLLE STRAP 11. Miscellaneous Knob Kit	
11. Miscellaneous Knob Kit	
Knob Kit	
N XK-ZN2J 25.00 KIT, OVERSIZE KNOB, XL-45	
Cables	
N XK-CJ4E 550.00 CABLE, XL45P, TTL/USB PROGRAMMING	
N XK-CJ3A 250.00 CABLE, USB PROGRAMMING	
Warranty	
N XK-Y1EWP 100.00 SERVICE ASSIST, EXT WARRANTY 1YR, XL45P	
N XK-Y2EWP 150.00 SERVICE ASSIST, EXT WARRANTY 2YR, XL45P	
N XK-Y3EWP 200.00 SERVICE ASSIST, EXT WARRANTY 3YR, XL45P	
Manuals	
V MM950XN 65.00 MANUAL, MAINT, XL PORTABLE For XL-95P and XL-45P	
V MM100BN 35.00 MANUAL, USER, BEON CLIENT	



Issued: 09/29/22

Band: 700/800, UHF, VHF

Issued: 01/30/23

Product Code: EV



The XG-75Pe portables are multi-application radios that can operate on the following systems:

• EDACS®

• P25 Trunking

Conventional

ProVoice[™]

• P25 Conventional

The portables have an A-B-C switch.

All XG-75P orders must be placed through the Product Configurator. The following is for information only.

Transceiver, Antenna, and Battery must be ordered for a complete operating radio package.

Hanse	eiver, Amterma, amu	battery must be	ordered for a complete operating radio package.		
E/C	Model No.	List Price \$	Description		
1. Transceiver (All models below include the P25 Conventional Operational Mode Package)					
System '	768-861 MHz				
С	EVXG-PF78YE	1,720.00	PORTABLE, XG-75PE, 768-861 MHZ, SYS, BLK-YEL		
С	EVXG-PF78ME	1,720.00	PORTABLE, XG-75PE, 768-861 MHZ, SYS, BLACK		
С	EVXG-PF78BE	1,690.00	PORTABLE, XG-75PE, 768-861 MHZ, SYS, BLK-GRY		
2. Anter	nna (Select one) (A	ll antenna options	are compatible with the UL radio option)		
N	EV-NC8D	45.00	ANTENNA, ENHANCED, WHIP, 1/2 WAVE 762-870 MHZ		
N	EV-NC8F	40.00	ANTENNA, ENHANCED, WHIP, 1/4 WAVE 762-870 MHZ		
N	MAEV-NNC5X	40.00	ANTENNA, 764-870 MHZ, 1/4 WAVE, WHIP, FM		
N	EV-NC7A	30.00	ANTENNA, 764-870 MHZ, 1/2 WAVE, WHIP		
N	MAEV-NNC5K	30.00	ANTENNA, 764-870 MHZ, 1/2 WAVE, WHIP, FM		

For keyloader, see section 9.



Band: 700/800, UHF, VHF

Product Code: EV







Black-Yellow System



Issued: 01/30/23

Midnight Black System

The XG-75Pe portables are multi-application radios that can operate on the following systems:

• EDACS®

P25 Trunking

Conventional

ProVoice[™]

• P25 Conventional

The portables have an A-B-C switch.

All XG-75P orders must be placed through the Product Configurator. The following is for information only. Transceiver, Antenna, and Battery must be ordered for a complete operating radio package.

E/C	Model No.	List Price \$	Description		
1. Transceiver (All models below include the P25 Conventional Operational Mode Package)					
Scan 768-861 MHz					
С	EVXG-PB78YE	1,555.00	PORTABLE, XG-75PE, 768-861 MHZ, SCAN, BLK-YEL		
С	EVXG-PB78ME	1,555.00	PORTABLE, XG-75PE, 768-861 MHZ, SCAN, BLACK		
С	EVXG-PB78BE	1,535.00	PORTABLE, XG-75PE, 768-861 MHZ, SCAN, BLK-GRY		
2. Anter	nna (Select one) (Al	l antenna option	s are compatible with the UL radio option)		
N	EV-NC8D	45.00	ANTENNA, ENHANCED, WHIP, 1/2 WAVE 762-870 MHZ		
N	EV-NC8F	40.00	ANTENNA, ENHANCED, WHIP, 1/4 WAVE 762-870 MHZ		
N	MAEV-NNC5X	40.00	ANTENNA, 764-870 MHZ, 1/4 WAVE, WHIP, FM		
N	EV-NC7A	30.00	ANTENNA, 764-870 MHZ, 1/2 WAVE, WHIP		
N	MAEV-NNC5K	30.00	ANTENNA, 764-870 MHZ, 1/2 WAVE, WHIP, FM		

For keyloader, see section 9.



Band: 700/800, UHF, VHF

Issued: 01/30/23

Product Code: EV



The XG-75Pe portables are multi-application radios that can operate on the following systems:

• EDACS®

• P25 Trunking

Conventional

ProVoice[™]

• P25 Conventional

The portables have an A-B-C switch.

All XG-75P orders must be placed through the Product Configurator. The following is for information only. Transceiver, Antenna, and Battery must be ordered for a complete operating radio package.

E/C	Model No.	List Price \$	Description		
1. Transceiver (All models below include the P25 Conventional Operational Mode Package)					
System 4	150-512 MHz				
С	EVXG-PFU4YE	1,875.00	PORTABLE, XG-75PE, 450-512 MHZ, SYS, BLK-YEL		
С	EVXG-PFU4BE	1,850.00	PORTABLE, XG-75PE, 450-512 MHZ, SYS, BLK-GRY		
Scan 450)-512 MHz				
С	EVXG-PBU4YE	1,700.00	PORTABLE, XG-75PE, 450-512 MHZ, SCAN, BLK-YEL		
С	EVXG-PBU4BE	1,675.00	PORTABLE, XG-75PE, 450-512 MHZ, SCAN, BLK-GRY		
2. Antenna (Select one) (All antenna options are compatible with the UL radio option)					
N	MAEV-NNC1N	25.00	ANTENNA, 440-512 MHZ, WHIP		
N	MAEV-NNC5Y	25.00	ANTENNA, 470-512 MHZ, HELICAL		
N	EVXG-NC1F	25.00	ANTENNA, 440-494 MHZ, HELICAL		

For keyloader, see section 9.



Band: 700/800, UHF, VHF

Product Code: EV



The XG-75P portables are multi-application radios that can operate on the following systems:

• EDACS®

P25 Trunking

Conventional

ProVoice[™]

• P25 Conventional

All XG-75P orders must be placed through the Product Configurator. The following is for information only. Transceiver, Antenna, and Battery must be ordered for a complete operating radio package.

E/C	Model No.	List Price \$	Description		
1. Tran	sceiver (All models	below include th	e P25 Conventional Operational Mode Package)		
System	378-470 MHz				
С	EVXG-PFU1Y	1,875.00	PORTABLE, XG-75, 378-470 MHZ, SYS, BLK-YEL		
С	EVXG-PFU1M	1,875.00	PORTABLE, XG-75, 378-470 MHZ, SYS, MIDNT BLK		
С	EVXG-PFU1G	1,875.00	PORTABLE, XG-75, 378-470 MHZ, SYS, TAC GRN		
С	EVXG-PFU1B	1,850.00	PORTABLE, XG-75, 378-470 MHZ, SYS, BLK-GRY		
С	EVXG-PFU2Y	2,400.00	PORTABLE, XG-75, 378-470 MHZ, SYS, 0.1W, YEL		
С	EVXG-PFU2B	2,375.00	PORTABLE, XG-75, 378-470 MHZ, SYS, 0.1W, GRY		
2. Antenna (Select one) (All antenna options are compatible with the UL radio option)					
N	EVXG-NC1L	25.00	ANTENNA, 378-430 MHZ, WHIP, FM		
N	EVXG-NC5B	25.00	ANTENNA, 378-403 MHZ, HELICAL, FM		
N	EVXG-NC1F	25.00	ANTENNA, 440-494 MHZ, HELICAL This antenna operates up to		
			470 MHz on the XG-75		
N	EVXG-NC1U	25.00	ANTENNA, 403-430 MHZ, HELICAL, FM		
For koy	laadar aaa aastian	0			

For keyloader, see section 9.

EXPORT CONTROL NOTE: Our products may require a validated Export License issued by the Department of Commerce prior to exporting from the United States.



Issued: 01/30/23

Band: 700/800, UHF, VHF

Issued: 01/30/23

Product Code: EV



The XG-75P portables are multi-application radios that can operate on the following systems:

• EDACS®

• P25 Trunking

Conventional

ProVoice[™]

• P25 Conventional

All XG-75P orders must be placed through the Product Configurator. The following is for information only. Transceiver, Antenna, and Battery must be ordered for a complete operating radio package.

		-	
E/C	Model No.	List Price \$	Description
1. Tran	nsceiver (All models	below include th	e P25 Conventional Operational Mode Package)
Scan 3	78-470 MHz		
С	EVXG-PBU1Y	1,700.00	PORTABLE, XG-75, 378-470 MHZ, SCAN, BLK-YEL
С	EVXG-PBU1B	1,675.00	PORTABLE, XG-75, 378-470 MHZ, SCAN, BLK-GRY
С	EVXG-PBU2Y	2,175.00	PORTABLE, XG-75, 378-470 MHZ, SCAN, 0.1W, YEL
С	EVXG-PBU2B	2,150.00	PORTABLE, XG-75, 378-470 MHZ, SCAN, 0.1W, GRY
2. Ante	enna (Select one) (A	ll antenna option	s are compatible with the UL radio option)
N	EVXG-NC1L	25.00	ANTENNA, 378-430 MHZ, WHIP, FM
N	EVXG-NC5B	25.00	ANTENNA, 378-403 MHZ, HELICAL, FM
N	EVXG-NC1F	25.00	ANTENNA, 440-494 MHZ, HELICAL This antenna operates up to
			470 MHz on the XG-75
N	EVXG-NC1U	25.00	ANTENNA, 403-430 MHZ, HELICAL, FM
For koy	deader see section	0	

For keyloader, see section 9.



Band: 700/800, UHF, VHF

Product Code: EV



The XG-75P portables are multi-application radios that can operate on the following systems:

• EDACS®

P25 Trunking

Conventional

ProVoice[™]

• P25 Conventional

All XG-75P orders must be placed through the Product Configurator. The following is for information only. Transceiver, Antenna, and Battery must be ordered for a complete operating radio package.

	•	•					
E/C	Model No.	List Price \$	Description				
1. Tran	1. Transceiver (All models below include the P25 Conventional Operational Mode Package)						
System	System 136-174 MHz						
С	EVXG-PFV1Y	1,875.00	PORTABLE, XG-75, 136-174 MHZ, SYS, BLK-YEL				
С	EVXG-PFV1M	1,875.00	PORTABLE, XG-75, 136-174 MHZ, SYS, MIDNT BLK				
С	EVXG-PFV1G	1,875.00	PORTABLE, XG-75, 136-174 MHZ, SYS, TAC GRN				
С	EVXG-PFV1B	1,850.00	PORTABLE, XG-75, 136-174 MHZ, SYS, BLK-GRY				
Scan 13	36-174 MHz						
С	EVXG-PBV1Y	1,700.00	PORTABLE, XG-75, 136-174 MHZ, SCAN, BLK-YEL				
С	EVXG-PBV1B	1,675.00	PORTABLE, XG-75, 136-174 MHZ, SCAN, BLK-GRY				
2. Ante	2. Antenna (Select one) (All antenna options are compatible with the UL radio option)						
N	EVXG-NC5W	25.00	ANTENNA, 150-174- MHZ, HELICAL WIDEBAND, FM				
N	EVXG-NC1C	25.00	ANTENNA, 150-162 MHZ, HELICAL, FM				
N	EVXG-NC1B	25.00	ANTENNA, 136-151 MHZ, HELICAL, FM				

For keyloader, see section 9.

EXPORT CONTROL NOTE: Our products may require a validated Export License issued by the Department of Commerce prior to exporting from the United States.



Issued: 01/30/23

Band: 700/800, UHF, VHF Product Code: EV

E/C	Model No.	List Price \$	Description
3. Imme	rsible Mode (This	feature upgrades	the radio to Immersible operation.)
N	MAEV-PKGMR	250.00	OPTION, IMMERSIBLE RADIO OPERATION (applies to any Operational Mode Feature Package)
4. Opera	tional Mode Packa	iges*	
NB NB NB	MAEV-PKGPT MAEV-PKGED EV-P25ED	1,025.00 1,025.00 1,550.00	FEATURE PACKAGE, P25 TRUNKING FEATURE PACKAGE, EDACS TRUNKING FEATURE PACKAGE, P25 TRUNKING & EDACS
	ing Operational Mod tems/groups.		Emergency, Dynamic Regroup, ProScan™, Priority System Scan, and
5. HazLo	c Option (This fea	ture upgrades the	radio to Intrinsically Safe)
N	EV-PA3Y	225.00	BATTERY, LI-ION, 3100 MAH, CID1, UL This option upgrades the radio to UL Intrinsically Safe. It equips the radio with the necessary markings and certifications and a UL C1D1 battery.
6. Encry	ption Options*		
N N N N N	EV-PL4U EV-PL9E EV-PL8Y MAEV-NPL3V MAEV-NPL7M MAEV-PKG8F	0.01 0.01 0.01 425.00 525.00 650.00	FEATURE, SINGLE-KEY DES ENCRYPTION** FEATURE, SINGLE-KEY AES ENCRYPTION** FEATURE, ENCRYPTION LITE*** FEATURE, 64B-DES Encryption for P25 and ProVoice FEATURE, 256B-AES Encryption for P25 FEATURE, 256-AES, 64-DES ECP Encryption (Includes 256-B AES Encryption for P25 and 64-B DES Encryption for P25 & ProVoice)

^{*}Ordering multi-key AES provides full P25 CAP compliance.



^{**}Single-Key DES and Single-Key AES are available for P25 Conventional and P25 Trunked operation. Neither is available for EDACS operation.

^{***}Encryption Lite is standard on digital operational modes and is not available for EDACS. Encryption Lite must be selected in the Product Configurator.

Band: 700/800, UHF, VHF Product Code: EV

E/C	Model No.	List Price \$	Description	
7. Softv	ware Features			
Softwar	e Options			
N	EV-PL4E	250.00	FEATURE, CONVENTIONAL VOTE SCAN	
N	MAEV-NPL7K	120.00	FEATURE, DIRECT FREQUENCY ENTRY	
N	MAEV-NPL6T	20.00	FEATURE, MDC-1200	
N	EV-SP2V	0.01	FEATURE, FEDERAL/INTERNATIONAL STANDARD This feature can only be configured for customers that are NOT FCC regulated such as Federal (NTIA) and International customers.	
ProVoic	e, EDACS, and P25	Software Options	5	
N	MAEV-NPL3R	0.01	FEATURE, MAXIMUM (1024+) SYSTEMS/GROUPS*	
N	MAEV-NPL5K	300.00	FEATURE, ProFile™ OVER-THE-AIR PROGRAMMING	
N	MAEV-NPL7G	120.00	FEATURE, EDACS SECURITY KEY/P25 PERSONALITY LOCK	
N	MAEV-NPL7N	65.00	FEATURE, RADIO TEXTLINK	
N	MAEV-NPL3Y	60.00	FEATURE, STATUS MESSAGE	
*1024+ 9	systems/groups is a s	standard feature		
ProVoic	e and EDACS Softw	vare Options		
N	EV-PRO	275.00	FEATURE, PROVOICE (Must have Operational Mode Package containing EDACS for this upgrade)	
N	MAEV-NPL3X	225.00	FEATURE, EDACS DATA	
P25 Sof	tware Options			
N	EV-LLA	100.00	FEATURE, LINK LAYER AUTHENTICATION	
N	EV-PL8M	175.00	FEATURE, EDATA	
N	MAEV-NPL7P	225.00	FEATURE, P25 DATA	
N	EVXG-NPL4F	250.00	FEATURE, P25 PHASE 2, TDMA	
N	EV-PL8N	175.00	FEATURE, IN-BAND GPS	
N	MAEV-NPL5L	525.00	FEATURE, P25 OVER-THE-AIR-REKEYING (OTAR)	
8. Battery (Select one)				

8. Battery (Select one)

For best battery lifecycle quality, shipment of batteries near deployment is advised. For deployment schedules greater than 9 months, shipping batteries separately, at a later date, is recommended. Storing battery packs is not recommended because the chemicals in the battery degrade over time and this affects the functionality of the battery. Batteries that have been stored for longer than their warranty period (12 months) may become nonfunctional and will not be covered under the L3Harris battery warranty.

Immersible (Must be ordered with Immersible Mode (MAEV-PKGMR))

	•		* ***
N	EV-PA4B	200.00	BATTERY, LI-ION, 3100 MAH, CID1, UL For use as a spare
			battery with HazLoc radio option EV-PA3Y. Ordering this IS
			battery for use with a non-IS radio does not produce an
			Intrinsically Safe radio.
N	EV-PA3R	105.00	BATTERY, LI-ION, 3100 MAH
Ν	EV-PA4V	105.00	BATTERY, LI-ION, 3100 MAH, ALT Compatible with the
			following chargers: EV-CH5X, EV-CH5Y, and EV-CH5A



Issued: 01/30/23

XG-75P AND XG-75PE PORTABLES

Band: 700/800, UHF, VHF Product Code: EV

(IS) INTRINSICALLY SAFE APPROVALS

An accessory description followed by the symbol FM indicates that the option is approved for use with FM certified Intrinsically Safe radios.

E/C	Model No.	List Price \$	Description
	ery (Select one) (C		
Battery	Enclosure (Optior	nal)	
N	EV-PA3S	75.00	BATTERY, AA CLAMSHELL Enclosure for AA batteries which are not included. Lithium AA batteries are recommended for use
9. Char	gers		
Rapid C	hargers		
N	EV-CH5X	150.00	CHARGER, 1-BAY, TRI-CHEMISTRY
N	EV-CH5A	895.00	CHARGER, 6-BAY, LI BATTERY
N	EV-CH5Y	825.00	CHARGER, 6-BAY, TRI-CHEMISTRY
N	EV-CH6G	925.00	CHARGER, DESKTOP, 6-BAY, XTRM, XG-75
N	MAEV-AE4A	100.00	WALL MOUNT KIT, CHARGER, 6-BAY, LI-ION/POLY
Vehicula	ar Chargers		
N	EV-CH6J	250.00	VEHICULAR CHARGER, XL CONNECT
10. Aud	lio Accessories		
N	EV-CJ2U	175.00	ADAPTER, XG-75, 6-PIN HIROSE
N	EV-AE1S	179.00	BLUETOOTH, COVERT, EARPIECE/MIC/PTT
Speaker	Microphones		
N	MAEV-NAE9R	575.00	SPEAKER MIC, GPS Includes Rubber PTT Button, Emergency Button, and GPS-only Antenna. For use with P25 and EDACS
N	EV-AE4K	350.00	SPEAKER MIC, RUGGED, COILED, HIROSE PORT Includes Coiled Cord, Rubber PTT Button, Emergency Button, Hirose Accessory Jack, and Watertight Accessory Connector
N	EV-AE1V	299.00	SPEAKER MIC, WIRELESS, BLUETOOTH, ADVANCED
N	EV-AE2T	299.00	SPEAKER MIC, WIRELESS, BLUETOOTH, ADV, ANZ For use in Australia and New Zealand



Band: 700/800, UHF, VHF Product Code: EV

(IS) INTRINSICALLY SAFE APPROVALS

An accessory description followed by the symbol FM indicates that the option is approved for use with FM certified Intrinsically Safe radios.

E/C	Model No.	List Price \$	Description				
	10. Audio Accessories (Cont'd)						
Speaker	Microphones (Con	t'd)					
N	EV-AE4C	285.00	SPEAKER MIC, RUGGED, COILED, HI-VIS, FM Includes Yellow Rubber PTT Button, Emergency Button, Yellow Removable Grill, Accessory Jack, and Watertight Accessory Connector. Immersion Rated to 1 Meter.				
N	MAEV-NAE6C	260.00	SPEAKER MIC, RUGGED, COILED, FM Includes Rubber PTT Button, Emergency Button, Coiled Cord, and Watertight Accessory Connector. Immersion Rated to 1 Meter.				
N	MAEV-AE6N	175.00	SPEAKER MIC, PUBLIC SAFETY, STRAIGHT, 30 IN. Includes Rubber PTT Button, Emergency Button, 2-Position Volume Control, Earphone Jack, and Antenna Port. (Order antenna separately)				
N	MAEV-AE6L	175.00	SPEAKER MIC, STRAIGHT, 25.6 IN. Includes Rubber PTT Button, Emergency Button, 2-Position Volume Control, Earphone Jack, and Antenna Port. (Order antenna separately)				
N	MAEV-AE6M	175.00	SPEAKER MIC, PUBLIC SAFETY, STRAIGHT, 18 IN. Includes Rubber PTT Button, Emergency Button, 2-Position Volume Control, Earphone Jack, and Antenna Port. (Order antenna separately)				
N	MAEV-NAE6A	160.00	SPEAKER MIC, COILED, FM Includes Rubber PTT Button, Emergency Button, 2-Position Volume Control, Coiled Cord, and Earphone Jack				
N	MAEV-NAE9D	175.00	SPEAKER MIC, FM Includes Rubber PTT Button, Emergency Button, 2-Position Volume Control, and Earphone Jack				
N	EV-AE1K	65.00	EARPHONE, SPEAKER MIC, RIGHT ANGLE, 2.5MM Includes the Cable with 2.5 mm Plug, Transducer, Acoustic Tube, and Earpiece				
N	MAEV-NAE3Z	65.00	EARPHONE, LAPEL MICROPHONE, FM For use with Speaker Mics that have earphone jacks				



Issued: 01/30/23

XG-75P AND XG-75PE PORTABLES

Band: 700/800, UHF, VHF Product Code: EV

E/C	Model No.	List Price \$	Description
11. Carı	rying Accessories		
N	EV-HC4A	60.00	BELT LOOP, LEATHER, PREMIUM
N	MAEV-NHC7T	35.00	BELT LOOP, LEATHER WITH SWIVEL
N	MAEV-NHC2G	20.00	BELT CLIP, Standard
Standar	d Cases		
N	MAEV-NHC2C	130.00	CASE, LEATHER WITH BELT LOOP
N	MAEV-NHC2D	100.00	CASE, LEATHER WITH SHOULDER STRAP
N	MAEV-NHC2A	80.00	CASE, BLACK NYLON WITH BELT LOOP
N	EV-HC3Z	75.00	CASE, NYLON, TACTICAL GREEN, MOLLE STRAP
N	MAEV-NHC2E	15.00	STRAP, LEATHER RETAINING
	m Cases		
N	EV-HC4C	150.00	CASE, LEATHER, PREMIUM, XG75/25, SHLDER STRAP
N	EV-HC4B	170.00	CASE, LEATHER, PREMIUM, XG75/25, BELT LOOP
	cellaneous	10.0	
-	Charger/Analyzer/C		ANALYZED BATTERY CAREY A BAYER
V	CADEX-7400	4,100.00	ANALYZER, BATTERY, CADEX, 4-BAY Requires sleeves below
S	AA-018695-001	220.00	ADAPTER, SLEEVE FOR CADEX-7400 SYSTEM FOR NICD/NIMH BATTERIES
A			NICD/NIMH DATTERIES
Adapter N	rs EV-CJ1R	179.00	ADAPTER, UDC, BLUETOOTH, XG-75P
N N	EV-CJ1R EV-CJ1N	179.00	ADAPTER, UDC, BLUETOUTH, XG-75P ADAPTER, UDC, GPS, XG-75P
		199.00	ADAFTER, ODC, GF3, AG-73F
Knob Ki N	EV-ZN2J	25.00	KIT, OVERSIZE KNOB, XG-75/P7300
		25.00	K11, OVERSIZE KNOB, AG-75/F7300
Label Ki		115.00	VIT LABEL DEAD EIDE VC 75 14DV
N N	EV-ZN2K EV-ZN2L	115.00 155.00	KIT, LABEL, REAR, FIRE, XG-75, 16PK KIT, LABEL, REAR, EMT, XG-75, 16PK
N	EV-ZNZL EV-ZN2M	120.00	KIT, LABEL, REAR, EMT, XG-75, 10PK KIT, LABEL, FRONT, RED, XG-75, 20PK
N	EV-ZN2M EV-ZN2N	120.00	KIT, LABEL, FRONT, RED, XG-75, 20FK KIT, LABEL, FRONT, GREEN, XG-75, 20PK
N	EV-ZN2P	120.00	KIT, LABEL, FRONT, BLUE, XG-75, 20PK
N	EV-ZN2R	120.00	KIT, LABEL, FRONT, YELLOW, XG-75, 20PK
N	EV-ZN2T	120.00	KIT, LABEL, FRONT, ORANGE, XG-75, 20PK



Band: 700/800, UHF, VHF

Product Code: EV

E/C	Model No.	List Price \$	Description			
12. Misc	12. Miscellaneous (Cont'd)					
Cables						
N	CA-023407-001	265.43	CABLE, PROGRAMMING			
S	14002-0143-01	388.44	CABLE, PROGRAMMER ADAPTOR, KVL 3000+			
N	MAEV-NCJ2A	230.00	CABLE, DATA INTERFACE			
Warranty	y					
N	EV-Y1EWP	60.00	WARRANTY, EXTENDED 1 YR, PORTABLE			
N	EV-Y2EWP	110.00	WARRANTY, EXTENDED 2 YR, PORTABLE			
N	EV-Y3EWP	160.00	WARRANTY, EXTENDED 3 YR, PORTABLE			
Industry	Canada					
N	MAEV-NEC1A	20.00	OPTION, INDUSTRY CANADA			
Manuals						
V	MM110-XG75	65.00	MANUAL, MAINT, XG-75, VHF			
V	MM210-XG75	65.00	MANUAL, MAINT, XG-75, UHF			
V	MM780-XG75	65.00	MANUAL, MAINT, XG-75, 700/800 MHZ			
V	MM450-XG75	65.00	MANUAL, MAINT, XG-75PE, UHF-H			
V	MM785-XG75	65.00	MANUAL, MAINT, XG-75PE, 700/800 MHZ			



Issued: 01/30/23

XG-75P AND XG-75PE PORTABLES

Band: 700/800, UHF, VHF Product Code: EV

HAZARDOUS LOCATION (HAZLOC)

Hazardous Location radios provided by L3Harris are certified by Underwriters Laboratories (UL). XG-75P and XG-75Pe radios when properly equipped with UL approved batteries and accessories are certified to ANSI/TIA-4950, ANSI/ISA 12.12.01, CAN/CSA-C22.2 No. 157-92, CAN/CSA-C22.2 No. 213-15 standards as suitable for use in Class I, Division 1, Groups C and D; Class II, Division 1, Groups E, F, and G; Class III, Division 1 hazardous locations; Class I, Division 2, Groups A, B, C, and D or non-hazardous (unclassified) locations only.



This page intentionally blank



XG-25P PORTABLES

Band: VHF, UHF, 700/800 Product Code: DP



Scan

System

The XG-25P portables are multi-application radios that can operate on the following systems:

• EDACS®

• P25 Trunking

• Conventional

ProVoice[™]

• P25 Conventional

All XG-25P orders must be placed through the Product Configurator. The following is for information only. Transceiver, Antenna, and Battery must be ordered for a complete operating radio package.

E/C	Model No.	List Price \$	Description			
1. Tran	1. Transceiver (All models below include the P25 Conventional Operational Mode Package)					
System	764-870 MHz					
С	DPXG-PF78B	1,200.00	PORTABLE, XG-25P, 764-870 MHZ, SYSTEM			
Scan 76	64-870 MHz					
С	DPXG-PB78B	1,100.00	PORTABLE, XG-25P, 764-870 MHZ, SCAN			
2. Ante	nna (Select one)					
N	DP-NC8D	45.00	ANTENNA, ENHANCED, WHIP, 1/2 WAVE 762-870 MHZ			
N	DP-NC8F	40.00	ANTENNA, ENHANCED, WHIP, 1/4 WAVE 762-870 MHZ			
N	DP-NC5X	40.00	ANTENNA, 764-870 MHZ, 1/4 WAVE WHIP			
N	DP-NC7A	30.00	ANTENNA, 764-870 MHZ, 1/2 WAVE, WHIP			

For keyloader, see section 9.



Band: VHF, UHF, 700/800 Product Code: DP

XG-25P PORTABLES



Scan

System

The XG-25P portables are multi-application radios that can operate on the following systems:

• EDACS®

• P25 Trunking

Conventional

Issued: 01/30/23

ProVoice[™]

• P25 Conventional

All XG-25P orders must be placed through the Product Configurator. The following is for information only. Transceiver, Antenna, and Battery must be ordered for a complete operating radio package.

E/C	Model No.	List Price \$	Description			
1. Trans	1. Transceiver (All models below include the P25 Conventional Operational Mode Package)					
System 3	378-470 MHz					
С	DPXG-PFU1B	1,300.00	PORTABLE, XG-25P, 378-470 MHZ, SYSTEM			
Scan 378	3-470 MHz					
С	DPXG-PBU1B	1,200.00	PORTABLE, XG-25P, 378-470 MHZ, SCAN			
2. Anten	na (Select one)					
N	DP-NC1F	25.00	ANTENNA, 440-494 MHZ, HELICAL			
N	DP-NC1U	25.00	ANTENNA, 403-430 MHZ, HELICAL			
N	DP-NC5B	25.00	ANTENNA, 378-403 MHZ, HELICAL			
N	DP-NC1L	25.00	ANTENNA, 378-430 MHZ, WHIP			

For keyloader, see section 9.



XG-25P PORTABLES

Band: VHF, UHF, 700/800 Product Code: DP



The XG-25P portables are multi-application radios that can operate on the following systems:

• EDACS®

P25 Trunking

• Conventional

ProVoice[™]

• P25 Conventional

All XG-25P orders must be placed through the Product Configurator. The following is for information only. Transceiver, Antenna, and Battery must be ordered for a complete operating radio package.

E/C	Model No.	List Price \$	Description			
1. Tran	1. Transceiver (All models below include the P25 Conventional Operational Mode Package)					
System	136-174 MHz					
С	DPXG-PFV1B	1,300.00	PORTABLE, XG-25P, 136-174 MHZ, SYSTEM			
Scan 13	86-174 MHz					
С	DPXG-PBV1B	1,200.00	PORTABLE, XG-25P, 136-174 MHZ, SCAN			
2. Ante	2. Antenna (Select one)					
N	DP-NC5W	25.00	ANTENNA, 150-174 MHZ, HELICAL WIDEBAND, FM			
N	DP-NC1C	25.00	ANTENNA, 150-162 MHZ, HELICAL, FM			
N	DP-NC1B	25.00	ANTENNA, 136-151 MHZ, HELICAL, FM			

For keyloader, see section 9.



XG-25P PORTABLES

Band: VHF, UHF, 700/800 Product Code: DP

E/C	Model No.	List Price \$	Description
3. Oper	ational Mode Pac	kages*	
NB	DP-PKGPT	825.00	FEATURE PACKAGE, P25 TRUNKING
NB	DP-PKGED	825.00	FEATURE PACKAGE, EDACS TRUNKING
NB	DP-P25ED	1,325.00	FEATURE PACKAGE, P25 TRUNKING & EDACS

^{*}All Trunking Operational Mode Packages include Emergency, Dynamic Regroup, ProScan™, Priority System Scan and 512 systems/groups.

4. E	Encryption Options*			
Ν	DP-PL4U	0.01	FEATURE, SINGLE-KEY-DES ENCRYPTION**	
Ν	DP-PL9E	0.01	FEATURE, SINGLE-KEY AES ENCRYPTION**	
Ν	DP-PL8Y	0.01	FEATURE, ENCRYPTION LITE***	
Ν	DP-PL3V	425.00	FEATURE, 64B-DES ENCRYPTION for P25	
Ν	DP-PL7M	525.00	FEATURE, 256B-AES ENCRYPTION for P25	
Ν	DP-PKG8F	650.00	FEATURE, 256B-AES, 64B-DES ECP ENCRYPTION for P25	
*/	*Ordering multi-key AES provides full P25 CAP compliance			

^{*}Ordering multi-key AES provides full P25 CAP compliance.

^{***}Encryption Lite is standard on digital operational modes and is not available for EDACS. Encryption Lite must be selected in the Product Configurator.

5. Software Features			
Software Options			
N	DP-PL4E	250.00	FEATURE, CONVENTIONAL VOTE SCAN
Ν	DP-PL7K	120.00	DIRECT FREQUENCY ENTRY
Ν	DP-PL4N	110.00	FEATURE, BLUETOOTH OPERATION
N	DP-SP2V	0.01	FEATURE, FEDERAL/INTERNATIONAL STANDARD This
			feature can only be configured for customers that are NOT FCC
			regulated such as Federal (NTIA) and International customers.



Issued: 01/30/23

^{**}Single-Key DES and Single-Key AES are available for P25 Conventional and P25 Trunked operation. Neither is available for EDACS operation.

XG-25P PORTABLES

Band: VHF, UHF, 700/800 Product Code: DP

Transceiver, Antenna, and Battery must be ordered for a complete operating radio package.

E/C	Model No.	List Price \$	Description		
5. Softv	5. Software Features (Cont'd)				
ProVoice, EDACS, and P25 Software Options					
N	DP-PL7G	120.00	FEATURE, ESK/P25 PERSONALITY LOCK		
ProVoice	ProVoice and EDACS Software Options				
N	DP-PRO	275.00	FEATURE, PROVOICE (Must have Operational Mode Package containing EDACS for this upgrade)		
N	DP-PL3X	225.00	FEATURE, EDACS DATA		
P25 Sof	P25 Software Options				
N	DP-PL7Z	0.00	FEATURE, 512 SYSTEMS/GROUPS*		
N	DP-PL5L	525.00	FEATURE, P25 OVER-THE-AIR REKEYING		
N	DP-PL5K	300.00	FEATURE, ProFile™ OTAP OVER-THE-AIR PROGRAMMING		
N	DP-PL4F	250.00	FEATURE, P25 PHASE 2, TDMA		
N	DP-PL8N	175.00	FEATURE, IN-BAND GPS		
N	DP-PL3R	225.00	FEATURE, MAXIMUM (1024+) SYSTEMS/GROUPS		
N	DP-PL7P	225.00	FEATURE, P25 DATA		
N	DP-PL8M	175.00	FEATURE, EDATA		
N	DP-LLA	100.00	FEATURE, LINK LAYER AUTHENTICATION		
N	DP-PL7N	65.00	FEATURE, RADIO TEXTLINK		
N	DP-PL3Y	60.00	FEATURE, STATUS MESSAGE		
*512 sys	*512 systems/groups is a standard feature				

^{6.} Battery (Select one)

For best battery lifecycle quality, shipment of batteries near deployment is advised. For deployment schedules greater than 9 months, shipping batteries separately, at a later date, is recommended. Storing battery packs is not recommended because the chemicals in the battery degrade over time and this affects the functionality of the battery. Batteries that have been stored for longer than their warranty period (12 months) may become nonfunctional and will not be covered under the L3Harris battery warranty.

DP-PA3R	105.00	BATTERY, LI-ION, 3100 MAH		
DP-PA4V	105.00	BATTERY, LI-ION, 3100 MAH, ALT Compatible with the		
		following chargers: DP-CH5X and DP-CH5Y		
nclosure (Optional)				
DP-PA3S	75.00	BATTERY, AA CLAMSHELL Enclosure for AA batteries which are not included. Lithium AA batteries are recommended for use		
7. Chargers				
Rapid Chargers				
DP-CH5X	150.00	CHARGER, 1-BAY, TRI-CHEMISTRY		
DP-CH5Y	825.00	CHARGER, 6-BAY, TRI-CHEMISTRY		
Vehicular Chargers				
DP-CH6J	250.00	VEHICULAR CHARGER, XL CONNECT		
	DP-PA4V nclosure (Optional) DP-PA3S ers argers DP-CH5X DP-CH5Y Chargers	DP-PA4V 105.00 nclosure (Optional) DP-PA3S 75.00 ers argers DP-CH5X 150.00 DP-CH5Y 825.00 Chargers		



XG-25P PORTABLES

Band: VHF, UHF, 700/800 Product Code: DP

E/C	Model No.	List Price \$	Description	
8. Aud	dio Accessories			
N	DP-AE1S	179.00	BLUETOOTH, COVERT, EARPIECE/MIC/PTT	
Speak	er Microphones			
N	DP-AE9R	575.00	SPEAKER MIC, GPS Includes Rubber PTT Button, Emergency	
			Button, and GPS-only Antenna. For use with P25	
N	DP-AE4K	350.00	SPEAKER MIC, RUGGED, COILED, HIROSE PORT Includes	
			Coiled Cord, Rubber PTT Button, Emergency Button, Hirose	
			Accessory Jack, and Watertight Accessory Connector	
N	DP-AE1V	299.00	SPEAKER MIC, WIRELESS, BLUETOOTH, ADVANCED	
N	DP-AE2T	299.00	SPEAKER MIC, WIRELESS, BLUETOOTH, ADV, ANZ For use in	
			Australia and New Zealand	
N	DP-AE4C	285.00	SPEAKER MIC, RUGGED, COILED, HI-VIS, FM Includes Yellow	
			Rubber PTT Button, Emergency Button, Yellow Removable Grill,	
			Accessory Jack, and Watertight Accessory Connector.	
N	DP-AE6C	260.00	Immersion Rated to 1 Meter. SPEAKER MIC, RUGGED, COILED, FM Includes Rubber PTT	
IN	DF-AEOC	200.00	Button, Emergency Button, and Watertight Accessory	
			Connector. Immersion Rated to 1 Meter.	
N	DP-AE6A	160.00	SPEAKER MIC, COILED FM Includes Rubber PTT Button,	
14	DI ALOA	100.00	Emergency Button, 2-Position Volume Control, and Earphone	
			Jack	
N	DP-AE9D	175.00	SPEAKER MIC, FM Includes Rubber PTT Button, Emergency	
			Button, 2-Position Volume Control, and Earphone Jack	
N	DP-AE1K	65.00	EARPHONE, SPEAKER MIC, RIGHT ANGLE, 2.5MM Includes the	
			Cable with 2.5 mm Plug, Transducer, Acoustic Tube, and	
			Earpiece	
Ν	DP-AE3Z	65.00	EARPHONE, LAPEL MICROPHONE For use with Speaker/Mics	
			that have earphone jack	
9. Carrying Accessories				
N	DP-HC4A	60.00	BELT LOOP, LEATHER, PREMIUM	
N	DP-HC7T	35.00	BELT LOOP, LEATHER, WITH SWIVEL	
N	DP-HC7P	20.00	BELT CLIP, METAL	
Standard Cases				
N	DP-HC9L	130.00	CASE, LEATHER, W/BELT LOOP, XG-25P	
N	DP-HC9S	100.00	CASE, LEATHER W/SHOULDER STRAP, XG-25P	
N	DP-HC9M	80.00	CASE, NYLON, BLACK, W/BELT LOOP, XG-25P	
N	DP-HC3T	80.00	CASE, NYLON, ORANGE, W/BELT LOOP, XG-25P	
N	DP-HC9V	15.00	STRAP, STND, RETAINING, USE W/SHLDER STRAP	



Issued: 01/30/23

XG-25P PORTABLES

Band: VHF, UHF, 700/800 Product Code: DP

E/C	Model No.	List Price \$	Description		
9. Carry	ring Accessories (Co	nt'd)			
Premiun	n Cases				
N N	DP-HC4C DP-HC4B	150.00 170.00	CASE, LEATHER, PREMIUM, XG75/25, SHLDER STRAP CASE, LEATHER, PREMIUM, XG75/25, BELT LOOP		
10. Misc	cellaneous				
Battery	Charger/Analyzer/Co	onditioner			
V S	CADEX-7400 AA-018695-001	4,100.00 220.00	ANALYZER, BATTERY, CADEX, 4-BAY Requires sleeves below ADAPTER, SLEEVE FOR CADEX-7400 SYSTEM FOR NICD/NIMH BATTERIES		
Adapter	S				
N	DP-CJ1N	199.00	ADAPTER, UDC, GPS, XG-25P		
Cables					
N	CA-023407-001	265.43	CABLE, PROGRAMMING		
N	14002-0143-01	388.44	CABLE, PROGRAMMER ADAPTOR, KVL 3000+		
N	DP-CJ2A	230.00	CABLE, DATA INTERFACE		
Warrant	у				
N	DP-Y1EWP	60.00	WARRANTY, EXTENDED 1 YR, PORTABLE		
N	DP-Y2EWP	110.00	WARRANTY, EXTENDED 2 YR, PORTABLE		
N	DP-Y3EWP	160.00	WARRANTY, EXTENDED 3 YR, PORTABLE		
Industry Canada					
N	DP-EC1A	20.00	OPTION, INDUSTRY CANADA		
Manuals					
V	MM100DP	65.00	MANUAL, MAINTENANCE, XG-25P, VHF		
V	MM400DP	65.00	MANUAL, MAINTENANCE, XG-25P, UHF-L		
V	MM780DP	65.00	MANUAL, MAINTENANCE, XG-25P, 700/800 MHZ		



This page intentionally blank



XG-15P PORTABLE

Band: VHF, UHF, 700/800 Product Code: XR



XG-15P

The XG-15P portables are multi-application radios that can operate on the following systems:

• P25 Trunking

• P25 Conventional

Conventional

All XG-15P orders must be placed through the Product Configurator. The following is for information only. Transceiver, Antenna, and Battery must be ordered for a complete operating radio package.

E/C	Model No.	List Price \$	Description
	•		mAh Li-Ion battery, antenna, single-bay tri-chemistry charger, metal nd the Analog Conventional Operational Mode Package)
С	XR-PF78B-C	1,095.00	PORTABLE PKG, XG-15P, 768-861 MHZ, SYSTEM, P25C Includes P25 Conventional and 764-870 MHz 1/4 wave whip antenna. Please see the Package listing above for additional contents
С	XR-PFU1B-C	1,200.00	PORTABLE PKG, XG-15P, 440-512 MHZ, SYSTEM, P25C Includes P25 Conventional and 440-512 MHz whip antenna. Please see the Package listing above for additional contents
С	XR-PFV1B-C	1,200.00	PORTABLE PKG, XG-15P, 136-174 MHZ, SYSTEM, P25C Includes P25 Conventional and 150-174 MHz wideband helical antenna. Please see the Package listing above for additional contents



XG-15P PORTABLE

Band: VHF, UHF, 700/800 Product Code: XR



XG-15P

The XG-15P portables are multi-application radios that can operate on the following systems:

• P25 Trunking

• P25 Conventional

Conventional

All XG-15P orders must be placed through the Product Configurator. The following is for information only. Transceiver, Antenna, and Battery must be ordered for a complete operating radio package.

E/C	Model No.	List Price \$	Description				
	1. Package (All packages below include a 2400 mAh Li-Ion battery, antenna, single-bay tri-chemistry charger, metal belt clip, single-key DES, 512 systems/groups, and the Analog Conventional Operational Mode Package)						
С	XR-PF78B-T	1,350.00	PORTABLE PKG, XG-15P, 768-861 MHZ, SYSTEM, P25T Includes P25 Trunking and 764-870 MHz 1/4 wave whip antenna Please see the Package listing above for additional contents				
С	XR-PFU1B-T	1,475.00	PORTABLE PKG, XG-15P, 440-512 MHZ, SYSTEM, P25T Includes P25 Trunking and 440-512 MHz whip antenna Please see the Package listing above for additional contents				
С	XR-PFV1B-T	1,475.00	PORTABLE PKG, XG-15P, 136-174 MHZ, SYSTEM, P25T Includes P25 Trunking and 150-174 MHz wideband helical antenna Please see the Package listing above for additional contents				

EXPORT CONTROL NOTE: Our products may require a validated Export License issued by the Department of Commerce prior to exporting from the United States.



Issued: 09/29/22

XG-15P PORTABLE

Band: VHF, UHF, 700/800 Product Code: XR



XG-15P

The XG-15P portables are multi-application radios that can operate on the following systems:

• P25 Trunking

• P25 Conventional

• Conventional

All XG-15P orders must be placed through the Product Configurator. The following is for information only. Transceiver, Antenna, and Battery must be ordered for a complete operating radio package.

E/C	Model No.	List Price \$	Description
	• • •		mAh Li-Ion battery, antenna, single-bay tri-chemistry charger, metal nd the Analog Conventional Operational Mode Package)
С	XR-PF78B-T-PH2	1,795.00	PORTABLE PKG, XG-15P, 768-861 MHZ, SYS, P25T, TDMA Includes P25 Phase 2 Trunking and 764-870 MHz 1/4 wave whip antenna. Please see the Package listing above for additional contents
С	XR-PFU1B-T-PH2	1,950.00	PORTABLE PKG, XG-15P, 440-512 MHZ, SYS, P25T, TDMA Includes P25 Phase 2 Trunking and 440-512 MHz whip antenna. Please see the Package listing above for additional contents
С	XR-PFV1B-T-PH2	1,950.00	PORTABLE PKG, XG-15P, 136-174 MHZ, SYS, P25T, TDMA Includes P25 Phase 2 Trunking and 150-174 MHz wideband helical antenna. Please see the Package listing above for additional contents



XG-15P PORTABLE

Band: VHF, UHF, 700/800 Product Code: XR

E/C	Model No.	List Price \$	Description			
2. Ante	2. Antennas					
N	XR-NC8D	45.00	ANTENNA, ENHANCED, WHIP, 1/2 WAVE 762-870 MHZ			
N	XR-NC8F	40.00	ANTENNA, ENHANCED, WHIP, 1/4 WAVE 762-870 MHZ			
N	XR-NC5X	40.00	ANTENNA, 764-870 MHZ, 1/4 WAVE WHIP			
N	XR-NC5K	30.00	ANTENNA, 764-870 MHZ, 1/2 WAVE END-FED			
N	XR-NC1N	25.00	ANTENNA, 440-512 MHZ, WHIP			
N	XR-NC5W	25.00	ANTENNA, 150-174 MHZ, HELICAL WIDEBAND			
N	XR-NC1B	25.00	ANTENNA, 136-151 MHZ, HELICAL			
3. Encry	3. Encryption					
N	XR-PL8Y	0.01	FEATURE, ENCRYPTION LITE*			
N	XR-PL9E	0.01	FEATURE, SINGLE-KEY AES ENCRYPTION			

^{*}Encryption Lite comes standard on digital operational modes. Encryption Lite must be selected in the Product Configurator. Ordering a radio without Encryption Lite provides a fully P25 CAP complaint radio.

4.	Software Features		
Ν	XR-PL5K	300.00	FEATURE, PROFILE™ OTAP OVER-THE-AIR PRGM
Ν	XR-PL8N	175.00	FEATURE, IN-BAND GPS
Ν	XR-PL4E	250.00	FEATURE, CONVENTIONAL VOTE SCAN
Ν	XR-PL7G	120.00	FEATURE, ESK/P25 PERSONALITY LOCK
Ν	XR-LLA	100.00	FEATURE, LINK LAYER AUTHENTICATION
Ν	XR-PL7N	65.00	FEATURE, RADIO TEXTLINK
Ν	XR-PL3Y	60.00	FEATURE, STATUS MESSAGE
Ν	XR-PL6T	20.00	FEATURE, MDC-1200
Ν	XR-SP2V	0.01	FEATURE, FEDERAL/INTERNATIONAL STANDARD This
			feature can only be configured for customers that are NOT FCC
			regulated such as Federal (NTIA) and International customers.

5. Battery

For best battery lifecycle quality, shipment of batteries near deployment is advised. For deployment schedules greater than 9 months, shipping batteries separately, at a later date, is recommended Storing battery packs is not recommended because the chemicals in the battery degrade over time and this affects the functionality of the battery. Batteries that have been stored for longer than their warranty period (12 months) may become nonfunctional and will not be covered under the L3Harris battery warranty.

N	XR-PA3R	105.00	BATTERY, LI-ION, 3100 MAH			
Ν	XR-PA4V	105.00	BATTERY, LI-ION, 3100 MAH, ALT Compatible with the			
			following chargers: XR-CH5X and XR-CH5Y			
6. Chargers						
Rapid	Chargers					
Ν	XR-CH5X	150.00	CHARGER, 1-BAY, TRI-CHEMISTRY			
Ν	XR-CH5Y	825.00	CHARGER, 6-BAY, TRI-CHEMISTRY			
Vehic	ular Chargers					
Ν	XR-CH6J	250.00	VEHICULAR CHARGER, XL CONNECT			



Issued: 09/29/22

XG-15P PORTABLE

Band: VHF, UHF, 700/800 Product Code: XR

E/C	Model No.	List Price \$	Description
7. Audio	Accessories		
Speaker	Microphones		
N	XR-AE9R	575.00	SPEAKER MIC, GPS Includes Rubber PTT Button, Emergency Button, and GPS-only Antenna. For use with P25
N	XR-AE1V	299.00	SPEAKER MIC, WIRELESS, BLUETOOTH, ADVANCED
N	XR-AE2T	299.00	SPEAKER MIC, WIRELESS, BLUETOOTH, ADV, ANZ For use in Australia and New Zealand
N	XR-AE6C	260.00	SPEAKER MIC, RUGGED, COILED
N	XR-AE6A	160.00	SPEAKER MIC, COILED Includes Rubber PTT Button, Emergency Button, 2-Position Volume Control, and Earphone Jack
8. Carry	ing Accessories		
N	XR-HC7P	20.00	BELT CLIP, METAL
N	XR-NHC9S	100.00	CASE, STND, LEATHER W/SHOULDER STRAP KIT
N	XR-NHC9T	60.00	CASE, STND, LEATHER W/ BELT LOOP & SWIVEL
N	XR-NHC9U	45.00	CASE, STND, BLK NYLON W/BELT LOOP/SWIVEL
N	XR-NHC9V	15.00	STRAP, STND, RETAINING, USE W/SHLDER STRAP
	ellaneous		
Adapter			
N	XR-CJ1R	179.00	ADAPTER, UDC, BLUETOOTH, XG-15P
N	XR-CJ1N	199.00	ADAPTER, UDC, GPS, XG-15P
Cables			
N	CA-023407-001	265.43	CABLE, PROGRAMMING
N	14002-0143-01	388.44	CABLE, PROGRAMMER ADAPTOR, KVL 3000+
Warrant			
N	XR-Y1EWP	60.00	WARRANTY, EXTENDED 1 YR, PORTABLE
N	XR-Y2EWP	110.00	WARRANTY, EXTENDED 2 YR, PORTABLE
N	XR-Y3EWP	160.00	WARRANTY, EXTENDED 3 YR, PORTABLE
-	Canada		
N	XR-EC1A	20.00	OPTION, INDUSTRY CANADA
Manuals			
V	MM100XR	65.00	MANUAL, MAINT, XG-15P, VHF
V	MM450XR	65.00	MANUAL, MAINT, XG-15P, UHF-H
V	MM780XR	65.00	MANUAL, MAINT, XG-15P, 700/800 MHZ



This page intentionally blank



P5500 PORTABLES

Band: UHF Product Code: EX



The P5500 portables are multi-application radios that can operate on the following systems:

ProVoice[™]

• P25 Trunking

• Conventional

EDACS[®]

• P25 Conventional

All P5500 orders must be placed through the Product Configurator. The following is for information only. Transceiver, Antenna, and Battery must be ordered for a complete operating radio package.

E/C	Model No.	List Price \$	Description		
1. Trans	ceiver (All models b	elow include the F	P25 Conventional Operational Mode Package)		
P5570 3	8 35-380 MHz EX55-PFU3B	1,400.00	PORTABLE, P5570, 335-380 MHZ, SYSTEM, Unencrypted		
P5550 3	3 35-380 MHz EX55-PBU3B	1,300.00	PORTABLE, P5550, 335-380 MHZ, SCAN, Unencrypted		
2. Anter	2. Antenna (Select one)				
N N	EX-AN7B EX-AN7C	25.00 25.00	ANTENNA, 335-380 MHZ, HELICAL ANTENNA, 335-380 MHZ, 1/4 WAVE		

For keyloader, see section 9.



P5500 PORTABLES

Band: UHF Product Code: EX

E/C	Model No.	List Price \$	Description
3. Oper	rational Mode Packa	ages*	
NB	MAEX-PKGPT	750.00	FEATURE PACKAGE, P25 TRUNKING
NB	MAEX-PKGED	750.00	FEATURE PACKAGE, EDACS TRUNKING
NB	EX-P25ED	1,200.00	FEATURE PACKAGE, P25 TRUNKING & EDACS

^{*}All Trunking Operational Mode Packages include Emergency, Dynamic Regroup, ProScan™, Priority System Scan, and 512 systems/groups.

4. Encry	ption Options		
N	EX-PL4U	0.01	FEATURE, SINGLE-KEY DES ENCRYPTION*
N	MAEX-NPL3V	395.00	FEATURE, 64B-DES Encryption for P25 and ProVoice
N	MAEX-NPL7M	495.00	FEATURE, 256B-AES Encryption for P25
NB	MAEX-PKG8F	595.00	FEATURE, 256-AES, 64-DES ECP Encryption (Includes 256-B
			AES Encryption for P25 and 64-B DES Encryption for P25 &
			ProVoice)

*Si	ingle-Key DES comes stand	lard on digital o	perational modes; it is not available in EDACS.				
5.	5. Software Features						
So	ftware Options						
Ν	EX-PL4E	240.00	FEATURE, CONVENTIONAL VOTE SCAN				
Ν	MAEX-NPL6T	19.50	FEATURE, MDC-1200				
Ν	EX-SP2V	0.01	FEATURE, FEDERAL/INTERNATIONAL STANDARD This				
			feature can only be configured for customers that are NOT FCC				
			regulated such as Federal (NTIA) and International customers.				
Pro	Voice, EDACS, and P25 Sc	ftware Options					
Ν	MAEX-NPL7Z	0.00	FEATURE, 512 SYSTEMS/GROUPS*				
Ν	MAEX-NPL5K	265.00	FEATURE, ProFile™ OVER-THE-AIR PROGRAMMING				
Ν	MAEX-NPL3R	215.00	FEATURE, MAXIMUM (1,024+) SYSTEMS/GROUPS				
Ν	MAEX-NPL7G	110.00	FEATURE, EDACS SECURITY KEY/P25 PERSONALITY LOCK				
Ν	MAEX-NPL7N	60.00	FEATURE, RADIO TEXTLINK				
Ν	MAEX-NPL3Y	55.00	FEATURE, STATUS MESSAGE				
*5:	12 systems/groups is a sta	ndard feature					
Pro	oVoice and EDACS Softwar	e Options					
Ν	EX-PRO	250.00	FEATURE, PROVOICE (Must have Operational Mode Package				
			containing EDACS for this upgrade)				
Ν	MAEX-NPL3X	220.00	FEATURE, EDACS DATA				
P2	5 Software Options						
Ν	EX-LLA	75.00	FEATURE, LINK LAYER AUTHENTICATION				
Ν	EX55-NPL4F	250.00	FEATURE, P25 PHASE 2, TDMA				
Ν	MAEX-NPL7P	215.00	FEATURE, P25 DATA				
Ν	MAEX-NPL5L	495.00	FEATURE, P25 OVER-THE-AIR-REKEYING (OTAR)				



Issued: 01/30/23

P5500 PORTABLES

Band: UHF Product Code: EX

Transceiver, Antenna, and Battery must be ordered for a complete operating radio package.

E/C	Model No.	List Price \$	Description				
6. Batte	6. Battery (Select one)						
For best greater th not recor the batte	For best battery lifecycle quality, shipment of batteries near deployment is advised. For deployment schedules greater than 9 months, shipping batteries separately, at a later date, is recommended. Storing battery packs is not recommended because the chemicals in the battery degrade over time and this affects the functionality of the battery. Batteries that have been stored for longer than their warranty period (12 months) may become nonfunctional and will not be covered under the L3Harris battery warranty.						
N	EX-PA3R	105.00	BATTERY, LI-ION, 3100 MAH				
N	EX-PA4V	105.00	BATTERY, LI-ION, 3100 MAH, ALT Compatible with the following chargers: EX-CH5X, EX-CH5Y, and EX-CH5A				
Battery E	Enclosure (Optional)						
N	EX-PA3S	75.00	BATTERY, AA CLAMSHELL Enclosure for AA batteries which are not included. Lithium AA batteries are recommended for use				
7. Charg							
Rapid Ch	•						
N	EX-CH5X	150.00	CHARGER, 1-BAY, TRI-CHEMISTRY				
N N	EX-CH5Y EX-CH5A	825.00 895.00	CHARGER, 6-BAY, TRI-CHEMISTRY CHARGER, 6-BAY, LI BATTERY				
N	MAEX-AE4A	100.00	WALL MOUNT KIT, CHARGER, 6-BAY, LI-ION/POLY				
8. Audio	Accessories						
Speaker	Microphones						
N	MAEX-NAE9R	575.00	SPEAKER MIC, GPS Includes Rubber PTT Button, Emergency Button, and GPS only Antenna. For use with P25 and EDACS				
N	EX-AE4K	350.00	SPEAKER MIC, RUGGED, COILED, HIROSE PORT Includes Coiled Cord, Rubber PTT Button, Emergency Button, Hirose Accessory Jack, and Watertight Accessory Connector				
N	EX-AE4C	285.00	SPEAKER MIC, RUGGED, COILED, HI-VIS, FM Includes Yellow Rubber PTT Button, Emergency Button, Yellow Removable Grill, Accessory Jack, and Watertight Accessory Connector. Immersion Rated to 1 Meter.				
N	MAEX-NAE6C	260.00	SPEAKER MIC, RUGGED, COILED, FM Includes Rubber PTT Button, Emergency Button, Coiled Cord, and Watertight Accessory Connector. Immersion Rated to 1 Meter.				



P5500 PORTABLES

Band: UHF Product Code: EX

Transceiver, Antenna, and Battery must be ordered for a complete operating radio package.

E/C	Model No.	List Price \$	Description			
8. Audi	8. Audio Accessories (Cont'd)					
Speaker	r Microphones (Con	it'd)				
N	MAEX-AE6N	175.00	SPEAKER MIC, PUBLIC SAFETY, STRAIGHT, 30 IN. Includes Rubber PTT Button, Emergency Button, 2-Position Volume Control, Earphone Jack, and Antenna Port. (Order antenna separately)			
N	MAEX-AE6L	175.00	SPEAKER MIC, STRAIGHT, 25.6 IN. Includes Rubber PTT Button, Emergency Button, 2-Position Volume Control, Earphone Jack, and Antenna Port. (Order antenna separately)			
N	MAEX-AE6M	175.00	SPEAKER MIC, PUBLIC SAFETY, STRAIGHT, 18 IN. Includes Rubber PTT Button, Emergency Button, 2-Position Volume Control, Earphone Jack, and Antenna Port. (Order antenna separately)			
N	MAEX-NAE6A	160.00	SPEAKER MIC, COILED, FM Includes Rubber PTT Button, Emergency Button, 2-Position Volume Control, Coiled Cord, and Earphone Jack			
N	MAEX-NAE9D	175.00	SPEAKER MIC, FM Includes Rubber PTT Button, Emergency Button, 2-Position Volume Control, and Earphone Jack			
N	EX-AE1K	65.00	EARPHONE, SPEAKER MIC, RIGHT ANGLE, 2.5MM Includes the Cable with 2.5 mm Plug, Transducer, Acoustic Tube, and Earpiece			
N	MAEX-NAE3Z	65.00	EARPHONE, LAPEL MICROPHONE, FM For use with Speaker/Mics that have earphone jacks			
9. Carry	ing Accessories					
N	EX-HC4A	60.00	BELT LOOP, LEATHER, PREMIUM			
N	MAEX-NHC7P	20.00	BELT CLIP, METAL			
Cases						
N	MAEX-NHC9S	100.00	CASE, STANDARD, LEATHER WITH SHOULDER STRAP KIT			
N	MAEX-NHC9T	60.00	CASE, STANDARD, LEATHER WITH BELT LOOP & SWIVEL			
N	MAEX-NHC9U	45.00	CASE, STANDARD, BLACK NYLON WITH BELT LOOP & SWIVEL			
N	MAEX-NHC9V	15.00	STRAP, STANDARD, RETAINING, USE WITH SHOULDER STRAP			



Issued: 01/30/23

P5500 PORTABLES

Band: UHF Product Code: EX

E/C	Model No.	List Price \$	Description				
10. Misc	10. Miscellaneous						
Battery Charger/Analyzer/Conditioner							
V	CADEX-7400	4,100.00	ANALYZER, BATTERY, CADEX, 4-BAY Requires sleeves below				
S	AA-018695-001	220.00	ADAPTER, SLEEVE FOR CADEX-7400 SYSTEM FOR				
			NICD/NIMH BATTERIES				
Adapters							
N	EX-CJ1R	179.00	ADAPTER, UDC, BLUETOOTH, P55/54/5300				
N	EX-CJ1N	199.00	ADAPTER, UDC, GPS, P55/54/5300				
Cables							
S	CA-023407-001	265.43	CABLE, PROGRAMMING				
S	14002-0143-01	388.44	CABLE, PROGRAMMER ADAPTOR, KVL 3000+				
N	MAEX-NCJ2A	230.00	CABLE, DATA INTERFACE				
Warranty							
N	EX-Y1EWP	60.00	WARRANTY, EXTENDED 1 YR, PORTABLE				
N	EX-Y2EWP	110.00	WARRANTY, EXTENDED 2 YR, PORTABLE				
N	EX-Y3EWP	160.00	WARRANTY, EXTENDED 3 YR, PORTABLE				
Industry	Canada						
N	MAEX-NEC1A	5.00	OPTION, INDUSTRY CANADA				
Manuals							
V	MM210EX	65.00	MANUAL, MAINTENANCE, P5500, UHF				



Issued: 01/30/23

This page intentionally blank



XL-200M MOBILES

Issued: 12/29/22

Band: VHF, UHF, 700/800, 900

Product Code: XZ





XL-200M Mobile with XL-CH

XL-200M Desktop Cabinet

The XL-200M mobiles are multi-application radios that can operate on the following systems:

ProVoice[™]

• P25 Trunking

Conventional

• EDACS° • P25 Conventional

All XL-200M orders must be placed through the Product Configurator. The following is for information only.

,,	The following is for information only.					
E/C	Model No.	List Price \$	Description			
1. Trans	1. Transceiver (All models below include the P25 Conventional Operational Mode Package)					
С	XZ-MPM1M	3,815.00	MOBILE, XL-200M, MULTIBAND			
С	XZ-MPM1M-NA*	3,815.00	MOBILE, XL-200M, MULTIBAND, LTE, NA			
С	XZ-MPM1M-INTL*	3,815.00	MOBILE, XL-200M, MULTIBAND, LTE, INTL			
*WARNIN	IG: Effective February 2	15, 2022, in order to	provide LTE operation, all -NA or -INTL model radios MUST also have			
	the XZ-PL8T, LTE O	peration feature bit	, selected.			
N	XZ-PL8T	1,960.00	FEATURE, LTE			
Frequen	Frequency Band Options (Select any combination of bands)					
N	XZ-PL4J	550.00	FEATURE, VHF BAND			
N	XZ-PL4K	550.00	FEATURE, UHF BAND			
N	XZ-PL4L	550.00	FEATURE, 7/800 MHZ BAND			
N	XZ-PL9D	550.00	FEATURE, 900 MHZ BAND			
2. Anter	nnas					
N	XZ-AN9B	500.00	ANTENNA, LTE-WIFI-GPS, LOW-PROFILE, BLK			
N	XZ-AN9C	500.00	ANTENNA, LTE-WIFI-GPS, LOW-PROFILE, WHT			
N	XZ-AN7G	250.00	ANTENNA, FLEX, HEAVY-DUTY			
N	XZ-AN3H	75.00	ANTENNA, ELEMENT, 700/800, 900, 3DB			
N	XZ-AN8A	210.00	ANTENNA, ELEMENT, FLEXIBLE, V/U/700/800			
N	XZ-AN8D	100.00	ANTENNA, ELEMENT, 700/800 3DB			
V	AN-025137-009	200.00	ANTENNA, YAGI, 900 MHZ, 10DB GAIN			
V	AN-025137-010	435.00	ANTENNA, 700/800 MHZ, 6.5DB GAIN, YAGI			

For keyloader, see section 9.



XL-200M MOBILES

Band: VHF, UHF, 700/800, 900

Product Code: XZ

E/C	Model No.	List Price \$	Description
2. Ante	nnas (Cont'd)		
N	XZ-AN8H	510.00	ANTENNA, YAGI, 800 MHZ, 10DB GAIN
N	XZ-AN8J	729.00	ANTENNA, YAGI, 700 MHZ, 10DB GAIN
N	XZ-AN8K	375.00	ANTENNA, YAGI, UHF-H 470-512 MHZ, 9DB
V	AN-025137-005	230.00	ANTENNA, YAGI, UHF-H 440-480 MHZ,10DB GAIN
V	AN-025137-004	230.00	ANTENNA, YAGI, UHF-L 406-440 MHZ, 9DB GAIN
V	AN-025137-003	230.00	ANTENNA, YAGI, UHF-L 375-403MHZ, 10DB GAIN
N	XZ-AN3L	160.00	ANTENNA, GPS, MAGNETIC MOUNT
N	XZ-AN5F	155.00	ANTENNA, GPS, ROOF MOUNT
N	XZ-AN6U	80.00	ANTENNA, BASE, STD ROOF MOUNT LOW LOSS
N	XZ-AN6W	85.00	ANTENNA, BASE, THICK ROOF MOUNT LOW LOSS
N	XZ-AN6Z	175.00	ANTENNA, BASE, STD ROOF MOUNT LOW LOSS GPS
N	XZ-AN6Y	90.00	ANTENNA, BASE, MAGNETIC MOUNT LOW LOSS
N	XZ-AN7H	100.00	MOUNT, NMO ANTENNA, MAGNETIC, HEAVY-DUTY
3. Oper	ational Mode Packag	ges*	
NB	XZ-PKGPT	1,600.00	FEATURE PACKAGE, P25 TRUNKING Includes Status Message
NB	XZ-PKGED	1,600.00	FEATURE PACKAGE, EDACS TRUNKING Includes analog trunking, ProVoice™ digital trunking, and Extended Addressing
			(EA). Supports 800 MHz 9600 Wideband and 900 MHz 9600
			Narrowband for EDACS only. Does not support EDACS VHF/UHF
NB	XZ-P25ED	2,200.00	FEATURE PACKAGE, P25 & EDACS TRUNKING Includes Status
			Message
N	XZ-ICS	1,050.00	FEATURE PACKAGE, ICS Includes XL-LINK
N	XZ-ABR	0.01	FEATURE PACKAGE, ABR An ABR license for Symphony™ is
			required to enable this option
N	XZ-LTE-NA-UG	1,960.00	UPGRADE KIT, XL-200M, LTE, NA
N	XZ-LTE-INTL-UG	1,960.00	UPGRADE KIT, XL-200M, LTE, INTL
N	BM-PKGCL-XL	365.00	APP, BEON XL RADIO FAMILY BeOn Client License
			enabling the LTE radio to provide PTT over LTE or WiFi
			networks. A BeOn Server is required to enable this option.
N	XZ-PL6A	365.00	FEATURE, MCPTT For MCPTT Client only. Requires subscription
			service and LTE modem for operation.

^{*}All Trunking Operational Mode Packages include Emergency, Dynamic Regroup, ProScan™, Priority System Scan, and 1024 systems/groups.



XL-200M MOBILES

Band: VHF, UHF, 700/800, 900

Product Code: XZ

/ERIZON Removable Nano SIM that product configurator AT&T Removable Nano SIM that can
product configurator
product configurator
AT&T Removable Nano SIM that can
uct configurator
FIRSTNET Removable Nano SIM that product configurator. Broadband option for FirstNet services. Please &T consultant to activate devices on
TRSTNET WHT
JBSCRIPTION
E-KEY DES ENCRYPTION** E-KEY AES ENCRYPTION** TE*** ES ENCRYPTION (Includes 256-B AES Encryption for P25 & ProVoice)

^{*}Ordering multi-key AES provides full P25 CAP compliance.

^{***}Encryption Lite is standard on digital operational modes and is not available for EDACS. Encryption Lite must be selected in the Product Configurator.

T 0 (:					
7. Softw	are Features				
Software	Options				
N	XZ-PL4E	250.00	FEATURE, CONVENTIONAL VOTE SCAN		
N	XZ-PL9U	125.00	FEATURE, XL-LINK		
*1024 sys	*1024 systems/groups is a standard feature				
P25 Soft	ware Options				
N	XZ-PL5L	625.00	FEATURE, OTAR		
N	XZ-PL9L	650.00	FEATURE, HIGH VELOCITY DATA TDMA		
NB	XZ-PKGPD	350.00	FEATURE PACKAGE, P25 DATA Includes MDT and Radio		
			TextLink		
N	XZ-PL9N	325.00	FEATURE, TDMA CC		
N	XZ-PL5K	350.00	FEATURE, P25 OTAP PROFILE		
N	XZ-PL9K	300.00	FEATURE, VIDA ID		
N	XZ-PL4F	250.00	FEATURE, PHASE 2 TDMA		



^{**}Single-Key DES and Single-Key AES are available for P25 Conventional and P25 Trunked operation. Neither is available for EDACS operation.

XL-200M MOBILES

Band: VHF, UHF, 700/800, 900

Product Code: XZ

E/C	Model No.	List Price \$	Description
7. Soft	ware Features (C	ont'd)	
P25 So	ftware Options (C	cont'd)	
N	XZ-PL8M	175.00	FEATURE, EDATA
N	XZ-PL8N	300.00	FEATURE, IN-BAND GPS
N	XZ-PL9F	275.00	FEATURE, P25C FALLBACK/MS FAILSOFT Required for Motorola customers using P25C Failsoft on a Motorola System. This feature is not needed for L3Harris-only systems
N	XZ-PL9G	275.00	FEATURE, 3000 ALIASES When feature is enabled, users can write all 3000 configured aliases to the radio without incident. When feature is not enabled, users will only be able to use the I-Call list of 255 entries maximum
N	XZ-PL9H	175.00	FEATURE, 250 ZONES Enable this feature if planning to configure radio with more than 50 zones. RPM2 can configure up to 250 zones; however, radio will only store the first 50 if this feature is not enabled
N	XZ-LLA	125.00	FEATURE, LINK LAYER AUTHENTICATION
N	XZ-SP2V	0.01	FEATURE, FEDERAL/INTERNATIONAL STANDARD This feature can only be configured for customers that are NOT FCC regulated such as Federal (NTIA) and International customers.
8. Conf	trol Unit (Select o	ne)	
С	XZ-CP6A	1,650.00	CONTROL UNIT, XL-CH
С	XZ-CP6B	1,100.00	CONTROL UNIT, XL-MOBILE, RHHC
N	XZ-ZM6B	750.00	KIT, INSTALLATION, XL-MOBILE RHHC
9. Micr	ophone (Select o	ne)	
N	XZ-MC6B	325.00	MICROPHONE, XL-MOBILE, KEYPAD
N	XZ-MC6A	105.00	MICROPHONE, XL, STANDARD MOBILE
10. Mo	unting Kit		
N	XZ-MA4A	495.00	KIT, MOUNTING XL-MOBILE UNIVERSAL Front and Remote Mount
N	XZ-MA4B	153.00	BRACKET, MOUNTING, VCH
N	XZ-MA4C	68.00	BRACKET, MOUNTING, XL CONTROL HEAD
N	XZ-MA4D	50.00	KIT, MOUNTING RAIL PLATE



XL-200M MOBILES

Issued: 12/29/22

Band: VHF, UHF, 700/800, 900

Product Code: XZ

E/C	Model No.	List Price \$	Description		
11 . Misc	11. Miscellaneous				
XL-200M	1 Desktop				
N	XZ-CA6L	650.00	CABINET, XL DESKTOP Includes desktop cabinet and power supply. The radio, control head, control head mounting bracket, cables, and accessories are all sold separately.		
N	XZ-CA6M	250.00	CABLE, XL DESKTOP, ACCESSORY		
N	XZ-AB2E	255.00	FOOTSWITCH, XL-MOBILE, SINGLE		
N	XZ-MC6C	245.00	MICROPHONE, XL-MOBILE, DESKTOP		
N	XZ-CA6R	175.00	CABLE, POWER, Y-SPLIT, DESKTOP		
Motorcy	cle Kit				
N	XZ-MA4E	1,100.00	KIT, INSTALLATION, MOTORCYCLE, XL-200M		
Addition	al Accessories				
N	XZ-LS6A	60.00	SPEAKER, EXTERNAL, MOBILE Requires an accessory cable		
Program	ming and Option Ca	ables			
N	XZ-CA6A	16.00	CABLE, XL-MOBILE, ETHERNET, 45CM		
N	XZ-CA6B	42.00	CABLE, XL-MOBILE, ETHERNET, 9M		
N	XZ-CA6E	175.00	CABLE, XL-MOBILE, SPEAKER & USB		
N	XZ-CA6F	120.00	CABLE, XL-MOBILE, SPEAKER ACCY		
N	XZ-CA6Z	250.00	CABLE, XL-MOBILE, SPEAKER ACCY, 20 FEET		
N	XZ-CA6G	110.00	CABLE, XL-MOBILE, USB DATA		
N	XZ-CA6H	195.00	CABLE, XL-MOBILE, ACCESSORY		
N	XZ-CJ3X	275.00	CABLE, XL-MOBILE, KVL KEYLOADING		
N	XZ-CJ3Y	300.00	CABLE, XL-RHHC, KVL KEYLOADING Connects the XL mobile (with XL-RHHC) to the Motorola KVL devices		
N	XZ-CA6P	235.00	CABLE, XL-MOBILE, USB AND RS232		
N	XZ-CA6W	200.00	CABLE, SYMPHONY, BACKUP RADIO INTF, BASIC		
N	XZ-CA6T	225.00	CABLE, POWER, Y-SPLIT, LONG		
N	XZ-CA6J	119.00	CABLE, POWER, Y-FRONT MOUNT 1-FT		
N	XZ-CA6C	105.00	CABLE, POWER, VCH		
N	XZ-CA6D	87.00	CABLE, POWER, XL-CH		
V	W95-0118-001	20.00	CABLE, USB TYPE-A TO TYPE-C M/M		
Warranty	y				
N	XZ-Y1EWP	100.00	SERVICE ASSIST, EXT WARRANTY 1YR, XL200M		
N	XZ-Y2EWP	150.00	SERVICE ASSIST, EXT WARRANTY 2YR, XL200M		
N	XZ-Y3EWP	200.00	SERVICE ASSIST, EXT WARRANTY 3YR, XL200M		
Industry	Canada				
N	XZ-EC1A	20.00	OPTION, INDUSTRY CANADA		
Manuals					
V	MM185XT	65.00	MANUAL, MAINT, XL MOBILE For XL-185M and XL-200M		
V	MM400XT	25.00	MANUAL, INSTALL, XL MOBILE For XL Series Mobiles		



This page intentionally blank



XL-185M MOBILES

Issued: 12/29/22

Band: VHF, UHF, 700/800, 900

Product Code: XT



XL-185M Mobile with XL-CH

XL-185M Desktop Cabinet

The XL-185M mobiles are multi-application radios that can operate on the following systems:

ProVoice[™]

• P25 Trunking

Conventional

• EDACS® • P25 Conventional

All XL-185M orders must be placed through the Product Configurator. The following is for information only.

E/C	Model No.	List Price \$	Description
1. Tran	sceiver (All models b	elow include the	e P25 Conventional Operational Mode Package)
С	XT-MPS1M	3,815.00	MOBILE, XL-185M, SINGLE BAND
С	XT-MPS1M-V	4,145.00	MOBILE, HIGH PWR DATA RADIO, SINGLE BAND
С	XT-MPS1M-NA*	3,815.00	MOBILE, XL-185M, SINGLE BAND, LTE, NA
С	XT-MPS1M-INTL*	3,815.00	MOBILE, XL-185M, SINGLE BAND, LTE, INTL
*WARNI	NG: Effective February 2	15, 2022, in order	to provide LTE operation, all -NA or -INTL model radios MUST also have
	the XT-PL8T, LTE O	peration feature b	
N	XT-PL8T	1,960.00	FEATURE, LTE
Freque	ncy Band Options (Or	nly One Band Ma	y Be Selected)
N	XT-PL4J	0.01	FEATURE, VHF BAND
N	XT-PL4K	0.01	FEATURE, UHF BAND
N	XT-PL4L	0.01	FEATURE, 7/800 MHZ BAND
N	XT-PL9D	0.01	FEATURE, 900 MHZ BAND
2. Ante	ennas		
N	XT-AN9B	500.00	ANTENNA, LTE-WIFI-GPS, LOW-PROFILE, BLK
Ν	XT-AN9C	500.00	ANTENNA, LTE-WIFI-GPS, LOW-PROFILE, WHT
N	XT-AN8E	90.00	ANTENNA, ELEMENT, 900, 3DB
N	XT-AN3H	75.00	ANTENNA, ELEMENT, 700/800, 900, 3DB
N	XT-AN8A	210.00	ANTENNA, ELEMENT, FLEXIBLE, V/U/700/800
N	XT-AN8D	100.00	ANTENNA, ELEMENT, 700/800 3DB
For kov	landar and costion O		

For keyloader, see section 9.



XL-185M MOBILES

Band: VHF, UHF, 700/800, 900

Product Code: XT

E/C	Model No.	List Price \$	Description
2. Anten	nas (Cont'd)		
N	XT-AN8R	90.00	ANTENNA, ELEMENT, 3DB, VHF
N	XT-AN8S	140.00	ANTENNA, ELEMENT, NGP, 2DB, VHF
N	XT-AN5G	140.00	ANTENNA, ELEMENT, 1/4 ODB, VHF
N	XT-AN8B	110.00	ANTENNA, ELEMENT, 1/4, 0DB, UHF-L
N	XT-AN8T	110.00	ANTENNA, ELEMENT, 1/4, 0DB, UHF-H
N	XT-AN8C	65.00	ANTENNA, ELEMENT, LOW PROF, ODB, UHF-H
N	XT-AN5F	155.00	ANTENNA, GPS, ROOF MOUNT
N	XT-AN3L	160.00	ANTENNA, GPS, MAGNETIC MOUNT
N	XT-AN8U	1,195.00	ANTENNA, VHF, 136-174 MHZ, 6DB, LOG PERIODIC
V	AN-025137-009	200.00	ANTENNA, YAGI, 900 MHZ, 10DB GAIN
V	AN-025137-010	435.00	ANTENNA, 700/800 MHZ, 6.5DB GAIN, YAGI
N	XT-AN8H	510.00	ANTENNA, YAGI, 800 MHZ, 10DB GAIN
N	XT-AN8J	729.00	ANTENNA, YAGI, 700 MHZ, 10DB GAIN
N	XT-AN8K	375.00	ANTENNA, YAGI, UHF-H 470-512 MHZ, 9DB
V	AN-025137-005	230.00	ANTENNA, YAGI, UHF-H 440-480 MHZ,10DB GAIN
V	AN-025137-004	230.00	ANTENNA, YAGI, UHF-L 406-440 MHZ, 9DB GAIN
V	AN-025137-003	230.00	ANTENNA, YAGI, UHF-L 375-403MHZ, 10DB GAIN
N	XT-AN6U	80.00	ANTENNA, BASE, STD ROOF MOUNT LOW LOSS
N	XT-AN6W	85.00	ANTENNA, BASE, THICK ROOF MOUNT LOW LOSS
N	XT-AN6Y	90.00	ANTENNA, BASE, MAGNETIC MOUNT LOW LOSS
N	XT-AN6Z	175.00	ANTENNA, BASE, STD ROOF MOUNT LOW LOSS GPS
N	XT-AN7H	100.00	MOUNT, NMO ANTENNA, MAGNETIC, HEAVY-DUTY
3. Opera	itional Mode Packag	ges*	
NB	XT-PKGPT	1,600.00	FEATURE PACKAGE, P25 TRUNKING Includes Status Message
NB	XT-PKGED	1,600.00	FEATURE PACKAGE, EDACS TRUNKING Includes analog trunking, ProVoice™ digital trunking, and Extended Addressing (EA). Supports 800 MHz 9600 Wideband and 900 MHz 9600 Narrowband for EDACS only. Does not support EDACS VHF/UHF
NB	XT-P25ED	2,200.00	FEATURE PACKAGE, P25 & EDACS TRUNKING Includes Status Message
N N	XT-ICS XT-ABR	1,050.00 0.01	FEATURE PACKAGE, ICS Includes XL-LINK FEATURE PACKAGE, ABR An ABR license for Symphony™ is required to enable this option

^{*}All Trunking Operational Mode Packages include Emergency, Dynamic Regroup, ProScan™, Priority System Scan, and 1024 systems/groups.



XL-185M MOBILES

Band: VHF, UHF, 700/800, 900

Product Code: XT

E/C	Model No.	List Price \$	Description			
3. Oper	3. Operational Mode Packages* (Cont'd)					
N	XT-LTE-NA-UG	1,960.00	UPGRADE KIT, XL-185M, LTE, NA			
N	XT-LTE-INTL-UG	1,960.00	UPGRADE KIT, XL-185M, LTE, INTL			
N	BM-PKGCL-XL	365.00	APP, BEON XL RADIO FAMILY BeOn Client License enabling the LTE radio to provide PTT over LTE or WiFi networks. A BeOn Server is required to enable this option.			
N	XT-PL6A	365.00	FEATURE, MCPTT For MCPTT Client only. Requires subscription service and LTE modem for operation.			

^{*}All Trunking Operational Mode Packages include Emergency, Dynamic Regroup, ProScan™, Priority System Scan, and 1024 systems/groups.

4. SIM	1 Cards		
N	XT-SV1V	10.00	BROADBAND, SIM CARD, VERIZON Removable Nano SIM that can be added through the product configurator
N	XT-SV1T	10.00	BROADBAND, SIM CARD, AT&T Removable Nano SIM that can be added through the product configurator
N	XT-SV1F	10.00	BROADBAND, SIM CARD, FIRSTNET Removable Nano SIM that can be added through the product configurator. Broadband Managed Services is not an option for FirstNet services. Please contact your cognizant AT&T consultant to activate devices on FirstNet.
VN	XT-SV3K	10.00	BROADBAND, SIM CARD, FIRSTNET WHT
5. Dev	vice Management		
N	RE-XL002	60.00	DEVICE MGMT ANNUAL SUBSCRIPTION
6. End	ryption Options*		
N	XT-PL4U	0.01	FEATURE, SINGLE-KEY DES ENCRYPTION**
N	XT-PL9E	0.01	FEATURE, SINGLE-KEY AES ENCRYPTION**
N	XT-PL8Y	0.01	FEATURE, ENCRYPTION LITE***
N	XT-PKG8F	750.00	FEATURE, 256-AES, 64-DES ECP Encryption (Includes 256-B AES Encryption and 64-B DES Encryption for P25 & ProVoice)

^{*}Ordering multi-key AES provides full P25 CAP compliance.



^{**}Single-Key DES and Single-Key AES are available for P25 Conventional and P25 Trunked operation. Neither is available for EDACS operation.

^{***}Encryption Lite is standard on digital operational modes and is not available for EDACS. Encryption Lite must be selected in the Product Configurator.

XL-185M MOBILES

Band: VHF, UHF, 700/800, 900

Product Code: XT

E/C	Model No.	List Price \$	Description
7. Softw	vare Features		
Software	e Options		
N	XT-PL4E	250.00	FEATURE, CONVENTIONAL VOTE SCAN
N	XT-PL9U	125.00	FEATURE, XL-LINK
*1024 s	ystems/groups is	a standard feature	
P25 Soft	tware Options		
N	XT-PL5L	625.00	FEATURE, OTAR
N	XT-PL9L	650.00	FEATURE, HIGH VELOCITY DATA TDMA
NB	XT-PKGPD	350.00	FEATURE PACKAGE, P25 DATA Includes MDT and Radio
			TextLink
N	XT-PL9N	325.00	FEATURE, TDMA CC
N	XT-PL5K	350.00	FEATURE, P25 OTAP PROFILE
N	XT-PL9K	300.00	FEATURE, VIDA ID
N	XT-PL4F	250.00	FEATURE, PHASE 2 TDMA
N	XT-PL8N	300.00	FEATURE, IN-BAND GPS
N	XT-PL9F	275.00	FEATURE, P25C FALLBACK/MS FAILSOFT Required for Motorola customers using P25C Failsoft on a Motorola System. This feature is not needed for L3Harris-only systems
N	XT-PL9G	275.00	FEATURE, 3000 ALIASES When feature is enabled, users can write all 3000 configured aliases to the radio without incident. When feature is not enabled, users will only be able to use the I-Call list of 255 entries maximum
N	XT-PL9H	175.00	FEATURE, 250 ZONES Enable this feature if planning to configure radio with more than 50 zones. RPM2 can configure up to 250 zones; however, radio will only store the first 50 if this feature is not enabled
N	XT-PL8M	175.00	FEATURE, EDATA
N	XT-LLA	125.00	FEATURE, LINK LAYER AUTHENTICATION
N	XT-SP2V	0.01	FEATURE, FEDERAL/INTERNATIONAL STANDARD This feature can only be configured for customers that are NOT FCC regulated such as Federal (NTIA) and International customers.
	ol Unit (Select on	•	
С	XT-CP6A	1,650.00	CONTROL UNIT, XL-CH
C N	XT-CP6B XT-ZM6B	1,100.00 750.00	CONTROL UNIT, XL-MOBILE, RHHC KIT, INSTALLATION, XL-MOBILE RHHC



XL-185M MOBILES

Band: VHF, UHF, 700/800, 900

Product Code: XT

E/C	Model No.	List Price \$	Description			
9. Microphone (Select one)						
N	XT-MC6B	325.00	MICROPHONE, XL-MOBILE, KEYPAD			
N	XT-MC6A	105.00	MICROPHONE, XL, STANDARD MOBILE			
10. Mo	unting Kit					
N	XT-MA4A	495.00	KIT, MOUNTING XL-MOBILE UNIVERSAL (Front and Remote Mount) Includes VCH mounting bracket, XL control head mounting bracket, VCH power cable, XL-CH power cable, and XL mobile ethernet cables (45 cm and 9 m)			
N	XT-MA4B	153.00	BRACKET, MOUNTING, VCH			
N	XT-MA4C	68.00	BRACKET, MOUNTING, XL CONTROL HEAD			
N	XT-MA4D	50.00	KIT, MOUNTING RAIL PLATE			
11 . Mis	cellaneous					
XL-1851	M Desktop					
N	XT-CA6L	650.00	CABINET, XL DESKTOP Includes desktop cabinet and power supply. The radio, control head, control head mounting bracket cables, and accessories are all sold separately.			
N	XT-CA6M	250.00	CABLE, XL DESKTOP, ACCESSORY			
N	XT-AB2E	255.00	FOOTSWITCH, XL-MOBILE, SINGLE			
N	XT-MC6C	245.00	MICROPHONE, XL-MOBILE, DESKTOP			
N	XT-CA6R	175.00	CABLE, POWER, Y-SPLIT, DESKTOP			
Motorcy	/cle Kit					
N	XT-MA4E	1,100.00	KIT, INSTALLATION, MOTORCYCLE, XL-185M			
Addition	nal Accessories					
N	XT-LS6A	60.00	SPEAKER, EXTERNAL, MOBILE			
Progran	nming and Option	Cables				
N	XT-CA6A	16.00	CABLE, XL-MOBILE, ETHERNET, 45CM			
N	XT-CA6B	42.00	CABLE, XL-MOBILE, ETHERNET, 9M			
N	XT-CA6E	175.00	CABLE, XL-MOBILE, SPEAKER & USB			
N	XT-CA6F	120.00	CABLE, XL-MOBILE, SPEAKER ACCY			
N	XT-CA6Z	250.00	CABLE, XL-MOBILE, SPEAKER ACCY, 20 FEET			
N	XT-CA6G	110.00	CABLE, XL-MOBILE, USB DATA			
N	XT-CA6H	195.00	CABLE, XL-MOBILE, ACCESSORY			
N	XT-CJ3X	275.00	CABLE, XL-MOBILE, KVL KEYLOADING			
N	XT-CJ3Y	300.00	CABLE, XL-RHHC, KVL KEYLOADING Connects the XL mobile (with XL-RHHC) to the Motorola KVL devices			
N	XT-CA6P	235.00	CABLE, XL-MOBILE, USB AND RS232			
N	XT-CA6W	200.00	CABLE, SYMPHONY, BACKUP RADIO INTF, BASIC			



XL-185M MOBILES

Band: VHF, UHF, 700/800, 900

Product Code: XT

E/C	Model No.	List Price \$	Description				
11 . Mis	11. Miscellaneous (Cont'd)						
Programming and Option Cables (Cont'd)							
N	XT-CA6T	225.00	CABLE, POWER, Y-SPLIT, LONG				
N	XT-CA6J	119.00	CABLE, POWER, Y-FRONT MOUNT 1-FT				
N	XT-CA6C	105.00	CABLE, POWER, VCH				
N	XT-CA6D	87.00	CABLE, POWER, XL-CH				
V	W95-0118-001	20.00	CABLE, USB TYPE-A TO TYPE-C M/M				
Warrant	у						
N	XT-Y1EWP	100.00	SERVICE ASSIST, EXT WARRANTY 1YR, XL185M				
N	XT-Y2EWP	150.00	SERVICE ASSIST, EXT WARRANTY 2YR, XL185M				
N	XT-Y3EWP	200.00	SERVICE ASSIST, EXT WARRANTY 3YR, XL185M				
Industry	/ Canada						
N	XT-EC1A	20.00	OPTION, INDUSTRY CANADA				
Manuals	;						
V	MM185XT	65.00	MANUAL, MAINT, XL MOBILE For XL-185M and XL-200M				
V	MM400XT	25.00	MANUAL, INSTALL, XL MOBILE For XL Series Mobiles				



Band: 700/800, VHF, UHF Product Code: MW

Issued: 09/29/22





Mobile with CH-721 Scan

Mobile with CH-721 System

The XG-75M/M7300 mobiles are multi-mode radios that can operate on the following systems:

• EDACS®

• P25 Trunking

• Conventional

ProVoice[™]

• P25 Conventional

All XG-75M/M7300 orders must be placed through the Product Configurator. The following is for information only.

E/C	Model No.	List Price \$	Description			
1. Transceiver (All models below include the P25 Conventional Operational Mode Package)						
С	MAMW-SDMXX	2,510.00	MOBILE, XG-75M/M7300, 764-870 MHZ, HALF DPLX, Unencrypted			
С	MAMW-SNMXX	2,510.00	MOBILE, XG-75M/M7300, 378-430 MHZ, 50W			
С	MAMW-MU3B	2,510.00	MOBILE, XG-75M/M7300, 330-380 MHZ, 40W			
2. Vehic	cular Repeaters					
С	MAMW-V780B	6,710.00	VRS7030 P25 VEHICULAR REPEATER, 700/800 MHZ			
С	MAMW-V800B	6,710.00	VRS7020 P25 VEHICULAR REPEATER, 800 MHZ			
С	MAMW-VDLXX	6,740.00	VRS7010 P25 VEHICULAR REPEATER, 700 MHZ			
N	MAMW-NFL1A	1,995.00	FILTER, 800 MHZ (VRM)			
N	MAMW-FL1C	1,995.00	FILTER, VRM, 700 MHZ			
3. Ante	nnas					
S	AN-125001-001	40.00	ANTENNA, BASE, STANDARD ROOF MOUNT			
S	AN-125001-002	80.00	ANTENNA, BASE, STANDARD ROOF MOUNT LOW LOSS			
S	AN-125001-006	175.00	ANTENNA, BASE, STANDARD ROOF MOUNT LOW LOSS GPS			
S	AN-125001-003	45.00	ANTENNA, BASE, THICK ROOF MOUNT			

For keyloader, see section 9.



Band: 700/800, VHF, UHF Product Code: MW

E/C	Model No.	List Price \$	Description
3. Anten	nas (Cont'd)		
S	AN-125001-004	85.00	ANTENNA, BASE, THICK ROOF MOUNT LOW LOSS
S	AN-125001-007	70.00	ANTENNA, BASE, MAGNETIC ROOF MOUNT
S	AN-125001-008	90.00	ANTENNA, BASE, MAGNETIC MOUNT LOW LOSS
S	AN-025137-008	510.00	ANTENNA, YAGI, 800 MHZ, 10 dB GAIN
V	AN-025137-010	435.00	ANTENNA, 700/800 MHZ YAGI, 6.5 dB
N	MAMW-NAN3L	160.00	ANTENNA, GPS, MAGNETIC MOUNT
N	MAMW-NAN5F	155.00	ANTENNA, GPS, ROOF MOUNT
S	AN-225001-003	170.00	ANTENNA, ELEMENT, 700/800 3dB ELEV FD NGP
S	AN-225001-001	90.00	ANTENNA, ELEMENT, 700/800 3dB
S	AN-225001-005	90.00	ANTENNA, ELEMENT, 700/800 5dB
S	AN-225001-004	60.00	ANTENNA, ELEMENT, 700/800 2dB LOW PROFILE
S	AN-225003-001	110.00	ANTENNA, ELEMENT, 1/4, 0dB, UHF-L
S	AN-225004-001	110.00	ANTENNA, ELEMENT, 1/4, 0dB, UHF-H
S	AN-225004-004	65.00	ANTENNA, ELEMENT, LOW PROFILE, OdB, UHF-H
S	AN-225002-001	140.00	ANTENNA, ELEMENT, 1/4 0 dB, VHF
S	AN-225002-003	90.00	ANTENNA, ELEMENT, 3 dB, VHF
S	AN-225002-004	140.00	ANTENNA, ELEMENT, NGP, 2 dB, VHF
S	AN-025137-011	1,195.00	ANTENNA, VHF, 136-174 MHZ, 6 dB, LOG PERIODIC
S	AN-225006-001	40.00	ANTENNA, ELEMENT, 136-941 MHZ
4. GPS C	ption		
N	MAMW-NMK5F	575.00	GLOBAL POSITIONING SYSTEM (GPS)
N	MAMW-NCL8B	190.00	CABLE, OPTIONS
5. Opera	tional Mode Packag	ges*	
NB	MAMW-PKGPT	1,200.00	FEATURE PACKAGE, P25 TRUNKING
NB	MAMW-PKGED	1,200.00	FEATURE PACKAGE, EDACS TRUNKING
NB	MW-P25ED	1,750.00	FEATURE PACKAGE, P25 TRUNKING & EDACS

^{*}All Trunking Operational Mode Packages include Emergency, Dynamic Regroup, ProScan™, Priority System Scan, and 1024 systems/groups.



Issued: 09/29/22

Band: 700/800, VHF, UHF Product Code: MW

Issued: 09/29/22

E/C	Model No.	List Price \$	Description				
6. Encr	6. Encryption Options*						
N	MW-PL4U	0.01	FEATURE, SINGLE-KEY-DES ENCRYPTION**				
Ν	MW-PL9E	0.01	FEATURE, SINGLE-KEY AES ENCRYPTION**				
Ν	MW-PL8Y	0.01	FEATURE, ENCRYPTION LITE***				
NB	MAMW-PKG8F	650.00	FEATURE, 256-AES, 64-DES ECP Encryption (Includes 256-B				
			AES Encryption and 64-B DES Encryption for P25 & ProVoice)				
Ν	MAMW-NPL3V	425.00	FEATURE, 64B-DES Encryption for P25 Trunking and ProVoice				
Ν	MAMW-NPL7M	525.00	FEATURE, 256B-AES Encryption for P25 and ProVoice				
			••				

^{*}Ordering multi-key AES provides full P25 CAP compliance.

Option for AES Encrypted Radios

NB	MAMW-PKGFP	1.00	FEATURE, FIPS-140-2, OPERATION SL 1			
7. Softw	vare Features					
Software Options						
N	MW-PL4E	250.00	FEATURE, CONVENTIONAL VOTE SCAN			
N	MAMW-NPL7K	120.00	FEATURE, DIRECT FREQUENCY ENTRY			
N	MAMW-NPL6T	20.00	FEATURE, MDC-1200			
N	MW-SP2V	0.01	FEATURE, FEDERAL/INTERNATIONAL STANDARD This			
			feature can only be configured for customers that are NOT FCC			
			regulated such as Federal (NTIA) and International customers.			
ProVoic	e, EDACS, and P25 So	ftware Options				
N	MAMW-NPL3R	0.01	FEATURE, MAXIMUM (1,024+) SYSTEMS/GROUPS*			
N	MAMW-NPL5K	300.00	FEATURE, PROFILE™ OVER-THE-AIR PROGRAMMING			
N	MAMW-NPL7G	120.00	FEATURE, EDACS SECURITY KEY AND P25 PERSONALITY			
			LOCK			
N	MAMW-NPL7N	65.00	FEATURE, RADIO TEXTLINK			
N	MAMW-NPL3Y	60.00	FEATURE, STATUS MESSAGE			
N	MW-PL4W	75.00	FEATURE, CONTROL AND STATUS SERVICES			
*1024 6	*1024 systems (groups is a standard facture					

^{*1024} systems/groups is a standard feature



^{**}Single-Key DES and Single-Key AES are available for P25 Conventional and P25 Trunked operation. Neither is available for EDACS operation.

^{***}Encryption Lite is standard on digital operational modes and is not available for EDACS. Encryption Lite must be selected in the Product Configurator.

Band: 700/800, VHF, UHF Product Code: MW

E/C	Model No.	List Price \$	Description
7. Softw	are Features (Cont'	d)	
ProVoic	e and EDACS Softwa	are Options	
N	MW-PRO	275.00	FEATURE, PROVOICE (Must have Operational Mode Package containing EDACS for this upgrade)
N	MAMW-NPL3X	225.00	FEATURE, EDACS DATA
P25 Sof	tware Options		
N	MAMW-NPL5L	525.00	FEATURE, P25 OVER-THE-AIR REKEYING (OTAR)
N	MW-PL4F	250.00	FEATURE PACKAGE, P25 PHASE 2, TDMA
N	MAMW-NPL7P	225.00	FEATURE, P25 DATA
N	MW-PL8M	175.00	FEATURE, EDATA
N	MW-PL8N	175.00	FEATURE, IN-BAND GPS
N	MW-LLA	100.00	FEATURE, LINK LAYER AUTHENTICATION
8. Contr	ol Unit (Select one)		
N	MAMW-NCP9G	750.00	CONTROL UNIT, CH-721, SCAN, FRONT MOUNT
N	MAMW-NCP9H	865.00	CONTROL UNIT, CH-721, SYSTEM, FRONT MOUNT
N	MAMW-NCP9E	785.00	CONTROL UNIT, CH-721, SCAN, REMOTE MOUNT
N	MAMW-NCP9F	900.00	CONTROL UNIT, CH-721, SYSTEM, REMOTE MOUNT
N	MAMW-NZN7C	1,220.00	CONTROL UNIT, 2-6, CH-721 SCAN WITH INSTALLATION HARDWARE
N	MAMW-NZN7D	1,330.00	CONTROL UNIT, 2-6, CH-721 SYSTEM WITH INSTALLATION HARDWARE
N	MAMW-NCP9P	900.00	CONTROL UNIT, HHC-731, XG-75M/M7300
N	MAMW-NZN9G	472.78	KIT, HHC-731, INSTALLATION ACCESSORIES
N	MAMW-ZN9W	586.58	KIT, ACC, HHC-731, HIGH POWER
Dual Co	ntrol Units (Order M	icrophone Separ	rately)
Order co	mplete transceiver,	first control unit,	and accessories. Then order dual control options to provide a
second o	control head, access	ory cable, speake	er, mounting bracket and hardware.
N	MAMW-NZN7C	1,220.00	CONTROL UNIT, DUAL CONTROL, 2-6, CH-721, SCAN WITH INSTALLATION HARDWARE
N	MAMW-NZN7D	1,330.00	CONTROL UNIT, DUAL CONTROL, 2-6, CH-721, SYSTEM WITH INSTALLATION HARDWARE



Issued: 09/29/22

XG-75M/M7300 MOBILES

Band: 700/800, VHF, UHF Product Code: MW

Issued: 09/29/22

E/C	Model No.	List Price \$	Description			
9. Micro	9. Microphone (Select one)					
N	MW-MC9T	225.00	MICROPHONE, STD, CH-721, ANGLED CONNECTOR			
N	MAMW-ZN9F	195.00	MICROPHONE, DESKTOP			
N	MAMW-NMC9D	160.00	MICROPHONE, NOISE CANCELLING, CH-721 CONTROL UNIT			
N	MAMW-NMC7Z	80.00	MICROPHONE, STD, STRAIGHT CONNECTOR			
Dual Co	ntrol Unit Microphor	ne (Select one)				
N	MAMW-NMC9D	160.00	MICROPHONE, NOISE CANCELLING, CH-721 CONTROL UNIT			
N	MAMW-NMC7Z	80.00	MICROPHONE, STD, STRAIGHT CONNECTOR			
10. Moi	unting/Cabling Kit					
N	MAMW-NZN7R	360.00	ACCESSORIES, XG-75M/M7300 REMOTE MOUNT, For 50W and below			
N	MAMW-NZN6W	274.50	ACCESSORIES, XG-75M/M7300 FRONT MOUNT, For 50W and below			
N	MAMW-ZN9Q	433.21	ACCESSORIES, XG-75M/M7300, HIGH POWER, REM 60W and above			
N	MAMW-ZN9P	760.00	KIT, INSTALLATION, VRS, 60W and above VRM, Includes accessories and mounting kit for the complete VRS package.			
N	MAMW-NZN8X	720.00	KIT, INSTALLATION, VRS, 50W and below VRM, Includes accessories and mounting kit for the complete VRS package.			
N	MW-ZN2E	720.00	KIT, INSTALLATION, VRS, W/CH-721 VRS Includes accessories and mounting kit for the complete VRS package			

NOTE: Mounting/Cabling Kit includes Power Cable, External Speaker, Mounting Bracket(s), Mic Hanger, and Radio Control Cable.

	Cable.					
11.	11. Miscellaneous					
Mot	torcycle Kit					
Ν	MAMW-NZN7X	1,995.00	KIT, MOTORCYCLE W/ ACC CABLE, VHF/UHF			
Ν	MAMW-NZN7Y	1,950.00	KIT, MOTORCYCLE W/O ACC CABLE, VHF/UHF			
Ν	MAMW-NZN9H	1,995.00	KIT, MOTORCYCLE W/ACC CABLE, 700/800			
Ν	MAMW-NZN9J	1,950.00	KIT, MOTORCYCLE W/O ACC CABLE, 700/800			
V	LE-OM806HDBKTNCDS	s 87.92	ANTENNA, 800 MHZ, BLACK BASE, STRD COAX For motorcycle			
			applications			
Pro	gramming and Option Cable	es				
Ν	MAMW-NCL8B	190.00	CABLE, OPTIONS			
Ν	MW-CL8E	120.00	CABLE, Y CAN, BLACK, 10 IN			
Ν	MAMW-NCL8T	115.00	CABLE, SERIAL DATA, 20 FT			
Ν	MAMW-NCL8C	90.00	CABLE, CH-721 OPTION CABLE			
Ν	MAMW-NCL7R	90.00	CABLE, SERIAL PROGRAMMING, CH-721			
Ν	MATQ-NCL8U	180.00	CABLE, PROGRAMMING, CH-721 FRONT CONNECTOR			
Ν	MAMW-NCL9L	90.00	CABLE, SERIAL PROGRAMMING, HHC-731			
Ν	MW-CJ3D	350.00	CABLE, KVL KEY LOADING (CH-721/HHC-731)			



XG-75M/M7300 MOBILES

Band: 700/800, VHF, UHF Product Code: MW

E/C	Model No.	List Price \$	Description			
11. Miscellaneous (Cont'd)						
Addition	al Accessories					
S	KT-013492-002	325.00	KEYCAP KIT, SCAN, LARGE, ARROW KIT, 50 PK			
S	KT-013492-001	140.00	KEYCAP KIT, SYSTEM, BLANK WHITE, CH-721, 50 PK			
S	KT-013492-003	170.00	KEYCAP KIT, SYSTEM, OPTIONAL			
S	FM-013327	120.00	KEYCAP KIT, SYSTEM			
S	FM-013332	125.00	KEYCAP KIT, SCAN, CH-721			
Warranty	/					
Ν	MW-Y1EWM	80.00	WARRANTY, EXTENDED 1 YR, MOBILE			
N	MW-Y2EWM	130.00	WARRANTY, EXTENDED 2 YR, MOBILE			
N	MW-Y3EWM	180.00	WARRANTY, EXTENDED 3 YR, MOBILE			
N	MW-Y1XWR	300.00	WARRANTY, EXTENDED 1 YR, REPEATER			
N	MW-Y2XWR	350.00	WARRANTY, EXTENDED 2 YR, REPEATER			
N	MW-Y3XWR	400.00	WARRANTY, EXTENDED 3 YR, REPEATER			
Industry	Canada					
Ν	MAMW-NEC1A	20.00	OPTION, INDUSTRY CANADA			
Manuals						
V	MAMM-780MW	65.00	MANUAL, MAINT, XG-75M/M7300, M5300 (700/800)			
V	MM450MW	65.00	MANUAL, MAINT, XG-75M/M7300, UHF			
V	MM150MW	65.00	MANUAL, MAINT, XG-75M/M7300, 136-174 MHZ, 110W			
V	MAMM-100MW	65.00	MANUAL, MAINT, XG-75M/M7300, 136-174 MHZ, 50W			
V	MM400MW	25.00	MANUAL, INSTALL, XG-75M/M7300			
V	MAMM-785MW	65.00	MANUAL, MAINTENANCE, VRS7010 P25 VEHICULAR REPEATER			



XG-25M MOBILE

Issued: 09/29/22

Band: VHF, UHF, 700/800 Product Code: DM



XG-25M with Scan

The XG-25M portables are multi-mode radios that can operate on the following systems:

• EDACS®

• P25 Trunking

• Conventional

ProVoice[™]

• P25 Conventional

All XG-25M orders must be placed through the Product Configurator. The following is for information only.

E/C	Model No.	List Price \$	Description
1. Trans	sceiver (All models b	elow include th	e P25 Conventional Operational Mode Package)
С	DM-M78B	2,290.00	MOBILE, XG-25M, 700/800 MHZ, 35W
С	DM-MU1B	2,290.00	MOBILE, XG-25M, 378-470 MHZ, 50W
С	DM-MV1B	2,290.00	MOBILE, XG-25M, 136-174 MHZ, 50W
2. Ante	nnas		
S	AN-125001-001	40.00	ANTENNA, BASE, STANDARD ROOF MOUNT
S	AN-125001-002	80.00	ANTENNA, BASE, STANDARD ROOF MOUNT LOW LOSS
S	AN-125001-003	45.00	ANTENNA, BASE, THICK ROOF MOUNT
S	AN-125001-004	85.00	ANTENNA, BASE, THICK ROOF MOUNT LOW LOSS
S	AN-125001-005	135.15	ANTENNA, BASE, STANDARD ROOF MNT GPS
S	AN-125001-006	175.00	ANTENNA, BASE, STANDARD ROOF MOUNT LOW LOSS GPS
S	AN-125001-007	70.00	ANTENNA, BASE, MAGNETIC ROOF MOUNT
S	AN-125001-008	90.00	ANTENNA, BASE, MAGNETIC MOUNT LOW LOSS
S	AN-225001-001	90.00	ANTENNA, ELEMENT, 700/800 3DB
S	AN-225001-003	170.00	ANTENNA, ELEMENT, 700/800 3 DB ELEV FD NGP
S	AN-225001-004	60.00	ANTENNA, ELEMENT, 700/800 2 DB LOW PROFILE
S	AN-225001-005	90.00	ANTENNA, ELEMENT, 700/800 5 DB
S	AN-225003-004	85.00	ANTENNA, ELEMENT, LOW PROFILE, 0 DB, UHF-L
S	AN-225004-004	65.00	ANTENNA, ELEMENT, LOW PROFILE, 0 DB, UHF-H
S	AN-225003-001	110.00	ANTENNA, ELEMENT, 1/4, 0 DB, UHF-L
S	AN-225004-001	110.00	ANTENNA, ELEMENT, 1/4, 0 DB, UHF-H



XG-25M MOBILE

Band: VHF, UHF, 700/800 Product Code: DM

E/C	Model No.	List Price \$	Description		
2. Anten	2. Antennas (Cont'd)				
S	AN-225002-001	140.00	ANTENNA, ELEMENT, 1/4, 0 DB, VHF		
S	AN-225002-003	90.00	ANTENNA, ELEMENT, 3 DB, VHF		
S	AN-225002-004	140.00	ANTENNA, ELEMENT, NGP, 2 DB, VHF		
S	AN-225006-001	40.00	ANTENNA ELEMENT, 136-941 MHZ		
S	AN-025187-001	155.00	ANTENNA, GPS, ROOF MOUNT		
3. Operational Mode Packages*					
NB	DM-PKGPT	825.00	FEATURE PACKAGE, P25 TRUNKING		
NB	DM-PKGED	825.00	FEATURE PACKAGE, EDACS TRUNKING		
NB	DM-P25ED	1,325.00	FEATURE PACKAGE, P25 TRUNKING & EDACS		

^{*}All Trunking Operational Mode Packages include Emergency, Dynamic Regroup, ProScan™, Priority System Scan, and 512 systems/groups.

4. GPS	4. GPS Option				
N	DM-MK5F	550.00	GPS KIT, XG-25M		
N	DM-CL2X	141.48	CABLE, OPTION, XG-25M		
5. Encr	5. Encryption Options*				
N	DM-PL4U	0.01	FEATURE, SINGLE-KEY-DES ENCRYPTION**		
N	DM-PL9E	0.01	FEATURE, SINGLE-KEY AES ENCRYPTION**		
N	DM-PL8Y	0.01	FEATURE, ENCRYPTION LITE***		
N	DM-PKG8F	650.00	FEATURE, 256-AES, 64-DES ECP ENCRYPTION (Includes 256-B		
			AES Encryption and 64-B DES Encryption for P25 & ProVoice)		
N	DM-PL7M	525.00	FEATURE, 256-AES, ECP ENCRYPTION for P25 and ProVoice		
N	DM-PL3V	425.00	FEATURE, 64B-DES ENCRYPTION P25 Trunking and ProVoice		

^{*}Ordering multi-key AES provides full P25 CAP compliance.



Issued: 09/29/22

^{**}Single-Key DES and Single-Key AES are available for P25 Conventional and P25 Trunked operation. Neither is available for EDACS operation.

^{***}Encryption Lite is standard on digital operational modes and is not available for EDACS. Encryption Lite must be selected in the Product Configurator.

XG-25M MOBILE

Band: VHF, UHF, 700/800 Product Code: DM

E/C	Model No.	List Price \$	Description	
6. Software Features				
Softwar	re Options			
Ν	DM-PL4E	250.00	FEATURE, CONVENTIONAL VOTE SCAN	
N	DM-PL4N	110.00	FEATURE, BLUETOOTH OPERATION	
N	DM-PL6T	20.00	FEATURE, MDC-1200	
N	DM-SP2V	0.01	FEATURE, FEDERAL/INTERNATIONAL STANDARD This	
			feature can only be configured for customers that are NOT FCC	
			regulated such as Federal (NTIA) and International customers.	
ProVoid	e, EDACS, and Pa	25 Software Options	3	
Ν	DM-PL7Z	0.01	FEATURE, 512 SYSTEMS/GROUPS*	
N	DM-PL3R	225.00	FEATURE, 1024+ SYSTEMS/GROUPS	
N	DM-PL5K	300.00	FEATURE, ProFile™ OVER-THE-AIR PROGRAMMING	
N	DM-PL7P	225.00	FEATURE, DATA OPERATION	
-	stems/groups is a s			
ProVoid	e and EDACS Sof	tware Options		
N	DM-PL7G	120.00	FEATURE, ESK/P25 PERSONALITY LOCK	
N	DM-PL7N	65.00	FEATURE, RADIO TEXTLINK	
N	DM-PL3Y	60.00	FEATURE, STATUS MESSAGE	
N	DM-PL4W	75.00	FEATURE, CONTROL AND STATUS SERVICES	
N	DM-PRO	275.00	FEATURE, PROVOICE (Must have Operational Mode Package	
	DM DLOV	005.00	containing EDACS for this upgrade)	
N	DM-PL3X	225.00	FEATURE, EDACS DATA	
	ftware Options			
N	DM-PL5L	525.00	FEATURE, P25 OVER-THE-AIR REKEYING	
N	DM-PL4F	250.00	FEATURE, P25 PHASE 2, TDMA	
N	DM-PL8M	175.00	FEATURE, EDATA	
N	DM-PL8N	175.00	FEATURE, IN-BAND GPS	
N	DM-LLA	100.00	FEATURE, LINK LAYER AUTHENTICATION	
	trol Unit			
N	DM-ZN9Z	710.00	KIT, CONVERSION, CH-25 REM CTRL HD, 30 FT	
8. Micr	ophone (Select o	ne)		
N	DM-MC9U	295.00	MICROPHONE, DESKTOP, XG-25M	
N	DM-MC9V	225.00	MIC, NOISE CANCELING WITH LTW CONNECTOR	
N	DM-MC9R	80.94	MICROPHONE, STANDARD, XG-25M	
9. Mounting/Cabling Kit				
N	DM-ZN9X	195.00	KIT, ACCESSORIES, XG-25M	



XG-25M MOBILE

Band: VHF, UHF, 700/800 Product Code: DM

E/C	Model No.	List Price \$	Description		
10. Mis	10. Miscellaneous				
Additional Accessories					
N	DM-MN1D	27.00	SPEAKER, MOBILE, 4 OHM		
Program	nming and Option	Cables			
N	DM-CL2X	285.00	CABLE, OPTION, XG-25M		
N	DM-CL2Y	90.00	CABLE, PROGRAMMING, XG-25M		
N	DM-CJ3D	350.00	CABLE, KVL KEY LOADING (CH-721/HHC-731)		
Warrant	у				
N	DM-Y1EWM	80.00	WARRANTY, EXTENDED 1 YR, MOBILE		
N	DM-Y2EWM	130.00	WARRANTY, EXTENDED 2 YR, MOBILE		
N	DM-Y3EWM	180.00	WARRANTY, EXTENDED 3 YR, MOBILE		
Industry	Industry Canada				
N	DM-EC1A	20.00	OPTION, INDUSTRY CANADA		
Manuals					
V	MM100DM	65.00	MANUAL, MAINTENANCE, XG-25M, VHF		
V	MM450DM	65.00	MANUAL, MAINT, XG-25M, UHF		
V	MM780DM	65.00	MANUAL, MAINTENANCE, XG-25M, 700/800 MHZ		
V	MM400DM	25.00	MANUAL, INSTALLATION, XG-25M		



Issued: 09/29/22

M5300 MOBILES

Band: 800 Product Code: HK





M5300 with CH-721 Scan

M5300 with CH-721 System

The M5300 mobiles are multi-mode radios that can operate on the following systems:

• EDACS®

• P25 Trunking

Conventional

ProVoice[™]

• P25 Conventional

All M5300 orders must be placed through the Product Configurator. The following is for information only.

E/C	Model No.	List Price \$	Description			
1. Trans	1. Transceiver (All models below include the P25 Conventional Operational Mode Package)					
M5300 8	M5300 800 MHz					
С	MAHK-S8MEX	2,375.00	MOBILE, 800 MHZ, EDACS UTILITY			
2. Antennas						
S	AN-125001-001	40.00	ANTENNA, BASE, STANDARD ROOF MOUNT			
S	AN-125001-002	80.00	ANTENNA, BASE, STANDARD ROOF MOUNT LOW LOSS			
S	AN-125001-006	175.00	ANTENNA, BASE, STANDARD ROOF MOUNT LOW LOSS GPS			
S	AN-125001-003	45.00	ANTENNA, BASE, THICK ROOF MOUNT			
S	AN-125001-004	85.00	ANTENNA, BASE, THICK ROOF MOUNT LOW LOSS			
S	AN-125001-007	70.00	ANTENNA, BASE, MAGNETIC ROOF MOUNT			
S	AN-125001-008	90.00	ANTENNA, BASE, MAGNETIC MOUNT LOW LOSS			
S	AN-025137-008	510.00	ANTENNA, YAGI, 800 MHZ, 10 dB GAIN			
N	MAHK-NAN3L	160.00	ANTENNA, GPS MAGNET MOUNT			
N	MAHK-NAN5F	155.00	ANTENNA, GPS, ROOF MOUNT			
S	AN-225001-001	90.00	ANTENNA, ELEMENT, 700/800 3dB			
S	AN-225001-003	170.00	ANTENNA, ELEMENT, 700/800 3dB ELEV FD NGP			
S	AN-225001-004	60.00	ANTENNA, ELEMENT, 700/800 2dB LOW PROFILE			
S	AN-225001-005	90.00	ANTENNA, ELEMENT, 700/800 5dB			

For keyloader, see section 9.



M5300 MOBILES

Band: 800 Product Code: HK

E/C	Model No.	List Price \$	Description	
2. Ante	nnas (Cont'd)			
S S S	AN-225005-001 AN-225005-002 AN-225005-003 AN-225005-004	90.00 195.00 195.00 60.00	ANTENNA, ELEMENT, 900, 3dB ANTENNA, ELEMENT, 900, 3dB, EF ANTENNA, ELEMENT, 900, NGP, 3dB, EF ANTENNA, ELEMENT, 900, LOW PROFILE, 3dB	
3. GPS	Options			
N N	MAHK-NMK5F MAHK-NCL8B	525.00 195.00	GLOBAL POSITIONING SYSTEM (GPS) CABLE, OPTIONS	
4. Oper	ational Mode Packag	ges		
NB	MAHK-PKUPT	750.00	FEATURE, UPGRADE TO P25 TRUNKING (Includes Analog Conventional operation, For 800 MHz only)	
5. Encryption Options				
N	HK-PL4U	0.01	FEATURE, SINGLE-KEY-DES ENCRYPTION* Included with MAHK-PKUPV, MAHK-PKUPT, and MAHK-PKUPC only	
N	HK-PL9E	0.01	FEATURE SINGLE-KEY AES ENCRYPTION*	
NB	MAHK-PKG8F	595.00	FEATURE, 256-AES, 64-DES ECP Encryption (Includes 256-B AES Encryption and 64-B DES Encryption for P25 & ProVoice, For 800 MHz only)	
N	MAHK-NPL3V	395.00	FEATURE, 64B-DES Encryption for P25 and ProVoice	
N	MAHK-NPL7M	495.00	FEATURE, 256B-AES Encryption for P25 and ProVoice	

^{*}Single-Key DES and Single-Key AES are available for P25 Conventional and P25 Trunked operation. Neither is available for EDACS operation.

6. Software Features

Software Options					
N	HK-PL4E	240.00	FEATURE, CONVENTIONAL VOTE SCAN		
N	MAHK-NPL7K	110.00	FEATURE, DIRECT FREQUENCY ENTRY		
N	MAHK-NPL6T	19.50	FEATURE, MDC-1200		



Issued: 09/29/22

M5300 MOBILES

Issued: 09/29/22

Band: 800 Product Code: HK

E/C	Model No.	List Price \$	Description
6. Softv	vare Features (Con	t'd)	
ProVoic	e, EDACS, and P25	Software Options	
N	MAHK-NPL7Z	0.00	FEATURE, 512 SYSTEMS/GROUPS*
N	HK-PL4W	50.00	FEATURE, CONTROL AND STATUS SERVICES
NB	MAHK-PKUPV	250.00	FEATURE, UPGRADE TO ProVoice (Must have Operational Mode
			Package containing EDACS for this upgrade)
*512 sys	tems/groups is a star	ndard feature	
EDACS S	Software Options		
N	MAHK-NPL5K	265.00	FEATURE, ProFile™ OVER-THE-AIR PROGRAMMING
N	MAHK-NPL3R	215.00	FEATURE, MAXIMUM (1,204+) SYSTEMS/GROUPS
N	MAHK-NPL3X	215.00	FEATURE, EDACS DATA
N	MAHK-NPL7G	110.00	FEATURE, EDACS SECURITY KEY
N	MAHK-NPL7N	60.00	FEATURE, RADIO TEXTLINK
N	MAHK-NPL3Y	55.00	FEATURE, STATUS MESSAGE
	tware Options		
N	HK-PL5L	495.00	FEATURE, P25 OVER-THE-AIR-REKEYING (OTAR)
N	HK-PL4F	250.00	FEATURE PACKAGE, P25 PHASE 2, TDMA
N	MAHK-NPL7P	215.00	FEATURE, P25 DATA (For 800 MHz only)
N	HK-PL8M	150.00	FEATURE, EDATA
N N	HK-PL8N HK-LLA	150.00 75.00	FEATURE, IN-BAND GPS FEATURE, LINK LAYER AUTHENTICATION
			PEATURE, LINK LATER AUTHENTICATION
	rol Unit (Select one		CONTROL UNIT OU FOA COAN EDONT MOUNT
N	MAHK-NCP9G	685.00	CONTROL UNIT, CH-721, SCAN, FRONT MOUNT
N N	MAHK-NCP9H MAHK-NCP9E	790.00 720.00	CONTROL UNIT, CH-721, SYSTEM, FRONT MOUNT CONTROL UNIT, CH-721 SCAN, REMOTE MOUNT
N	MAHK-NCP9F	825.00	CONTROL UNIT, CH-721 SCAN, REMOTE MOUNT CONTROL UNIT, CH-721, SYSTEM, REMOTE MOUNT
N	MAHK-NCP9P	900.00	CONTROL UNIT, HHC-731
N	MAHK-NZN9G	472.78	KIT, HHC-731, INSTALLATION ACCESSORIES
	ntrol Units (Order N		
			and accessories. Then order dual control options to provide a
	•		, mounting bracket and hardware.
N	MAHK-NZN7C	1,115.00	CONTROL UNIT, DUAL CONTROL, 2-6, CH-721, SCAN WITH
		,	INSTALLATION HARDWARE
N	MAHK-NZN7D	1,220.00	CONTROL UNIT, DUAL CONTROL, 2-6, CH-721, SYSTEM WITH
			INSTALLATION HARDWARE



M5300 MOBILES

Band: 800 Product Code: HK

E/C	Model No.	List Price \$	Description
8. Micro	ophone (Select one)		
N N N	MAHK-NMC7Z MAHK-NMC9D MAHK-ZN9F MAHK-NMC9C	80.00 160.00 195.00 330.00	MICROPHONE, STANDARD, CH-721 CONTROL UNIT MICROPHONE, NOISE CANCELING, CH-721 CONTROL UNIT MICROPHONE, DESKTOP MICROPHONE, DTMF, CH-721 CONTROL UNIT
Dual Co	ntrol Unit Microphon	e (Select one)	
N N	MAHK-NMC9D MAHK-NMC7Z	160.00 80.00	MICROPHONE, NOISE CANCELLING, CH-721 CONTROL UNIT MICROPHONE, STANDARD, CH-721 CONTROL UNIT
9. Mour	nting/Cabling Kit		
N N	MAHK-NZN7R MAHK-NZN6W	360.00 274.50	ACCESSORIES, M5300 REMOTE MOUNT ACCESSORIES, M5300 FRONT MOUNT
	Mounting/Cabling Kit inc Radio Control Cable.	cludes Power Cable	e, External Speaker, Mounting Bracket(s), Mic Hanger, and
10. Mis	cellaneous		
Motorcy			
N N V	MAHK-NZN9H MAHK-NZN9J LE-OM806HDBKTN0	1,995.00 1,950.00 CDS 87.92	KIT, MOTORCYCLE W/ACC CABLE, 800/900 KIT, MOTORCYCLE W/O ACC CABLE, 800/900 ANTENNA, 800 MHZ, BLACK BASE, STRD COAX For motorcycle applications
Cables			
N N N N N	MAHK-NCL8B MAHK-NCL8T MAHK-NCL8C MAHK-NCL7R MATQ-NCL8U MAHK-NCL9L	195.00 185.00 90.00 90.00 180.00 90.00	CABLE, OPTIONS CABLE, SERIAL DATA, 20 FT CABLE, CH-721 OPTION CABLE CABLE, SERIAL PROGRAMMING, M5300 CABLE, PROGRAMMING, CH-721 FRONT CONNECTOR CABLE, SERIAL PROGRAMMING, HHC-731
Addition	nal Accessories		
S S S S	KT-013492-002 KT-013492-001 KT-013492-003 FM-013327 FM-013332	325.00 140.00 170.00 120.00 125.00	KEYCAP KIT, SCAN, LARGE, ARROW KIT, 50 PK KEYCAP KIT, SYSTEM, BLANK WHITE, CH-721, 50 PK KEYCAP KIT, SYSTEM, OPTIONAL KEYCAP KIT, SYSTEM KEYCAP KIT, SCAN, CH721



M5300 MOBILES

Band: 800 Product Code: HK

E/C	Model No.	List Price \$	Description		
10. Mis	10. Miscellaneous (Cont'd)				
Warrant	:y				
N	HK-Y1EWM	80.00	WARRANTY, EXTENDED 1 YR, MOBILE		
N	HK-Y2EWM	130.00	WARRANTY, EXTENDED 2 YR, MOBILE		
N	HK-Y3EWM	180.00	WARRANTY, EXTENDED 3 YR, MOBILE		
Industry	y Canada				
N	MAHK-NEC1A	5.00	OPTION, INDUSTRY CANADA		
Manuals	5				
V	MAMM-780MW	65.00	MANUAL, MAINT, XG-75M/M7300, M5300 (700/800)		
V	MAMM-900HK	65.00	MANUAL, MAINT, M5300, 900 MHZ		
V	MM400HK	25.00	MANUAL, INSTALL, M5300		



This page intentionally blank



CS7000 CONTROL STATION

Product Code: MW, HK



Standard Features

- P25 Trunking and Conventional
- EDACS® Operation
- Unity® XG-100M Full-Spectrum Multiband
- XG-75M/M7300 Dual-Band 700/800 MHz with 35W Output Power
- M5300 at 800 MHz or 900 MHz with 35W Output Power
- Half-Duplex Voice and Data
- Software Configurable
- Over-the-Air Programming
- TIA/EIA-232 Serial Interface or USB
- Supports up to 5 CAN Peripheral

Optional Features

• Desktop Control Unit



Issued: 09/29/22

CS7000 CONTROL STATION

Product Code: MW, HK

All CS7000 orders must be placed through the Product Configurator. The following is for information only.

CS7000 model numbers require a Unity XG-100M, XG-75M/M7300, or M5300 mobile to complete the configuration for control station operation. The CS7000 is presented in the Product Configurator as an installation option for the model and feature set of the radio being ordered.

E/C	Model No.	List Price \$	Description
N	XMZN8L	5,675.00	CONTROL STATION, CS7000, LOCAL/REMOTE CONTROL, UNITY XG-100M*
N	XMZN8K	3,240.00	CONTROL STATION, CS7000, LOCAL CONTROL, UNITY XG-100M*
N	MAMW-NZN8L	5,675.00	CONTROL STATION, CS7000, LOCAL/REMOTE CONTROL, M7300*
N	MAMW-NZN8K	3,240.00	CONTROL STATION, CS7000, LOCAL CONTROL, M7300
N	MAHK-NZN8L	5,675.00	CONTROL STATION, CS7000, LOCAL/REMOTE CONTROL, M5300
N	MAHK-NZN8K	3,240.00	CONTROL STATION, CS7000, LOCAL CONTROL, M5300*

^{*}For CS7000 Local/Remote Control, a remote CH-721 control unit can be used for additional remote control functionality. The CS7000 does not support DDC-100 operation. Refer to the Conventional Tone Remote Controller pages herein for information on the tone remote controller and its options.

Control Units

N	MAMW-ZN9B	2,140.00	CONTROL UNIT, SP721, DESKTOP CONTROLLER
Micropho	ne (Select one)		
N	MAHK-NMC7Z	80.00	MICROPHONE, STANDARD, CH-721 CONTROL UNIT
N	MAMW-ZN9F	195.00	MICROPHONE, DESKTOP
Antennas	;		
V	AN-025137-003	230.00	ANTENNA, YAGI, UHF-L 375-403 MHZ, 10 dB GAIN
V	AN-025137-004	230.00	ANTENNA, YAGI, UHF-L 406-440 MHZ, 9 dB GAIN
V	AN-025137-005	230.00	ANTENNA, YAGI, UHF-H 440-480 MHZ, 10 dB GAIN
V	AN-025137-012	350.00	ANTENNA, YAGI, UHF-H 470-512 MHZ, 9 dB GAIN
S	AN-025137-007	729.00	ANTENNA, YAGI, 700 MHZ, 10 dB GAIN
S	AN-025137-008	510.00	ANTENNA, YAGI, 800 MHZ, 10 dB GAIN
V	AN-025137-010	435.00	ANTENNA, 700/800 MHZ YAGI, 6.5 dB
V	AN-025137-009	200.00	ANTENNA, YAGI, 900 MHZ, 10 dB GAIN



CS7000 CONTROL STATION

Product Code: MW, HK

E/C	Model No.	List Price \$	Description		
Mountin	Mounting/Cabling Kit				
N	MAHK-NMA6P	290.00	BRACKET KIT, RACK MOUNT, CS7000 For use with M5300		
N	MAMW-NMA6P	160.00	BRACKET KIT, RACK MOUNT, CS7000 For use with M7300		
N	XMMA6P	160.00	BRACKET KIT, RACK MOUNT, CS7000 For use with Unity		
			XG-100M		
Cables					
N	MAMW-ZN9C	115.00	CABLE ASSEMBLY, CAN, 30 FT STRAIGHT-RIGHT		
N	MAMW-ZN9D	265.00	CABLE ASSEMBLY, CAN, 90 FT STRAIGHT-RIGHT		
N	MAMW-ZN9E	685.00	CABLE ASSEMBLY, CAN, 250 FT STRAIGHT-RIGHT		
N	MAMW-NCL8B	190.00	CABLE, OPTIONS		
N	MAHK-NCL8T	185.00	CABLE, SERIAL DATA, 20 FT		
N	MAHK-NCL8C	90.00	CABLE, CH-721 OPTION CABLE		
N	MAHK-NCL7R	90.00	CABLE, SERIAL PROGRAMMING, M5300		
N	MATQ-NCL8U	180.00	CABLE, PROGRAMMING, CH-721 FRONT CONNECTOR		
Manuals	3				
V	MAMM-07KCS	35.00	MANUAL, MAINTENANCE, OPERATOR/INSTALLATION, CS7000		



This page intentionally blank

CONVENTIONAL DC, TONE, AND IP TONE REMOTE CONTROLLER

Band: NA Product Code: RC

Issued: 09/29/22





Standard Features

- Field Programmable by PC
- Controls and displays up to 4 channels
- Intercom
- Monitor
- Mute
- Alert Tone
- Programmable Auxiliaries
- 30 dB of compression and 3 watts of speaker audio
- Installation Manual
- Maintenance Manual

Optional Features

- Wall Mount Bracket
- External Tone Cable
- Programming Cable and Software
- Headset and Footswitch
- Remote Button "CG OFF"
- Remote Button "RP OFF"
- Remote Button "RX2"

E/C	Model No.	List Price \$	Description		
Conven	Conventional DC Remote Controller				
V	ID-431-24-46M	1,220.00	CONTROL UNIT, MODEL 24-46 DC REMOTE WITH DESK MIC		
V	ID-431-24-46H	1,120.00	CONTROL UNIT, MODEL 24-46 DC REMOTE WITH HANDSET		
Conven	tional Tone Remote	Controller			
V	ID-431-24-67M	1,395.00	CONTROL UNIT, 24-67 TONE RMT W/DESK MIC		
V	ID-431-24-67H	1,295.00	CONTROL UNIT, 24-67 TONE RMT W/HANDSET		
IP Tone	Remote Controller				
V	CU-017947	1,250.00	CONTROL UNIT, MODEL 24-66 VOIP REMOTE WITH HANDSET		
V	CU-017948	1,185.00	CONTROL UNIT, MODEL 24-66 VOIP REMOTE WITH DESK MIC		



CONVENTIONAL DC, TONE, AND IP TONE REMOTE CONTROLLER

Band: NA Product Code: RC

E/C	Model No.	List Price \$	Description
Conventional DC Remote Options			
V	ID-431-RBC-411	90.00	KIT, 4-WIRE AUDIO, DC REMOTE
V	ID-431-RBC-412	90.00	KIT, ALTERNATE LINE/SUPERVISORY CONTROL, DC REMOTE
V	ID-431-RBC-413	50.00	KIT, PARALLEL TX INDICATOR, DC REMOTE
Convent	tional Tone Remote (Options	
V	ID-431-RBC-622	305.00	KIT, DTMF ENCODER, TONE REMOTE
V	ID-431-RBC-615	305.00	KIT, 2ND LINE WITH SUMMED AUDIO, TONE REMOTE (not compatible with 4-Wire Audio)
V	ID-431-RBC-620	235.00	KIT, ALPHANUMERIC DISPLAY, TONE REMOTE (not compatible with Clock/Vu Meter)
V	ID-431-RBC-613	190.00	KIT, PARALLEL TX, NOTCH FILTER, TONE REMOTE
V	ID-431-RBC-611	90.00	KIT, 4-WIRE AUDIO, TONE REMOTE (not compatible with 2nd Line Summed Audio)
V	ID-431-RBC-612	100.00	KIT, ALTERNATE/SUPERVISORY CONTROL, TONE REMOTE
V	ID-431-RBC-614	20.00	KIT, 12 VDC POWER CABLE, TONE REMOTE
V	ID-431-RBC-616	40.00	KIT, ONE TOUCH TX, TONE REMOTE
Options	/Accessories Commo	on to Conventior	nal Models
V	ID-431-RBC-007	575.00	HEADSET, WITH FOOTSWITCH
V	ID-431-RBC-003	220.00	KIT, PROGRAMMING CABLE AND SOFTWARE
V	ID-431-RBC-002	90.00	CABLE, EXTERNAL TONE
V	ID-431-RBC-006	80.00	MANUAL, MAINTENANCE (Additional Copy)
V	ID-431-RBC-001	65.00	KIT, WALL MOUNT BRACKET
V	ID-431-RBC-005	35.00	MANUAL, INSTALLATION (Additional Copy)
Options	Applicable With Con	ventional MAST	R [®] III Stations
V	ID-900-0718QQ	40.00	KEYCAP, REMOTE "CG OFF"
V	ID-900-0718RR	40.00	KEYCAP, REMOTE "RP OFF"
V	ID-900-0718SS	40.00	KEYCAP, REMOTE "RX2"



RADIO PROGRAMMING

Product Code: N/A



RADIO PROGRAMMER

L3Harris Radio Personality Manager (RPM) and RPM2 are Windows-based PC applications that allow administrators to retrieve, edit, store, and program personality information for L3Harris portable and mobile radios. RPM2 software supports XG-15P, XG-25P, XG-75P, XL-45P, XL-95P, XL-150P, XL-185P, XL-200P, and XL-400P portable subscriber units and XG-25M, XG-75M, Unity® XG-100M, XL-185M, and XL-200M radios — simplifying administration of mixed fleets and providing a level of flexibility unprecedented in the industry. RPM software supports XG radios and some legacy portable and mobile radios. L3Harris Radio Programming Packages contain software and annual update services, allowing customers access to the latest RPM/RPM2 software at no charge for each license that is purchased from L3Harris. Programming interface modules and product-specific programming cables may be selected from the options/accessories page.

NOTE: RPM and RPM2 are supported on the following operating systems:

RPM: Windows® 7, Windows 8, Windows 8.1, Windows Server® 2008 R2, Windows 10

RPM2: Windows 7, Windows 8, Windows 8.1, Windows 10

RPM supports the following radio models in P25 trunked, EDACS trunked, and Conventional modes: Unity XG-100P, Unity XG-100M, XG-75P, XG-75M, P7300, M7300, P7200, M7200, P5300, M5300, P5400, P5500, P7100^{IP}, M7100^{IP}, P5200, P5100, XG-25P, XG-25M, XG-15P, Jaguar™ 700P, and Jaguar 725M.

RPM2 supports the following radio models in P25 trunked, EDACS trunked, and Conventional modes: XL-400P, XL-200P, XL-185P, XL-150P, XL-95P, XL-45P, XG-75P, XG-25P, XG-15P, XL-200M, XL-185M, Unity XG-100M, XG-75M, and XG-25M.

Right to copy and site licenses are available. Please contact Software Services at 1-800-528-7711 for details.



RADIO PROGRAMMING

Product Code: N/A

Standard Features	Optional Features
-------------------	-------------------

- Windows®-based PC Programming Software
- User-friendly Windows interface
- Extensive On-line Help
- Standard program supports all current and many legacy radios
- Annual Update Service

- Windows-based PC Programming Software
 - Capability to use the same personalities for different radios

E/C	Model No.	List Price \$	Description		
Windov	Windows-Based Radio Programming Software				
Ν	SS-SW1E	895.00	RPM/RPM2 WITH ANNUAL UPDATES (NO DONGLE)		
Ν	SS-SW1D	1,095.00	RPM/RPM2 W/MAST DONGLE & ANNUAL UPDATES		
Ν	SS-SW1M	1,095.00	RPM/RPM2 W/DIST DONGLE & ANNUAL UPDATES		
LD	MATQ-S3416	800.00	SERVICE, KEY MANAGER UPDATE SERVICE		
			Annual software update services purchased in conjunction with		
			TQS3416 Keeps your TQS3416 software current as new		
			releases are made available. Price covers 1-year enrollment.		
Over-th	ne-Air Programming				
S	AE/LZY213771/1	10,050.00	SOFTWARE, ProFile MANAGER		
Advanc	ed Access Control				
N	SS-DF3A	450.00	DONGLE, MASTR, AAC With RPM/RPM2 license		
N	SS-DF3B	450.00	DONGLE, DISTRIBUTION, AAC With RPM/RPM2 license		
N	SS-DF3C	200.00	DONGLE, SECONDARY DISTRIBUTION, AAC Without		
			RPM/RPM2 license		
Device	Manager				
LD	NM-SG9B	10,000.00	LICENSE, DEVICE MANAGER PREMIUM		
LD	NM-SG9A	5,000.00	LICENSE, DEVICE MANAGER PRO		
LD	MASS-NSG8X	5,000.00	LICENSE, DEVICE MANAGER PRO TO PREMIUM UPGRADE		
S	AA-016293-001	1,439.00	ADAPTER, 16-PORT SERIAL TO USB		
S	CA-016292-001	9.50	ADAPTER, CABLE, RJ45 (F) TO DB-9 (M)		



RADIO PROGRAMMING

Product Code: N/A

E/C	Model No.	List Price \$	Description		
Sympho	Symphony Dispatch Console				
N	SS-SH4V	6,500.00	LICENSE, BASE SIP, 4 EXTENSIONS, 8 CALLS License allows the Symphony console to connect up to 4 telephone extensions and process up to 8 simultaneous calls when connected to a Cisco® Unified Call Manager or Cisco Unified Call Manager Express		
N	SS-SH4U	2,500.00	LICENSE, RADIO UNIT MONITOR License allows monitoring of RUM-enabled P25 subscriber units. Requires SR10A.3 or later VIDA network		
N	SS-SH5B	2,000.00	LICENSE, BASE SIP, ADD TO ENT/PREM BUNDLE License adds option UD-SH4V to Symphony Enterprise and Premier Console Bundles. Requires UD-ZM1D, UD-ZM1E, UD-ZN2A, or UD-ZN4Z		
N	SS-SH4W	1,500.00	LICENSE, SIP, ADD 4 EXTENSIONS, 8 CALLS License provides capacity for 4 additional extensions and 8 additional calls. Requires License UD-SH4V		
N	SS-SH4R	750.00	LICENSE, DISCREET LISTENING License allows Discreet Listening of P25 individual calls		
N	SS-SH3R	250.00	LICENSE, RADIO CHECK		
EDACS S	Security Key/P25 Per	sonality Lock			
S	CM-013373-002	20.91	SMART CARD READER, GEMALTO PC USB TR PIV		
Progran	nming Interface Modu	ıles			
S	TQ3370	525.00	KIT, PROGRAMMING INTERFACE MODULE, 110 VAC		
S	TQ3370-220	525.00	KIT, PROGRAMMING INTERFACE MODULE, 220 VAC		



RADIO PROGRAMMING

Product Code: N/A

E/C	Model No.	List Price \$	Description
Programming Cables Portables			
N	XF-CJ3A	170.00	CABLE, USB, PROGRAMMING For XL-400P
N	XL-CJ3A	170.00	CABLE, USB, PROGRAMMING For XL-200P
N	XS-CJ3A	170.00	CABLE, USB, PROGRAMMING For XL-185P
N	XV-CJ3A	170.00	CABLE, USB, PROGRAMMING For XL-150P
N	XN-CJ3A	250.00	CABLE, USB PROGRAMMING For XL-95P
N	XK-CJ3A	250.00	CABLE, USB PROGRAMMING For XL-45P
N	XPCJ3A	170.00	CABLE, USB, PROGRAMMING, UNITY XG-100P
S	CA-023407-001	265.43	CABLE, PROGRAMMING, XG-75, P7300/P5500/P5400/P5300, XG-25P, and XG-15P
S	MATQ-03421	205.00	ADAPTER CABLE, USB TO RS-232 Allows newer PCs to
			interface with L3Harris PC programming accessory cables.
Mobiles	;		
V	W95-0118-001	20.00	CABLE, USB TYPE-A TO TYPE-C M/M For XL-185M and XL-200M
N	XMCL8U	180.00	CABLE, PROGRAMMING, CH-100/CH-721 FRONT CONNECTOR, UNITY XG-100M
N	MATQ-NCL8U	180.00	CABLE, PROGRAMMING, CH-721 FRONT CONNECTOR, XG-75M/M7300/M5300
S	CA-104861	90.00	CABLE, SERIAL PROGRAMMING, CH-721, M7300/M7200/M5300
N	DM-CL2Y	90.00	CABLE, PROGRAMMING, XG-25M
Legacy	Portables		
S	TQ3419	205.00	CABLE, PROGRAMMING, P7200, P7100IP, P5200, AND P5100 TO PC RS-232
			NOTE: The portables do not require the TQ3370 interface box with this cable.
Legacy	Mobiles		
N	MAMV-NCL8R	100.00	CABLE, M7200, SERIAL PROGRAMMING
S	TQ3409	130.00	CABLE, PROGRAMMING, FOR M7100IP OR JAGUAR 725M, SHOP Plugs directly into the back of the transceiver NOTE: The M7100IP and Jaguar 725M do not require the TQ3370 interface box.
S	TQ3410	80.00	CABLE, PROGRAMMING, FOR M7100IP OR JAGUAR 725M, FIELD Plugs directly into the connector beside the control unit on the front of the transceiver NOTE: The M7100 ^{IP} and Jaguar 725M do not require the TQ3370 interface box.



TWO47™ TRUNKED BASE STATION

Band: 700, 800 Product Code: SN

Issued: 12/29/22



Supports the Following Configurations

- Phase 1 and Phase 2 Trunking
- P25 Data
- Single-site, multi-site, and simulcast configurations
- Compact (1 Rack Unit) integrated transceiver

Optional Features

• Optional AC site power converters

Open	Adaptable	Resilient
 Highest level of support for the Project 25 Air Interface including the P25 TDMA control channel 	 Advanced digital architecture providing a future-proof platform 	 Sites where every station is capable of being a control channel, working channel, and/or high velocity data channel
 API integration for location services (StatusAware) 	 One-touch configuration with self-provisioning for each channel 	• The most stringent cybersecurity standards
 Open Network Management through the Enterprise Network Manager 	 Power, space, and thermal efficiencies for a wide range of site configurations 	 Rugged construction to withstand harsh environments

TWO47™ TRUNKED BASE STATION

Band: 700, 800 Product Code: SN

All Two47 Trunked Base Station orders must be placed through Falcon, the Product Configurator. The following is for information only.

E/C	Model No.	List Price \$	Description	
С	SN-8TXMX	32,000.00	STATION, TWO47, P25T, 800 MHz, 806-825 RX	
С	SN-7TXMX	32,000.00	STATION, TWO47, P25T, 700 MHz	
N	SN-SJ3T	9,500.00	FEATURE, SOFTWARE, P25 PHASE 2, TWO47	
N	SN-PS3U	1,680.00	POWER SUPPLY MODULE, 120/240 VAC	
N	SN-PS3T	1,505.00	POWER SUPPLY SHELF, 120/240 VAC	
N	SN-PD3K	1,095.00	PANEL, BREAKER, DC	
Ν	SN-PD3L	60.00	PANEL, BREAKER, 5 AMP OPTION	
N	SN-PD3M	55.00	PANEL, BREAKER, 10 AMP OPTION	
N	SN-PD3N	60.00	PANEL, BREAKER, 25 AMP OPTION	
N	SN-CA5Y	30.00	POWER CORD, 120 VAC	
N	SN-MD9G	175.00	CONNECTOR KIT, GPS MULTISITE	
N	SC-MD9G	175.00	CONNECTOR KIT, GPS	
VN	SN-CB8A	7,260.00	COMBINER, TX, 4 CHN, 800 MHZ, EPX DC	
			For Channels 1 through 4	
VN	SN-CB8B	4,750.00	COMBINER, TX, 2 CHN, 800 MHZ, EPX DC	
			For Channels 5 through 6	
VN	SN-CB8C	10,120.00	COMBINER, TX, 4 CHN, 800 MHZ, DPM DC	
			For Channels 7 through 10	
VN	SN-CB7A	7,090.00	COMBINER, TX, 4 CHN, 700 MHZ, EXP DC	
			For Channels 1 through 4	
VN	SN-CB7B	5,080.00	COMBINER, TX, 4 CHN, 700 MHZ, EXP DC	
			For Channels 5 through 6	
VN	SN-CB7C	10,580.00	COMBINER, TX, 4 CHN, 700 MHZ, DPM DC	
			For Channels 7 through 10	
N	SN-MD9E	3,505.00	TIMING REFERENCE, MULTISITE	
N	SN-MD9H	3,505.00	TIMING REFERENCE, REDUNDANT MULTISITE	
С	SN-SVP25	750.00	SITE INTERFACE EQUIPMENT, P25T TWO47	
VN	SN-AM1M	2,790.00	AMP, TOWER TOP, 799-817MHZ	
N	SN-MR1H	2,295.00	RACK, OPEN, 86 IN (XTRA DP) WITH SUPPORT	
N	SN-MA6Q	85.00	GROUNDING SHIM, 28RU	
VN	SN-CJ4G	170.00	CONNECTOR, T-CONN 4-10FFF, COMBILENT CBLS	

EXPORT CONTROL NOTE: Our products may require a validated Export License issued by the Department of Commerce prior to exporting from the United States.



Issued: 12/29/22

TWO47™ TRUNKED BASE STATION

Band: 700, 800 Product Code: SN

Issued: 12/29/22

E/C	Model No.	List Price \$	Description
VN	SN-CG2L	2,830.00	MULTICOUPLER, 7/800MHZ, 3MHZ, 8PORT
VN	SN-CG2M	3,480.00	MULTICOUPLER, 7/800MHZ, 3MHZ, 16PORT
VN	SN-CG2K	2,830.00	MULTICOUPLER, 7/800MHZ, 6MHZ, 8PORT
VN	SN-CG2J	3,480.00	MULTICOUPLER, 7/800MHZ, 6MHZ, 16PORT
VN	SN-CG2N	2,830.00	MULTICOUPLER, 7/800MHZ, 9MHZ, 8PORT
VN	SN-CG2P	3,480.00	MULTICOUPLER, 7/800MHZ, 9MHZ, 16PORT
VN	SN-CG2R	2,830.00	MULTICOUPLER, 7/800MHZ, 12MHZ, 8PORT
VN	SN-CG2T	3,480.00	MULTICOUPLER, 7/800MHZ, 12MHZ, 16PORT
VN	SN-CG2W	2,830.00	MULTICOUPLER, RX, 799-817MHZ BW, 8PORT
VN	SN-CG2X	3,480.00	MULTICOUPLER, RX, 799-817MHZ BW, 16PORT
Ν	SN-CK4D	595.00	CABLE KIT, STATION CHN 1-4
Ν	SN-CK4E	530.00	CABLE KIT, STATION CHN 5-8
Ν	SN-CK4F	530.00	CABLE KIT, STATION CHN 9-10
Ν	SN-CK4G	595.00	CABLE KIT, STATION CHN 11-14
Ν	SN-CK4H	530.00	CABLE KIT, STATION CHN 15-18
Ν	SN-CK4J	530.00	CABLE KIT, STATION CHN 19-20
Ν	SN-CK4K	595.00	CABLE KIT, STATION CHN 21-24
VN	SN-CK4V	90.00	CABLE A, 851-869 MHZ, 4.3 TO 10MM
VN	SN-CK4W	170.00	CABLE B, 851-869 MHZ, 4.3 TO 10MM
VN	SN-CK4Y	170.00	CABLE F, 851-869 MHZ, 4.3-10MM/7-16MM
VN	SN-CK5A	170.00	CABLE A, 763-776 MHZ, 4.3 TO 10MM
VN	SN-CK5B	170.00	CABLE B, 763-776 MHZ, 4.3 TO 10MM
VN	SN-CK5D	170.00	CABLE F, 763-776 MHZ, 4.3-10MM/7-16MM
Simulca	st		
VM	SC-NTXP25-DC	34,000.00	TWO47 IP SIMULCAST,TX SITE,COMM EQUIP



This page intentionally blank



MASTR® V P25^{IP} TRUNKED BASE STATION

Band: VHF, UHF, 700, 800, 900

Product Code: SV

Issued: 09/29/22



Standard Features

- Project 25 Compliant Common Air Interface
- All the advantages of IP Network
- Digital Voice and Data

Optional Features

- AC/DC Power
- P25 Phase 1 or Phase 2

All MASTR V P25^{IP} Trunked Base Station orders must be placed through Falcon, the Product Configurator. The following is for information only.

E/C	Model No.	List Price \$	Description
С	MASV-900M1	15,650.00	STATION, MASTR V, P25T, 900 MHZ
С	MASV-800M1	15,650.00	STATION, MASTR V, P25T, 800 MHZ, 799-817 RX
С	MASV-800M1-A	15,650.00	STATION, MASTR V, P25T, 800 MHZ, 799-817 RX
С	MASV-STXMV	15,650.00	STATION, MASTR V, P25T, 800 MHZ, 806-824 RX
С	MASV-STXMV-A	15,650.00	STATION, MASTR V, P25T, 800 MHZ, 806-824 RX
С	MASV-700M1-A	15,650.00	STATION, MASTR V, P25T, 700 MHZ
С	SV-WTXMV	15,650.00	STATION, MASTR V, P25T, 494-512 MHZ
С	MASV-VTXMV	15,650.00	STATION, MASTR V, P25T, 470-494 MHZ
С	SV-UTXMV	15,650.00	STATION, MASTR V, P25T, 450-470 MHZ
С	SV-RTXMV	15,650.00	STATION, MASTR V, P25T, 403-430 MHZ
С	MASV-NTXMV	15,650.00	STATION, MASTR V, P25T, 380-400 MHZ
С	MASV-HTXMV	15,650.00	STATION, MASTR V, P25T, 150-174 MHZ



MASTR® V P25^{IP} TRUNKED BASE STATION

Band: VHF, UHF, 700, 800, 900

Product Code: SV

E/C	Model No.	List Price \$	Description
N	MASA-NMD6X	18,375.00	SiteLink, MASTR V
С	SAMD7Y	21,000.00	KIT, NETWORK SENTRY, CONTROL/DATA, WIN10
С	SAMD7Y-DC	21,000.00	KIT, NET SENTRY, CNTL/DATA, DC PWR, WIN10
N	SV-AW5U	8,560.00	POWER AMPLIFIER, LINEAR, 900 MHZ
N	SV-AW5R-A	8,560.00	POWER AMPLIFIER, LINEAR, 800 MHZ
N	SV-AW5L-A	8,560.00	POWER AMPLIFIER, LINEAR, 700 MHZ
N	SV-AW5P	9,800.00	POWER AMPLIFIER, LINEAR, 470-520 MHZ
N	SV-AW5T	9,800.00	POWER AMPLIFIER, LINEAR, 450-470 MHZ
N	SV-AW5S	9,800.00	POWER AMPLIFIER, LINEAR, 403-430 MHZ
N	SV-AW5N	9,800.00	POWER AMPLIFIER, LINEAR, 380-400 MHZ
N	SV-AW5M	9,800.00	POWER AMPLIFIER, LINEAR, 150-174 MHZ
N	MASV-NSG8S	2,625.00	FEATURE, P25 VDOC SUPPORT
N	SV-RB3G	8,025.00	SHELF, 14-SLOT, OPEN RACK
N	SV-RB3H	7,500.00	SHELF, 14-SLOT, CABINET
N	CP-RB3G	7,500.00	SHELF, 14-SLOT, OPEN RACK For IP Control Point
N	CP-RB3H	7,500.00	SHELF, 14-SLOT, CABINET For IP Control Point
N	MASV-NPM1A	2,500.00	PROCESSOR, BASEBAND, MODULE, P25 SIMULCAST
N	MASV-NCU4X	1,600.00	SWITCH, ETHERNET, REDUNDANT, MASTR V
N	CP-CU4X	1,600.00	SWITCH, ETHERNET, REDUNDANT, MASTR V For Control Point
N	MASV-NPS2P	2,460.00	POWER SUPPLY, 110-240V, AC, MASTR V
N	MASV-NPS2S	2,860.00	POWER SUPPLY, 48VDC, MASTR V
N	SV-RB3C	860.00	POWER SUPPLY SHELF
N	SV-RB3B	860.00	POWER SUPPLY SHELF, 1st POSITION
N	SV-RB3A	860.00	POWER SUPPLY SHELF, 2ND POSITION
N	SV-RB3D	860.00	POWER SUPPLY SHELF, CAB RACK
N	SV-RB3F	860.00	POWER SUPPLY SHELF, 1st POS, CAB RACK
N	SV-RB3E	860.00	POWER SUPPLY SHELF, 2ND POS, CAB RACK
N	MASA-SVP25	750.00	SITE INTERFACE EQUIPMENT, P25T MASTR V

EXPORT CONTROL NOTE: Our products may require a validated Export License issued by the Department of Commerce prior to exporting from the United States.



MASTR® V P25^{IP} TRUNKED BASE STATION

Band: VHF, UHF, 700, 800, 900

Product Code: SV

E/C	Model No.	List Price \$	Description
С	MASV-NRF5G	647.00	PRESELECTOR, 470-512 MHZ, MASTR V
С	SV-RF5J	647.00	PRESELECTOR, 440-470 MHZ, MASTR V
С	SV-RF5H	647.00	PRESELECTOR, 406-430 MHZ, MASTR V
С	MASV-NRF5F	647.00	PRESELECTOR, 380-400 MHZ, MASTR V
С	MASV-NRF5E	647.00	PRESELECTOR, 160-170 MHZ, MASTRV
С	MASV-NRF5D	647.00	PRESELECTOR, 150-160 MHZ, MASTRV
N	MASV-NMN2B	137.00	SHIPPING OPTION, NO CABINET, MASTR V
Manuals			
V	MAMM-100SV	35.00	MANUAL, INSTALLATION MASTR V P25 TRUNKING BASE
			STATION
V	MAMM-110SV	65.00	MANUAL, MAINTENANCE, MASTR V P25 TRUNKING SITE
V	MAMM-120SV	210.00	MANUAL, MAINTENANCE, MASTR V P25 TRUNKED
			SIMULCAST
V	MM120SV-IP	210.00	MANUAL, INSTALLATION, MASTR V IP SIMULCAST
V	MM130SV-IP	35.00	MANUAL, INSTAL, MASTR V IP SMLCST, DCP



This page intentionally blank



MASTR® V P25^{IP} TRUNKED AUXILIARY RECEIVER

Band: VHF, UHF, 700, 800, 900

Product Code: SV

Issued: 09/29/22



Standard Features

Optional Features

- Project 25 Compliant Common Air Interface
- All the advantages of IP Network
- Digital Voice and Data

AC/DC Power

All MASTR V P25^{IP} Trunked Auxiliary Receiver orders must be placed through the Product Configurator. The following is for information only.

E/C	Model No.	List Price \$	Description
С	MASV-9TRMV	12,375.00	AUX RECEIVER, MASTR V, P25T, 900 MHZ
С	MASV-STRMV	12,375.00	AUX RECEIVER, MASTR V, P25T, 806-824 MHZ
С	MASV-8TRMV	12,375.00	AUX RECEIVER, MASTR V, P25T, 799-817 MHZ
С	MASV-7TRMV	12,375.00	AUX RECEIVER, MASTR V, P25T, 700 MHZ
С	SV-WTRMV	12,375.00	AUX RECEIVER, MASTR V, P25T, 494-512 MHZ
С	SV-VTRMV	12,375.00	AUX RECEIVER, MASTR V, P25T, 470-494 MHZ
С	SV-UTRMV	12,375.00	AUX RECEIVER, MASTR V, P25T, 450-470 MHZ
С	SV-RTRMV	12,375.00	AUX RECEIVER, MASTR V, P25T, 403-430 MHZ
С	MASV-NTRMV	12,375.00	AUX RECEIVER, MASTR V, P25T, 380-400 MHZ
С	MASV-HTRMV	12,375.00	AUX RECEIVER, MASTR V, P25T, 150-174 MHZ



MASTR® V P25^{IP} TRUNKED AUXILIARY RECEIVER

Band: VHF, UHF, 700, 800, 900

Product Code: SV

E/C	Model No.	List Price \$	Description
Manuals			
V	MM250SR	35.00	MANUAL, INSTALLATION, MASTR V AUXILIARY RECEIVER
V	MM250SR-IP	35.00	MANUAL, INSTALLATION, MASTR V IP AUX RX



MASTR® V P25^{IP} CONVENTIONAL BASE STATION

Band: VHF, UHF, 700, 800, 900

Product Code: SV

Issued: 09/29/22



Standard Features

- Project 25 Compliant Common Air Interface
- P25C Linear Simulcast
- P25C Voted
- P25C Multi-site
- Digital Voice and Data

Optional Features

AC/DC Power

All MASTR V P25 orders must be placed through Falcon, the Product Configurator. The following is for information only.

E/C	Model No.	List Price \$	Description
С	SV-9CXMV	10,835.00	STATION, MASTR V, P25C, 900 MHZ
С	SV-SCXMV	10,835.00	STATION, MASTR V, P25C, 800 MHZ, 806-824 RX
С	SV-SCXMV-A	10,835.00	STATION, MASTR V, P25C, 800 MHZ, 806-824 RX
С	SV-8CXMV	10,835.00	STATION, MASTR V, P25C, 800 MHZ, 799-817 RX
С	SV-8CXMV-A	10,835.00	STATION, MASTR V, P25C, 800 MHZ, 799-817 RX
С	SV-7CXMV-A	10,835.00	STATION, MASTR V, P25C, 700 MHZ
С	SV-WCXMV	10,835.00	STATION, MASTR V, P25C, 494-520 MHZ
С	SV-VCXMV	10,835.00	STATION, MASTR V, P25C, 470-494 MHZ
С	SV-UCXMV	13,245.00	STATION, MASTR V, P25C, 450-470 MHZ
С	SV-RCXMV	13,245.00	STATION, MASTR V, P25C, 403-430 MHZ
С	SV-NCXMV	10,835.00	STATION, MASTR V, P25C, 380-400 MHZ
С	SV-HCXMV	10,835.00	STATION, MASTR V, P25T, 150-174 MHZ



MASTR® V P25^{IP} CONVENTIONAL BASE STATION

Band: VHF, UHF, 700, 800, 900

Product Code: SV

E/C	Model No.	List Price \$	Description
С	SA-SVP25C	1,100.00	SITE INTERFACE EQUIPMENT, P25C MASTR V
С	SAMD7Y	21,000.00	KIT, NETWORK SENTRY, CONTROL/DATA, WIN10
С	SAMD7Y-DC	21,000.00	KIT, NET SENTRY, CNTL/DATA, DC PWR, WIN10
N	SV-AW5U	8,560.00	POWER AMPLIFIER, LINEAR, 900 MHZ
N	SV-AW5R-A	8,560.00	POWER AMPLIFIER, LINEAR, 800 MHZ
N	SV-AW5L-A	8,560.00	POWER AMPLIFIER, LINEAR, 700 MHZ
N	SV-AW5N	9,800.00	POWER AMPLIFIER, LINEAR, 380-400 MHZ
N	SV-AW5P	9,800.00	POWER AMPLIFIER, LINEAR, 470-520 MHZ
N	SV-AW5T	9,800.00	POWER AMPLIFIER, LINEAR, 450-470 MHZ
N	SV-AW5S	9,800.00	POWER AMPLIFIER, LINEAR, 403-430 MHZ
N	SV-AW5M	9,800.00	POWER AMPLIFIER, LINEAR, 150-174 MHZ
N	MASV-NSG8S	2,625.00	FEATURE, P25 VDOC SUPPORT
N	SV-RB3G	8,025.00	SHELF, 14-SLOT, OPEN RACK
N	SV-RB3H	7,500.00	SHELF, 14-SLOT, CABINET
N	CP-RB3G	7,500.00	SHELF, 14-SLOT, OPEN RACK For IP Control Point
N	CP-RB3H	7,500.00	SHELF, 14-SLOT, CABINET For IP Control Point
N	MASV-NPM1A	2,500.00	PROCESSOR, BASEBAND, MODULE, P25 SIMULCAST
N	MASV-NCU4X	1,600.00	SWITCH, ETHERNET, REDUNDANT, MASTR V
N	CP-CU4X	1,600.00	SWITCH, ETHERNET, REDUNDANT, MASTR V For Control Point
N	MASV-NPS2P	2,460.00	POWER SUPPLY, 110-240V, AC, MASTR V
N	MASV-NPS2S	2,860.00	POWER SUPPLY, 48VDC, MASTR V
N	SV-RB3C	860.00	POWER SUPPLY SHELF
N	SV-RB3B	860.00	POWER SUPPLY SHELF, 1st POSITION
N	SV-RB3A	860.00	POWER SUPPLY SHELF, 2ND POSITION
N	SV-RB3D	860.00	POWER SUPPLY SHELF, CAB RACK
N	SV-RB3F	860.00	POWER SUPPLY SHELF, 1st POS, CAB RACK
N	SV-RB3E	860.00	POWER SUPPLY SHELF, 2ND POS, CAB RACK
С	MASV-NRF5G	647.00	PRESELECTOR, 470-512 MHZ, MASTR V
С	SV-RF5J	647.00	PRESELECTOR, 440-470 MHZ, MASTR V
С	SV-RF5H	647.00	PRESELECTOR, 406-430 MHZ, MASTR V
С	MASV-NRF5F	647.00	PRESELECTOR, 380-400 MHZ, MASTR V
С	MASV-NRF5E	647.00	PRESELECTOR, 160-170 MHZ, MASTRV
С	MASV-NRF5D	647.00	PRESELECTOR, 150-160 MHZ, MASTRV
N	MASV-NMN2B	137.00	SHIPPING OPTION, NO CABINET, MASTR V
Manuals			
V	MM100SV-CV	35.00	MANUAL, INSTALLATION, MASTR V P25C IP REPEATER

EXPORT CONTROL NOTE: Our products may require a validated Export License issued by the Department of Commerce prior to exporting from the United States.



MASTR® V P25^{IP} CONVENTIONAL AUXILIARY RECEIVER

Band: VHF, UHF, 700, 800, 900

Product Code: SV

Issued: 09/29/22



Standard Features

Optional Features

- Project 25 Compliant Common Air Interface
- All the advantages of IP Network

AC/DC Power

All MASTR V P25^{IP} Conventional Auxiliary Receiver orders must be placed through the Product Configurator. The following is for information only.

E/C	Model No.	List Price \$	Description
С	SV-9CRMV	7,875.00	AUX RECEIVER, MASTR V, P25C, 900 MHZ
С	SV-SCRMV	7,875.00	AUX RECEIVER, MASTR V, P25C, 806-824 MHZ
С	SV-8CRMV	7,875.00	AUX RECEIVER, MASTR V, P25C, 799-817 MHZ
С	SV-7CRMV	7,875.00	AUX RECEIVER, MASTR V, P25C, 700 MHZ
С	SV-WCRMV	7,875.00	AUX RECEIVER, MASTR V, P25C, 494-520 MHZ
С	SV-VCRMV	7,875.00	AUX RECEIVER, MASTR V, P25C, 470-494 MHZ
С	SV-UCRMV	12,375.00	AUX RECEIVER, MASTR V, P25C, 450-470 MHZ
С	SV-RCRMV	12,375.00	AUX RECEIVER, MASTR V, P25C, 403-430 MHZ
С	SV-NCRMV	7,875.00	AUX RECEIVER, MASTR V, P25C, 380-400 MHZ
С	SV-HCRMV	7,875.00	AUX RECEIVER, MASTR V, P25C, 150-174 MHZ



MASTR® V P25^{IP} CONVENTIONAL AUXILIARY RECEIVER

Band: VHF, UHF, 700, 800, 900

Product Code: SV

E/C	Model No.	List Price \$	Description
Manuals V	MM250SR-CV	35.00	MANUAL, INSTALLATION, MASTR V P25C IP AUXILIARY RECEIVER



NETWORK OVERVIEW

Issued: 09/29/22

VIDA®

The Voice, Interoperability, Data, and Access (VIDA) network can seamlessly utilize multiple air interfaces and technologies across the network, providing complimentary choices for coverage, capacity, and feature sets. Voice-over-IP (VoIP) and L3Harris' IP-based architecture allow all of the elements to function seamlessly across the network. A single set of unified administration and management applications provides a powerful toolset for managing the VIDA network regardless of which technologies are employed. A VIDA network is easily and costeffectively scalable across a country, state, region, or even nationwide. Industry-standard routers and servers are used to reduce costs and to future-proof the network.

P25^{IP}

L3Harris' P25^{IP} was the first completely Internet Protocol (IP)-based mobile radio communications system developed for users requiring the secure digital voice and data capabilities of Project 25 (P25). P25^{IP} is part of a portfolio of solutions that L3Harris offers for wide-area communication systems – each of which is capable of meeting the communications requirements of federal, public safety, public service, and first responders. P25^{IP} meets the requirements of the P25 Phase 1 and Phase 2 standards, plus provides value-added voice and data features. P25^{IP} networks can be configured for single-site, multi-site, simulcast, or a combination. P25^{IP} is also particularly appropriate for users operating with non-exclusive VHF and UHF frequencies. For federal users, P25^{IP} meets the Congressional and NTIA mandates for the narrowband (12.5 kHz) migration.

BeOn®

BeOn is a managed group communications solution enabling Push-to-Talk, Presence, and Situational Awareness services. BeOn can be configured as a stand-alone communications platform and can also be tightly integrated with narrowband land mobile radio systems to provide interoperable PTT services. The BeOn client application operates on standard commercial carrier Android™ and iOS™ smartphone and tablet user devices as well as Windows® PCs, providing a very low cost-per-user communications platform. With its built-in suite of applications, BeOn saves time, labor, and money through increased efficiencies and an enhanced communication experience.

BeOn is a next generation platform that is built from the ground up to be tightly integrated with P25 radio systems, supporting key P25 features such as the P25 codec, encryption, ability to declare and sense P25 emergency states, P25 group scanning, and preemption. BeOn builds on P25 functionality while leveraging available broadband data networks to deliver advanced features such as presence states, geographic mapping, and other situational awareness features.



This page intentionally blank

VIDA® PREMIER

Band: N/A Product Code: NA



Contact System Solution Engineering (SSE) for quotes and configurations for VIDA Premier. The following is for information only.

VIDA PREMIER

The L3Harris Voice, Interoperability, Data, and Access (VIDA®) network solution supports the use of appropriately selected technologies to achieve an overall network solution that best serves the diverse needs of all user groups operating on the system. The result is a single integrated, cost-effective IP-based communications infrastructure that is scalable, flexible, and easily expanded. The wide dynamic range of technologies supported by the VIDA network opens the door of interoperability between L3Harris systems, other manufacturers, and many past, present, and future LMR technologies.

The VIDA services platform is a fully integrated solution that provides unified interoperable communications for voice, data, and applications across a multitude of technologies ranging from LMR narrowband to LTE broadband data networks. As a member of L3Harris' VIDA product family, the VIDA Premier solution is primarily designed for medium-sized multi- region systems. VIDA Premier allows linking multiple agencies, radio vendors, frequencies, and protocols through a common IP network infrastructure. The VIDA network may be configured to provide simultaneous IP connectivity to other Land Mobile Radio technologies such as P25 Trunking (Phase 1 and Phase 2), P25 Conventional, VIDA Broadband, VIDA LTE, and BeOn® systems.



VIDA® PREMIER

Band: N/A Product Code: NA

Standard Equipment	Standard Features	Available Options
 VIDA Application Server Storage Area Network (SAN) Networking Equipment Complete VIDA Solution in small form factor Complete VIDA Solution in small form factor VIDA Application Server 	 Real Time Voice, Management, and Administration Applications Support for Multi-Region VIDA Systems Application High Availability VIDA Transcoder BeOn® Application SUMS Application 	 Location High Availability ISSI Gateway Application Key Management Facility Application Radio TextLink Application Telephone Interconnect Gateway Interoperability Gateway Encompass Gateway StatusAware Location Gateway eData Gateway

E/C	Model No.	List Price \$	Description
C C	NM-VM2M-HD NM-VM2E-LOC-HD	100,000.00 83,500.00	HARD DRIVE, EDATA GW VM SOFTWARE HARD DRIVE, ISSI GW VMWARE SW, LOCATION HA Upgrade option to add ISSI to an SR10A.x VIDA Premier or Unite system when purchased with associated Talkpath and External System Connection licenses. Note that system must also include VSCR21 Internet Firewall(s) and internet access as well.
С	NM-VM2E-HD	83,750.00	HARD DRIVE, ISSI GW VMWARE SW, APP/HW HA Upgrade option to add ISSI to an SR10A.x VIDA Premier or Unite system when purchased with associated Talkpath and External System Connection licenses. Note that system must also include VSCR21 Internet Firewall(s) and internet access as well.
С	NM-VM2A-HD	78,000.00	HARD DRIVE, KMF VMWARE SW
С	NM-VM2X-HD	35,000.00	HARD DRIVE, STATUSAWARE VM SW, 100 DEVICES
С	NM-VM2D-HD	18,750.00	HARD DRIVE, RADIO TEXTLINK VMWARE SW
C C	VSSUMSVM-HD VSEPOVM-HD	10,000.00 3,500.00	HARD DRIVE, SUMS 2.0 VMWARE SW HARD DRIVE, EPOLICY ORCH VMWARE SW

EXPORT CONTROL NOTE: Our products may require a validated Export License issued by the Department of Commerce prior to exporting from the United States.



Issued: 09/29/22

All prices and products are subject to change without notice.

VIDA® UNITE

Band: N/A Product Code: NA



Contact System Solution Engineering (SSE) for quotes and configurations for VIDA Unite. The following is for information only.

VIDA UNITE

The L3Harris Voice, Interoperability, Data, and Access (VIDA®) network solution supports the use of appropriately selected technologies to achieve an overall network solution that best serves the diverse needs of all user groups operating on the system. The result is a single integrated, cost-effective IP-based communications infrastructure that is scalable, flexible, and easily expanded. The wide dynamic range of technologies supported by the VIDA network opens the door of interoperability between L3Harris systems, other manufacturers, and many past, present, and future LMR technologies.

The VIDA services platform is a fully integrated solution that provides unified interoperable communications for voice, data, and applications across a multitude of technologies ranging from LMR narrowband to LTE broadband data networks. As a member of L3Harris' VIDA product family, the VIDA Unite solution is a lower cost singleregion alternative to the VIDA Premier core. VIDA Unite extends the VIDA Services platform to a new entry point on a compact, single-server core.

The VIDA network may be configured to provide simultaneous IP connectivity to other Land Mobile Radio technologies such as P25 Trunking (Phase 1 and Phase 2), P25 Conventional, VIDA Broadband, VIDA LTE, and BeOn® systems.



Page 8.2-3

VIDA® UNITE

Band: N/A Product Code: NA

Standard Equipment	Standard Features	Available Options
 VIDA Application Server Networking Equipment Complete VIDA Solution in small form factor 	 Real Time Voice, Management, and Administration Applications Support for Single-Region VIDA Systems Application High Availability VIDA Transcoder BeOn* Application SUMS Application 	 Location High Availability ISSI Gateway Application Key Management Facility Application Radio TextLink Application Telephone Interconnect Gateway Interoperability Gateway Encompass Gateway StatusAware Location Gateway eData Gateway

E/C	Model No.	List Price \$	Description
C C	NM-VM2M-HD NM-VM2E-LOC-HI	100,000.00 D 83,500.00	HARD DRIVE, EDATA GW VM SOFTWARE HARD DRIVE, ISSI GW VMWARE SW, LOCATION HA Upgrade option to add ISSI to an SR10A.x VIDA Premier or Unite system when purchased with associated Talkpath and External System Connection licenses. Note that system must also include VSCR21 Internet Firewall(s) and internet access as well
С	NM-VM2E-HD	83,750.00	HARD DRIVE, ISSI GW VMWARE SW, APP/HW HA Upgrade option to add ISSI to an SR10A.x VIDA Premier or Unite system when purchased with associated Talkpath and External System Connection licenses. Note that system must also include VSCR21 Internet Firewall(s) and internet access as well
С	NM-VM2A-HD	78,000.00	HARD DRIVE, KMF VMWARE SW
С	NM-VM2X-HD	35,000.00	HARD DRIVE, STATUSAWARE VM SW, 100 DEVICES
C C	NM-VM2D-HD VSSUMSVM-HD	18,750.00 10,000.00	HARD DRIVE, RADIO TEXTLINK VMWARE SW HARD DRIVE, SUMS 2.0 VMWARE SW
C	VSEPOVM-HD	3,500.00	HARD DRIVE, EPOLICY ORCH VMWARE SW

EXPORT CONTROL NOTE: Our products may require a validated Export License issued by the Department of Commerce prior to exporting from the United States.



Issued: 09/29/22

VIDA® CONNECT

Band: N/A Product Code: NA



Contact System Solution Engineering (SSE) for quotes and configurations for VIDA Connect. The following is for information only.

VIDA CONNECT

The L3Harris Voice, Interoperability, Data, and Access (VIDA*) network solution supports the use of appropriately selected technologies to achieve an overall network solution that best serves the diverse needs of all user groups operating on the system. The result is a single integrated, cost-effective IP-based communications infrastructure that is scalable, flexible, and easily expanded. The wide dynamic range of technologies supported by the VIDA network opens the door of interoperability between L3Harris systems, other manufacturers, and many past, present, and future LMR technologies.

VIDA Connect, combined with a VIDA Premier core, extends the network from a centralized network to a distributed network. VIDA Connect provides a cost-effective solution for adding regions or local service areas to a system while improving services to the area being served. Call traffic within a VIDA Connect region is routed locally while the VIDA Premier core provides management and support functions. This methodology of network management improves geographically challenged backhaul situations, lowers the cost of ownership, improves network security, and builds additional redundancy in a distributed network. With VIDA Connect, critical services during network outages are maintained with the VIDA Premier core.



VIDA® CONNECT

Band: N/A Product Code: NA

Contact System Solution Engineering (SSE) for quotes and configurations for the VIDA Connect. The following is for information only.

Standard Equipment	Standard Features	Available Options
VIDA Application ServerNetworking Equipment	 Real Time Voice, Management, and Administration Applications Support for Single-Region VIDA Systems Application High Availability 	Location High Availability

POWER25

Band: N/A Product Code: NS



Contact System Solution Engineering (SSE) for available Power25 options. The following is for information only.

POWER25

Power25 is a family of product bundles that simplifies ordering and implementing a P25 system. Power25 bundles extend VIDA solutions for coverage, LMR + LTE convergence, cybersecurity, and interoperability into VIDA network packages that include the core, sites, consoles, and portable radios.

All Power25 equipment is ordered via a single option number and list price. Power25 systems are preconfigured in an established equipment list that includes system staging and testing for ease of ordering and implementation. The bundled list price does not include antenna equipment, civils, or implementation services.

Power25 includes a value-priced and right sized VIDA Essentials core that incorporates Voice High Availability (VHA). VHA includes geo-separated HA for real-time voice applications. Power25 utilizes the MASTR V base station at all sites along with XL-95P radios. Additionally, Power25 provides dispatchers with a feature-rich Symphony console. The Power25 bundles represent all the fundamental system products.



Issued: 09/29/22

POWER25

Band: N/A Product Code: NS

	Power25 Standard Features				
Essentials Core:	Voice High Availability (Geo-Separated)				
	P25 Phase 1 and Phase 2				
	Unified System Administration (UAS)				
	Regional Network Manager (RNM)				
	Transcoder				
	Regional System Manager				
	Cybersecurity protection - Active Directory for Access Control, Authentication,				
	Centralized User Management, Role-Based Accounts				
	Cybersecurity protection - SUMS – Security Update Management Services for 1 year				
MASTR V Sites:	P25 Phase 1 and Phase 2 (TDMA)				
	P25 Multisite feature				
	6 channels per site				
	Network Sentry				
	Standard 86-inch open racks				
	10 MHz reference oscillator				
Symphony Consoles:	Symphony Foundation Bundle				
	22-inch Touch Screen HD Monitor (1)				
	USB Keyboard and Mouse (1 each)				
	Nano Speakers (2)				
	Desk Mic and Single Footswitch (1 each)				
	Headset and Jack Box (1 each)				
XL-95P Connect	Single Band				
Series Portable:					
	Bundled Package includes Radio, Battery, Single-Bay Charger, Belt Clip, and				
	Antenna				
	Wi-Fi-enabled voice and device management				
	Bluetooth				
	GPS				
	Noise Cancellation				
	Encrypted voice and data for secure communications				



All prices and products are subject to change without notice.

POWER25

Issued: 09/29/22

Band: N/A Product Code: NS

Standard Equipment	Standard Features	Available Options
 VIDA® Essentials Core Voice High Availability with Location High Availability Networking Equipment MASTR® V Base Stations 	 P25 Phase 1 and Phase 2 Active Directory for Access Control and Centralized User Management SUMS Application for 1 year XL-95P with Noise Cancellation, 	 XL-95P with LTE Simulcast Sites High-Velocity Data StatusAware – In-Band and Tier 2 GPS
Symphony™ Foundation consolesXL-95P Portables	WiFi®, Bluetooth®, and Single-key AES	Cybersecurity Product OptionsISSI or Encompass DFSI GatewayKey Management products

E/C	Model No.	List Price \$	Description
N	NS-PW1A	750,000.00	BUNDLE, 800MHZ PWR25 2/12/4, MULTISITE, AC
Ν	NS-PW1B	1,200,000.00	BUNDLE, 800MHZ PWR25 4/24/6, MULTISITE, AC
Ν	NS-PW1C	2,000,000.00	BUNDLE, 800MHZ PWR25 6/36/10, MULTISITE, AC
N	NS-PW1D	750,000.00	BUNDLE, 800MHZ PWR25 2/12/4, MULTISITE, DC
N	NS-PW1E	1,200,000.00	BUNDLE, 800MHZ PWR25 4/24/6, MULTISITE, DC
N	NS-PW1F	2,000,000.00	BUNDLE, 800MHZ PWR25 6/36/10, MULTISITE, DC
N	NS-PW1G	800,000.00	BUNDLE, 800 MHZ PWR25 2/12/4, SIMULCAST
N	NS-PW1K	800,000.00	BUNDLE, 800 MHZ PWR25 2/12/4, SIMULCAST, DC
N	NS-PW1H	1,300,000.00	BUNDLE, 800 MHZ PWR25 4/24/6, SIMULCAST
N	NS-PW1L	1,300,000.00	BUNDLE, 800 MHZ PWR25 4/24/6, SIMULCAST, DC
N	NS-PW1J	2,100,000.00	BUNDLE, 800 MHZ PWR25, 6/36/10, SIMULCAST
N	NS-PW1M	2,100,000.00	BUNDLE, 800 MHZ PWR25 6/36/10, SIMULCAST, DC

- Upgrade options are available after the purchase of a **complete bundle**.
- Some options drive a new application server (a VASC) and an Essentials Access Switch (EAS).
- Please Contact System Solution Engineering (SSE) for additional frequency bands, LTE bundles, and other additional quotes and configurations for Power25 solutions.



This page intentionally blank



VIDA® ESSENTIALS

Band: N/A Product Code: NA

Issued: 09/29/22



Contact System Solution Engineering (SSE) for quotes and configurations for VIDA Essentials. The following is for information only.

VIDA ESSENTIALS

The L3Harris Voice, Interoperability, Data, and Access (VIDA®) network solution supports the use of appropriately selected technologies to achieve an overall network solution that best serves the diverse needs of all user groups operating on the system. The result is a single integrated, cost-effective IP-based communications infrastructure that is scalable, flexible, and easily expanded. The wide dynamic range of technologies supported by the VIDA network opens the door of interoperability between L3Harris systems, other manufacturers, and many past, present, and future LMR technologies.

The VIDA services platform is a fully integrated solution that provides unified interoperable communications for voice, data, and applications across a multitude of technologies ranging from LMR narrowband to LTE broadband data networks. As a member of L3Harris' VIDA product family, the VIDA Essentials solution is primarily designed for small-sized single-region systems. VIDA Essentials allows linking multiple agencies, radio vendors, frequencies, and protocols through a common IP network infrastructure. The VIDA network may be configured to provide simultaneous IP connectivity to other Land Mobile Radio technologies such as P25 Trunking (Phase 1 and Phase 2), P25 Conventional, VIDA Broadband, VIDA LTE, and BeOn® systems.



VIDA® ESSENTIALS

Band: N/A Product Code: NA

Standard Equipment	Standard Features	Available Options
 VIDA Application Server Networking Equipment A VIDA core for smaller systems 	 Real Time Voice, Management, and Administration Applications Voice High Availability VIDA Transcoder SUMS Application 	 Cybersecurity Product Options ISSI Gateway Application Key Management Facility Application Encompass Gateway with DFSI StatusAware Location Gateway Key Management Facility (KMF) Firepower Management Center

	E/C	Model No.	List Price \$	Description	
T		ving options are virt NM-VM2E-LOC-HI		Is) to add to the VIDA Essentials primary core (VASA): HARD DRIVE, ISSI GW VMWARE SW, LOCATION HA Upgrade option to add ISSI to a VIDA Essentials system is available when purchased with associated Talkpath and External System Connection licenses. Note that system must also include VSCR21 Internet Firewall(s) and internet access as well.	
C		VSSUMSVM-HD	10,000.00	HARD DRIVE, SUMS 2.0 VMWARE SW	
C	,	VS-DF2U-HD	450.00	Upgrade option requires SUMS Endpoint and Core licenses HARD DRIVE, KIT, QUEST DEFENDER, TWO FACTOR, W/SW Requires VS-DF3D, KIT, QUEST DEFENDER, TWO FACTOR, for token hardware and license	
The VIDA Essentials primary core (VASA) utilizes the Essentials VASC and the Essentials Access Switch (EAS) for					
а	dditional	l options. The VASC	and the EAS are l	isted below and are to be configured in Falcon for new systems:	
٧	'N	NS-PN1A	16,500.00	SERVER, VASC, ESSENTIALS (Required for options listed below)	
V	'N	VS-CU8Y	1,050.00	SWITCH, C1000-8T-2G-L (Required for options listed below)	
V	/N	VS-CR3C	2,000.00	ROUTER, APP, C921-4P (Required for StatusAware and KMF)	

EXPORT CONTROL NOTE: Our products may require a validated Export License issued by the Department of Commerce prior to exporting from the United States.



All prices and products are subject to change without notice.

VIDA® ESSENTIALS

Band: N/A Product Code: NA

E/C	Model No.	List Price \$	Description			
The follo	The following options require the VASC and VIDA Essentials Access Switch (EAS):					
С	VSEPOVM-HD	3,500.00	HARD DRIVE, EPOLICY ORCH VMWARE SW			
			Upgrade option requires anti-virus and host intrusion detection			
			licenses			
С	NM-VM2A-HD	78,000.00	HARD DRIVE, KMF VMWARE SW (VASC)			
			Upgrade option to add KMF requires the VS-CR3C Home Agent			
			Router			
С	NM-VM2X-HD	35,000.00	HARD DRIVE, STATUSAWARE VM SW, 100 DEVICES (VASC)			
			Upgrade option to add KMF requires the VS-CR3C Home Agent			
			Router			
С	NG-SW1F-HD	5,000.00	HARD DRIVE, SW, ENCOMPASS GW FOR DFSI (VAC)			
VN	VS-CR62	3,105.00	FIREWALL, ASA5506-X W/SEC+/FIREPOWER			
VN	VS-CR88	2,823.76	FIREWALL, ASA5506-X W/DES/FIREPOWER			
VN	VS-CR58	815.00	VM, FIREPOWER MGMT CENTER, 2 DEVICE			
VN	VS-CR59	3,258.00	VM, FIREPOWER MGMT CENTER, 10 DEVICE			
The following router are options for Encrypted IP links:						
VN	VS-CR70	6,850.00	ROUTER, ISR4321 AX APP &SEC LIC			
VN	VS-CR1Y	3,100.00	ROUTER, ISR, C1111-4P, SEC			
VN	VS-CR3C	2,000.00	ROUTER, APP, C921-4P			



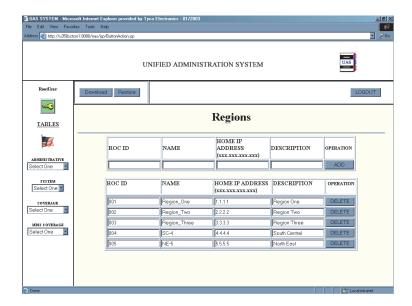
This page intentionally blank



UNIFIED ADMINISTRATION SYSTEM (UAS)

Band: N/A Product Code: NA

Issued: 09/29/22



Contact System Solution Engineering (SSE) for quotes and configurations on the Unified Administration System (UAS). The following is for information only.

UNIFIED ADMINISTRATION SYSTEM

The Unified Administration System (UAS) is the centralized access point from which the VIDA® network is provisioned. The UAS is L3Harris-developed software deployed in three tiers – Network Administration System, Network Provisioning Server, and Relational Database Management System. The design of the UAS eases the burden of radio system administrators by providing a tool with intuitive interfaces, integrity checking, and utilities. Customizable security schemes allow operation privileges to be defined on a user basis.

The UAS provides a database of resource pools from which agencies may configure dynamic provisioning properties for the Network Switching Server, base stations, radios, and vehicular repeaters. The UAS software runs on a Virtual Machine on the VIDA Application Server (VAS) on VIDA Premier and VIDA Unite cores.

Standard Features

- Fleet Mapping
- Dynamic talkgroup setup for interoperability
- IP-based network administration tool built on World Wide Web technology
- Web-browser access providing an intuitive operator interface
- Implementation of a commercial off-the-shelf relational database management system provides data integrity, preventing users from inadvertently corrupting the system
- User class-based security management



This page intentionally blank

VIDA® VIRTUAL SITE

Band: N/A Product Code: SA



Contact System Solution Engineering (SSE) for quotes and configurations for VIDA Virtual Site. The following is for information only.

VIDA Virtual Site (VVS) provides site management and data communication services for transmit sites in a VIDA P25 Network. Built on a ruggedized industrial computing platform, VVS employs Virtual Machine (VM) technology to host site management and IP data mobility applications.

The VVS Network Sentry application runs on a Windows® 10 VM to provide site, call, and fault monitoring services. VVS also employs the P25 Mobile IP Subsystem (PMIPS) application running on a Linux® VM to provide subscribers with P25 IP network data capabilities.

The VIDA Virtual Site can also be custom configured with optional modular Input/Output (IO) adapters for analog and digital input alarms and outputs for remote control of site equipment. Alarms are sent to VIDA network management systems to highlight the location of potential problems or provide detailed information about the severity, status, and reason for failures. The VVS's various I/Os can be configured to indicate faults in remotely controlled and monitored devices including tower beacons, doors, and temperature alarms. Each installation can be independently configured for the unique I/O requirement of each site and scaled to add additional modules if requirements grow over time.



VIDA® VIRTUAL SITE

Band: N/A Product Code: SA

Standard Equipment	Standard Features	Available Options
 VIDA Edge Site Manager Computer Network Sentry application installed in Windows 10 virtual machine DIN Rail, mounting hardware 	 Network Sentry application for site, call, and fault monitoring 	 P25 Mobile IP Subsystem application for P25 packet data services AC or DC power options Site Input and Output modules

E/C	Model No.	List Price \$	Description
С	SAMD8E	20,505.00	SITE MANAGER, VIDA EDGE
Ν	SAMD8G	1,830.00	CONTROLLER, DIGITAL I/O
Ν	SAMD8H	690.00	MODULE, DIGITAL INPUT (16) ACTIVE HIGH
Ν	SAMD9B	690.00	MODULE, DIGITAL INPUT (16) ACTIVE LOW
Ν	SAMD8P	690.00	MODULE, DIGITAL OUTPUT SOURCE (16)
N	SAMD8J	690.00	MODULE, DIGITAL OUTPUT SINK (16)
N	SAMD8K	690.00	MODULE, DIGITAL IN (8) & OUT SOURCE (8)
Ν	SAMD8L	1,180.00	MODULE, ANALOG INPUT (8)
N	SAMD8M	620.00	POWER INPUT, ADDITIONAL CAPACITY
N	SAMD8F	495.00	POWER SUPPLY, AC, VIDA EDGE
N	SAMD8R	255.00	POWER SUPPLY, DC, VIDA EDGE
N	SAMD8V	420.00	POWER OPTION, AUX AC, VIDA EDGE
N	SAMD8W	495.00	AC POWER SUPPLY, 240V, 2 PHASE
N	SAMD8X	420.00	AUX AC POWER SUPPLY, 240V, EURO PLUG
N	SAMD9A	495.00	AC POWER SUPPLY, 240V,1 PHASE
N	SAMD8N	9,600.00	SITE MOBILE DATA, VIDA EDGE
N	SAMD9K	20,505.00	SITE MANAGER, TWO47, VIDA EDGE
N	SAMD9L	1,830.00	CONTROLLER, TWO47, DIGITAL I/O
Ν	SAMD9J	255.00	POWER SUPPLY, TWO47 DC, VIDA EDGE

EXPORT CONTROL NOTE: Our products may require a validated Export License issued by the Department of Commerce prior to exporting from the United States.



Issued: 12/29/22

PATHWAY+ ANALOG RADIO GATEWAY

Band: N/A Product Code: VS

Issued: 09/29/22



Contact System Solution Engineering (SSE) for quotes and configurations on the Pathway+ Analog Radio Gateway. The following is for information only.

PATHWAY+ ANALOG RADIO GATEWAY

The Pathway+ Analog Gateway is a software-based multi-channel analog voice interface for the digital network. It converts analog audio from a conventional radio system to digital audio using the P25 Digital Fixed Station Interface (DFSI). It then transports that audio to the Encompass Gateway, which maps the DFSI talkpaths to VIDA® P25 Talkgroups.

The flexible design of the Pathway+ Analog Gateway means that it can be installed at the VIDA core or distributed to sites where the base stations or repeaters are located. In addition, multiple gateways can be installed at any suitable location to provide interoperability between any number of analog and digital voice connections.

Standard Features

- Digital Voice Coding using P25 or ADPCM vocoders
- Symphony™ Conventional Control Module
- Analog FM Interoperability
- Expandable Channel Capacity
- AC and DC Power
- Tone Remote Control
- FIPS-140-2 Compliant Voice Encryption



PATHWAY+ ANALOG RADIO GATEWAY

Band: N/A Product Code: VS

E/C	Model No.	List Price \$	Description
VN	VS-CU9M	4,250.00	KIT, PATHWAY ANALOG GATEWAY W ENCRYPTION
VN	VS-CU9J	2,560.00	KIT, PATHWAY ANALOG GATEWAY
VN	VS-CU9K	139.00	KIT, RACK MOUNT, PATHWAY SINGLE UNIT
VN	VS-CU9L	194.00	KIT, RACK MOUNT, PATHWAY DUAL UNIT
VN	VS-PS3W	155.00	POWER SUPPLY, AC, PATHWAY
V	SAMD9F	155.00	POWER SUPPLY, DC, PATHWAY ANALOG GATEWAY
N	SA-MA7G	7.00	BRACKET, DIN RAIL, PATHWAY DC-DC CONVERTER
N	VS-CK4R	22.00	CABLE, 4-WIRE ANALOG INTERFACE
N	VS-CK4U	22.00	CABLE ASSY, 10 FT, PATHWAY+ INTERFACE
N	VS-CH4T	15.00	CABLE, ETHERNET w SHIELD CAT6A BLK 6FT
N	NS-SJ4C	500.00	LICENSE, PATHWAY TALKPATH
N	NS-SJ4D	5,000.00	LICENSE, PATHWAY APPLICATION
N	NS-SJ4E	15,560.00	LICENSE, PATHWAY SITE, 4 TALKPATHS
N	NS-SJ4F	11,578.00	LICENSE, PATHWAY SITE, 8 TALKPATHS
N	NS-SJ4G	7,595.00	LICENSE, PATHWAY SITE, 12 TALKPATHS
N	NS-SJ4L	14,998.00	LICENSE, PATHWAY SITE, 4 TALKPATH w FIPS
N	NS-SJ4M	10,454.00	LICENSE, PATHWAY SITE, 8 TALKPATH w FIPS
N	NS-SJ4N	5,909.00	LICENSE, PATHWAY SITE, 12 TALKPATH w FIPS
N	NS-SJ4P	1,750.00	LICENSE, DFSI TALKPATH, PATHWAY W FIPS



VIDA® INTER-RF SUBSYSTEM INTERFACE (ISSI) GATEWAY

Band: N/A Product Code: NM

Issued: 09/29/22



Contact System Solution Engineering (SSE) for quotes and configurations on the VIDA ISSI. The following is for information only.

VIDA ISSI

The Inter-RF Subsystem Interface (ISSI) Gateway provides network-level interoperability between Project 25 Voice, Interoperability, Data, and Access (VIDA) systems and other ISSI-compatible systems. The ISSI Gateway not only allows for inter-system communication but also provides the interface that enables radios to roam between systems.

The ISSI Gateway is based on the Inter-RF Subsystem Interface standard, issued by the Telecommunications Industry Association (TIA) responsible for publishing the Project 25 Land Mobile Radio standards. TIA document TIA-102.BACA defines the interface that provides for interoperability between RF Subsystems (RFSS) regardless of the system manufacturer.

L3Harris' ISSI Gateway is a software application that resides on the VIDA Application Server (VAS) and can be added to any VIDA network though the creation of a Virtual Machine (VM) on that server. A single instance of the ISSI Gateway application can support connections to multiple foreign RF Systems simultaneously, allowing the L3Harris system to be a part of a large wide-area network.

Standard Features

- Group Calls
- Emergency Calls
- Group and Unit registration
- Call Arbitration
- Fault reporting to the Regional Network Manager
- Provides Call Activity to the Activity Warehouse
- CSSI Support

Optional Features

- Supports up to 200 concurrent group calls
- Interface to up to 100 RFSSs
- Redundancy



VIDA® INTER-RF SUBSYSTEM INTERFACE (ISSI) GATEWAY

Band: N/A Product Code: NM

E/C	Model No.	List Price \$	Description
С	NM-VM2E-LOC-H	HD 83,500.00	HARD DRIVE, ISSI GW VMWARE SW, LOCATION HA Upgrade option to add ISSI to an SR10A.x VIDA Premier or Unite system when purchased with associated Talkpath and External System Connection licenses. Note that system must also include VSCR21 Internet Firewall(s) and internet access as well.
C	NM-VM2E-HD	83,750.00	HARD DRIVE, ISSI GW VMWARE SW, APP/HW HA Upgrade option to add ISSI to an SR10A.x VIDA Premier or Unite system when purchased with associated Talkpath and External System Connection licenses. Note that system must also include VSCR21 Internet Firewall(s) and internet access as well.
LD LD	NM-SG9F NM-SG9E	50,000.00 2,500.00	LICENSE, ISSI EXTERNAL SYSTEM CONNECTION LICENSE, ISSI GATEWAY TALKPATH

EXPORT CONTROL NOTE: Our products may require a validated Export License issued by the Department of Commerce prior to exporting from the United States.



ENCOMPASS GATEWAY FOR DFSI

Band: N/A Product Code: NG



Contact System Solution Engineering (SSE) for quotes and configurations for the Encompass Gateway. The following is for information only.

ENCOMPASS GATEWAY

The Encompass Gateway for Digital Fixed Station Interface (DFSI) provides the capability for a VIDA® Network to interface to any P25 Conventional Base Station which supports the DFSI P25 TIA-102 BAHA Fixed Station Interface. The application provides configuration, call control, and audio processing into and out of the VIDA Network for up to 24 connected stations. The Encompass Gateway for DFSI application runs on the VIDA Application Server (VAS) as a Virtual Machine (VM) to minimize the cost of the overall solution. This allows CPU capabilities to be shared among the other VMs on the VAS and the VAS can be sized according to the needs of the aggregate requirements of all the VMs. The Encompass Gateway communicates via IP protocol to DFSI-capable base stations. No additional third-party hardware is required, other than networking equipment such as routers. VIDA is the only LMR solution which can integrate standards-based P25 Trunked and Conventional sites on a Common Core.

Encompass Gateway for DFSI software can be added to any VIDA Core running the SR10A.4 or later System Release. One copy of the Encompass Gateway software and one DFSI talkpath license for each DFSI-capable base station to be interfaced to the VIDA Core must be ordered. If the VIDA Application Server is being upgraded to SR10A.4 from an older System Release, a Windows* 2016 Server license must also be ordered as the Encompass Gateway runs on Windows 2016.



ENCOMPASS GATEWAY FOR DFSI

Band: N/A Product Code: NG

Standard Equipment	Standard Features
Encompass Gateway for DFSI software VM Image	 Unencrypted Group Calls Encrypted Group Calls Emergency Group Calls Caller ID in both directions Support for Phase 1 and Phase 2 Voice with VIDA® Transcoder Console Preempt Patch and Simulselect Convert DFSI Emergency Alarm to VIDA Unit Alert Fault Monitoring with ENM Device Manager Configuration support Support for Analog (G.711) Channel Select Repeat Mode Enable/Disable Monitor Mode On/Off Scan Enable/Disable

E/C	Maralal Mar	Link Duine &	Danasia di sa
E/C	Model No.	List Price \$	Description

Order one copy of the Encompass Gateway software and one DFSI talkpath license for each DFSI-capable base station to be interfaced to the VIDA Core.

С	NG-SW1F-HD	5,000.00	HARD DRIVE, SW, ENCOMPASS GATEWAY FOR DFSI
VN	NG-SH2Y	2,500.00	LICENSE, DFSI TALKPATH
S	14031-0004-13	975.00	LICENSE, WINDOWS SERVER 2016, STANDARD

EXPORT CONTROL NOTE: Our products may require a validated Export License issued by the Department of Commerce prior to exporting from the United States.



All prices and products are subject to change without notice.

VIDA® TRANSCODER

Band: N/A Product Code: NM



Contact System Solution Engineering (SSE) for quotes and configurations on the VIDA Transcoder. The following is for information only.

VIDA TRANSCODER

The VIDA Transcoder is an L3Harris application that allows multiple over-the-air interfaces to exist on a single VIDA communication system. The VIDA Transcoder changes vocoder types at the IP-level to allow for seamless communications between users. Enhanced Dual Data Mode (EDDM) operation which optimizes the P25 vocoder type used on a per-call, per-site basis is achieved through the capabilities of the VIDA Transcoder. Additionally, if the L3Harris system is connected to other RF-systems via the Inter-Subsystem Interface (ISSI), the VIDA Transcoder will allow connections to both P25 Phase 1 and Phase 2 foreign systems regardless of the mode of operation of the home L3Harris system.

The VIDA Transcoder is an application which comes standard as a virtual machine on all VIDA Application Servers (VAS). Redundant instances of the VIDA Transcoder are loaded onto the server to enhance redundancy.

Standard Features

- Mixed-mode systems support using the P25 Phase 1 or P25 Phase 2 vocoders or the ADPCM CODEC
- Multiple Agency support on a single transcoder
- Configuration via the Device Manager
- Supports Group, Instantaneous, and Patch/SS calls

E/C	Model No.	List Price \$	Description
LD	NM-SG9D	2,500.00	LICENSE, TRANSCODER TALKPATH



This page intentionally blank



All prices and products are subject to change without notice.

VIDA® TELEPHONE INTERCONNECT (VTI)

Band: N/A Product Code: NW



VIDA Telephone Interconnect is a Virtual Machine application for the Premier Network Switching Center. Contact System Solution Engineering (SSE) for quotes and configurations on VIDA Telephone Interconnect. The following is for information only.

VIDA TELEPHONE INERCONNECT

VIDA Telephone Interconnect (VTI) provides L3Harris radio system users the capability to make and receive calls from a Public Switched Telephone Network (PSTN). Authorized radio users can call external numbers and receive calls from outside lines. Additionally, external users can make group-based in-bound calls. This can be useful when a supervisor is out of the radio coverage area but needs to communicate with a set of users.

The VTI is highly configurable to

- ensure only authorized users have access to the interconnect capability
- limit the numbers which can be dialed (e.g., long distance restrictions)
- limit the length of calls and the number of concurrent interconnect calls to minimize queuing of RF resources

Standard Features

- Inbound and outbound selective (private) calling for P25^{IP} radio users
- Inbound group calls
- Supports up to 30 concurrent telephone interconnect calls
- Programmable toll-call restrictions
- Automatic line clearing
- Call Activity Reports
- International Ring Tones



VIDA°TELEPHONE INTERCONNECT (VTI)

Band: N/A

Product Code: NW

E/C	Model No.	List Price \$	Description		
Premier	Premier and Unite Core				
С	NW-VM2F	30,000.00	SOFTWARE, VTI		
VN	VSCR20	6,298.08	ROUTER, 2911, VOICE SEC BNDL, UC/SEC LIC		
VN	VSCR19	5,790.58	ROUTER, 2911, UC BNDL WITH UC, CME/SRST LIC		
N	MANW-NSN7R	2,500.00	LICENSE, VTI TALKPATH		
N	14002-0208-01	0.01	ASTERISK LICENSE TYPE, A10 Supports a maximum of 1 to 10 simultaneous calls		
N	14002-0208-02	0.01	ASTERISK LICENSE TYPE, A20 Supports a maximum of 11 to 20 simultaneous calls		
N	14002-0208-03	0.01	ASTERISK LICENSE TYPE, A40 Supports a maximum of 21 to 40 simultaneous calls		

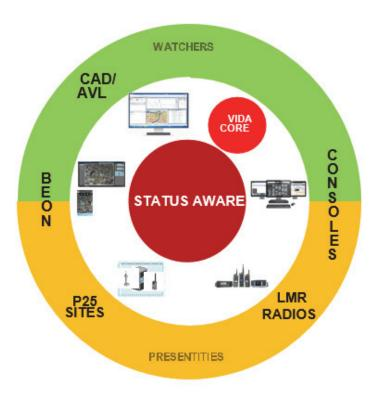
EXPORT CONTROL NOTE: Our products may require a validated Export License issued by the Department of Commerce prior to exporting from the United States.



STATUSAWARE FOR LOCATION SERVICES

Band: N/A Product Code: NM

Issued: 09/29/22



Contact System Solution Engineering (SSE) for quotes and configurations for the StatusAware application. The following is for information only.

STATUSAWARE

L3Harris' StatusAware is a centralized application hosted on the VIDA® Core server. StatusAware collects GPS location and Presence information from communication devices called "presentities", stores it into a central database, and provides the updates to subscribed applications called "watchers". Previously, CAD/AVL vendors were responsible for providing the Location Service Host System (LSHS) function that contacted each radio, initiated location updates, received the updates and then forwarded them to an integrated mapping function. The StatusAware application provides the LSHS function, eliminating the need to develop and maintain an interface to each radio type in the VIDA system. It provides a single-entry point through which external systems such as CAD servers may be kept apprised of the status and location of VIDA group members.

- StatusAware can be added to any VIDA Core at System Release SR10A.2 or later. The software and licenses required are shown on the following page.
- L3Harris radios must be configured separately with either Tier 2 GPS or In-Band GPS enabled.
- If the VIDA System is not already enabled for Data operations (required for Tier 2 GPS):
 - o The Home Agent Router shown on the following page must be ordered.
 - The appropriate RF Site Data equipment and licenses must be ordered. This should be reviewed with L3Harris System Solution Engineering.



STATUSAWARE FOR LOCATION SERVICES

Band: N/A Product Code: NM

Standard Equipment	Standard Features	Optional Features	
 StatusAware software VM 	 GPS updates with time stamp 	 Licenses for additional devices up 	
Image	• Caller ID	to for 32,000	
 License for 100 devices 	Caller Alias		
	Group ID		
	 Support for In-Band GPS 		
	 Support for Tier 2 GPS 		

E/C	Model No.	List Price \$	Description

Order one copy of the StatusAware software and the appropriate number of StatusAware device licenses. The first 100 device licenses are included at no charge.

С	NM-VM2X-HD	35,000.00	HARD DRIVE, STATUSAWARE VM SW, 100 DEVICES
VN	NM-SH5N	40.00	LICENSE, STATUSAWARE, 101-500 DEVICES
VN	NM-SH5P	35.00	LICENSE, STATUSAWARE, 501-1000 DEVICES
VN	NM-SH5R	30.00	LICENSE, STATUSAWARE, 1001-5000 DEVICES
VN	NM-SH5T	25.00	LICENSE, STATUSAWARE, 5001-10000 DEVICES
VN	NM-SH5U	20.00	LICENSE, STATUSAWARE, 10000+ DEVICES
VN	VS-CR3C	2,000.00	ROUTER, APP, C921-4P


EXPORT CONTROL NOTE: Our products may require a validated Export License issued by the Department of Commerce prior to exporting from the United States.



EDACS° MIGRATION GATEWAY

Band: N/A Product Code: MS

Issued: 09/29/22



All EDACS Migration Gateway orders must be placed through the Product Configurator. The following is for information only.

EDACS Migration Gateway

The EDACS Migration Gateway (EMG) provides internetworking between an Enhanced Digital Access Communications System (EDACS) network and a P25 network. The EDACS Migration Gateway also allows the Symphony™ Console to be used for dispatching on a P25 system. The EDACS Migration Gateway requires the VIDA SR10A System Release software and IMC R9 software.

The EMG is part of an EDACS migration solution that includes L3Harris unique multi-mode radios. Only L3Harris can provide the call functionality required for a seamless upgrade and the flexibility to migrate over a period of time as customer budgets allow.

Standard Equipment

- IMC cards supporting up to 4 full-duplex talkpaths (support up to 24 talkpaths available)
- EDACS Migration Gateway Computer
- Networking equipment including router, switch, router modules, and cabling

Standard Features

- Up to 24 full duplex talkpaths
- Group Calls between EDACS® and P25 talkgroups
- Individual/Selective calls between EDACS and P25 radios
- Patch and Simulselect between EDACS and P25 talkgroups
- Console Pre-emption
- Caller IDs passed between EDACS and P25 systems

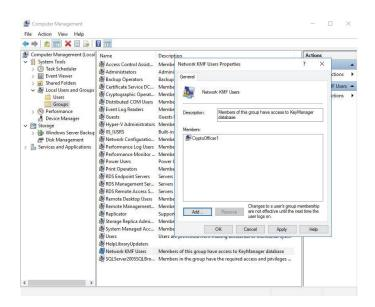


This page intentionally blank



P25^{IP} NETWORK KEY MANAGEMENT FACILITY (KMF)

Band: N/A Product Code: NM



Standard Features

- VIDA® Application Server (VAS) 2008 R2
- Supports OTAR to subscriber units
- Network-based rekeying for infrastructure equipment
- Up to 61K AES traffic keys

All KMF orders must be placed through the Product Configurator. The following is for information only.

E/C	Model No.	List Price \$	Description
KMF Ne	twork Server		
С	NM-VM2A-HD	78,000.00	HARD DRIVE, KMF VMWARE SW Can be added to an SR10A VIDA Premier system when purchased with associated Agency licenses
LD N	NM-SG8J NM-VM3C	40,000.00 25,000.00	LICENSE, ADD AGENCY 2-5, NETWORK KMF SOFTWARE, SKE VM



This page intentionally blank



PROVOICE™, EDACS®, AND P25^{IP} KEY MANAGER

Band: N/A

Product Code: CDR

Issued: 09/29/22



Standard Equipment

- User Software for loading keys (unlimited copies)
- Administration Software
- ProVoice[™] and EDACS[®] DES, P25^{IP} DES, and P25^{IP}
 AES
- USB Flash Drive

Optional Features

- Two Levels of Authentication
- Loads encryption keys for the following radios:
- XL-400P
- XL-200P
- XL-185P
- XL-150P
- XL-95P
- XL-45P
- Unity® XG-100P
- XG-75P
- XG-25P
- XG-15P
- P7300
- P7200
- P7100^{IP}
- P5500
- P5400
- P5300

- XL-200M
- XL-185M
- Unity XG-100M
- XG-75M/M7300
- XG-25M
- M7200
- M7100^{IP}
- M5300

NOTE: PC-based Key Manager software is not used with 800 MHz P7100^{IP} models RU101219V31, V32, V33



PROVOICE™, EDACS®, AND P25^{IP} KEY MANAGER

Band: N/A

Product Code: CDR

E/C	Model No.	List Price \$	Description
S S	TQS3416 A30-0958-002	2,125.00 150.00	SOFTWARE, KEY MANAGER ADMINISTRATION USB FLASH DRIVE 4GB ENCRYPTED
Options			
S	TQ3415	280.00	CABLE, KEY MANAGER, P7100IP PORTABLES
S	TQ3410	80.00	CABLE, KEY MANAGER, M7100IP MOBILE, INSTALLED
S	TQ3409	130.00	CABLE, KEY MANAGER, M7100IP MOBILE, UNINSTALLED

NOTE: All radios except the P7100^{IP} and M7100^{IP} use the standard Radio Personality Programming cables found in section 6.

EXPORT CONTROL NOTE: Our products may require a validated Export License issued by the Department of Commerce prior to exporting from the United States.



Band: N/A Product Code: UD

Issued: 09/29/22



SYMPHONY

The Symphony Dispatch Console is L3Harris' latest offering in IP dispatch technology based on the Microsoft® Windows® operating system. Featuring immediate accessibility to critical information in dedicated on-screen modules, it represents the dispatcher's best weapon in the fight against time in dynamic scenarios. Built upon a ruggedized, long life, hardware platform, it is simple, organized, and efficient. The screen layout is easy to learn and operate, thereby maximizing productivity while minimizing training time.

Typical Configuration

- Single-piece, solid-state, purpose-built hardware platform
- 10 years MTBF
- Silent Operation
- 23-inch HD Color Monitor
- 2-Button Mouse
- Desktop Microphone
- Single Footswitch
- Up to 8 Speakers
- Operator's and Supervisor's Headsets
- Mounts on a desk, under a desk, or in a 19-inch rack

Licensed Features and Capabilities

- 1,000 Modules
- 16 Active Patches
- 32 Predefined Simulselects
- 14-character Alias
- 24-hour Instant Recall Recorder
- Unit and Group Emergency
- Group/Individual Calls
- Alert Tones
- Analog Conventional Paging
- Analog Conventional Base Station Control
- 16 Tabs or Folders
- 16 Password-protected User Setups



Band: N/A Product Code: UD

Symphony Console systems ship from the L3Harris factory with licenses pre-installed according to the feature bundle purchased. The table below lists the standard bundles and the licenses included with each bundle.

License Bundles for Symphony with Windows 10

Bundle	Foundation	Maestro	Premier	Enterprise
Model Number	UD-ZM1F	UD-ZM1G	UD-ZM1E	UD-ZM1D
Symphony Dispatch Platform	\square	\square	Ø	Ø
Individual Call	×	\square	Ø	Ø
Patch Definitions	2	10	16	32
Patch Activations	1	6	8	16
Simulselect Definitions	1	4	16	32
FlexPaths	8	8	12	24
Local Baton	\square	\square	Ø	Ø
Remote Baton	×	×	Ø	Ø
Local Full Screen	\square	\square	Ø	Ø
Speakers	2	4	4	8
User Set-ups/Screens	1	10	4	16
Workspace Tabs	4	16	16	16
Call Director	×	\square	\square	\square
Embedded Web Browser	\square	×	\square	\square
Dynamic Cross-Mute	×	\square	\square	\square

☑ Enabled

■ Not Enabled



Model No.

List Price \$

Band: N/A Product Code: UD

E/C

All Symphony Dispatch Console orders must be placed through the Product Configurator. The following is for information only. If configuring a Symphony console for a new system, the NSS console interface license and Talk Path Licenses (NS-SG2C) are automatically included under Network Switching Center in the Product Configurator. If configuring a Symphony console for an existing system, include NSS console interface license and console talk path licenses (NS-SG2C).

Description

L/ C	Model No.	ΕΙΣΕΙ ΠΙΟΟ Φ	Beschiption			
	Feature Bundles					
Window	s 10 (WIN10) Fe	eature Bundles are re	equired for SR10A.3 (and later) VIDA® networks.			
All bund	lles listed conta	in the Symphony Dis	patch Platform and software feature licenses listed in the			
table. N	o accessories ar	e included in the fea	ture bundles, and all accessories must be ordered separately.			
С	UD-ZM1D	56,700.00	CONSOLE, BUNDLE, ENTERPRISE, WIN10			
С	UD-ZM1E	43,900.00	CONSOLE, BUNDLE, PREMIER, WIN10			
С	UD-ZM1F	21,900.00	CONSOLE, BUNDLE, FOUNDATION, WIN10			
С	UD-ZM1G	32,600.00	CONSOLE, BUNDLE, MIP FEATURES, WIN10			
Software	e Options for Sy	mphony				
N	UD-SH9F	19,500.00	LICENSE KIT, MIP TO SYMPHONY SW UPGRADE			
			Includes local Symphony full screen operation, 6 patch			
			activations, 10 patch definitions, 4 Simulselect definitions,			
			I-Calls, 4-speaker license, 10 user setups, 16 workspace tabs,			
			and Call Director. Bundle includes Microsoft Windows 10			
			Enterprise LTSB operating system for Symphony Dispatch			
			Platform			
N	UD-SG2X	8,500.00	LICENSE, LOCAL FULL SCREEN AND BATON			
			License is for the locally run full screen and baton user			
			interfaces. Required as a minimum for every installation and			
			included in each bundle			
N	UD-SH3B	8,500.00	LICENSE, REMOTE BATON			
			License is to allow the baton to run on a remote machine.			
			Requires Software UD-SG1F			
N	UD-SG1F	110.00	SOFTWARE, REMOTE BATON			
			Requires License UD-SH3B			



Band: N/A Product Code: UD

E/C	Model No.	List Price \$	Description
Softwa	re Options for Syn	nphony (Cont'd)	
N	UD-SH3C	9,995.00	LICENSE, SYMPHONY CAD API
			License is for the activation of the Symphony CAD application
N	UD-SG4W	8,500.00	LICENSE, AES AND DES LEVEL ENCRYPTION
			License is for the activation of AES and DES Encryption, OTAR or
			Manual key loading
N	UD-SH4V	6,500.00	LICENSE, BASE SIP, 4 EXTENSIONS, 8 CALLS
			License allows the Symphony console to connect up to 4
			telephone extensions and process up to 8 simultaneous calls
			when connected to a Cisco® Unified Call Manager or Cisco
N	UD-SG4V	5,250.00	Unified Call Manager Express LICENSE, RTT/RSM FEATURES
IN	0D-3G4V	5,250.00	License is for the activation of RTT/RSM features
N	UD-SG4X	4,500.00	LICENSE, DES LEVEL ENCRYPTION
14	0D 3G4X	4,500.00	OTAR only. Manual key loading is not currently supported
N	UD-SG4S	4,500.00	LICENSE, CALL DIRECTOR
		,	License is for the activation of the Call Director feature
N	UD-SH7X	0.01	LICENSE, EMBEDDED WEB BROWSER
			License is for the activation of web browser capability
N	UD-SJ4G	2,500.00	LICENSE, ADVANCE BACKUP RADIO
			License is for the activation of the Advanced Backup Radio
			feature
N	UD-SG2U	2,500.00	LICENSE, INDIVIDUAL CALLS
NI	LID CHAIL	2 500 00	License is for the activation of the I-Call feature
N	UD-SH4U	2,500.00	LICENSE, RADIO UNIT MONITOR
			License allows monitoring of RUM-enabled P25 subscriber units. Requires SR10A.3 or later VIDA network
N	UD-SH4W	1,500.00	LICENSE, SIP, ADD 4 EXTENSIONS, 8 CALLS
	0D 0114W	1,000.00	License provides capacity for 4 additional extensions and 8
			additional calls. Requires License UD-SH4V
N	UD-SH5B	2,000.00	LICENSE, BASE SIP, ADD TO ENT/PREM BUNDLE
			License adds option UD-SH4V to Symphony Enterprise and
			Premier Console Bundles. Requires UD-ZM1D, UD-ZM1E,
			UD-ZN2A, or UD-ZN4Z
N	UD-SG4T	1,250.00	LICENSE, CONVENTIONAL CONTROLS
N.I.	LID CLIAD	EE0.00	License is for the activation of Basic Conventional
N	UD-SH4R	750.00	LICENSE, DISCREET LISTENING
N	UD-SG4U	750.00	License allows Discreet Listening of P25 individual calls LICENSE, PAGING CAPABILITY
IN	0D-3G40	/50.00	License is for the activation of paging features
			License is for the activation of paging leatures



Band: N/A Product Code: UD

E/C	Model No.	List Price \$	Description
Softwar	e Options for Syn	nphony (Cont'd)	
N	UD-SG4Y	750.00	LICENSE, REMOTE AUX I/O
			License is for activation of Remote Auxiliary Input/Output with
N.I.	HD 66377	700.00	the Network Sentry
N	UD-SG2V	700.00	LICENSE, ADDS 2 PATCH DEF AND 1 PATCH ACT License is for adding capability to patch. Each license includes
			1 patch and 2 definitions. Symphony supports 16 patches and
			32 patch definitions
N	UD-SG2W	700.00	LICENSE, ADDS 2 SMLST DEF
			License is for adding capability to simulselect. Each license
			includes 2 simulselect definitions. Symphony supports 32
			simulselect definitions
N	UD-SG4P	500.00	LICENSE, ADDS 2 USER SET-UPS/SCREENS
			License is for 2 user-defined screens. Symphony supports up to
N	TID CHOK	500.00	16 user-defined screens LICENSE, DYNAMIC CROSS-MUTE
N	UD-SH8K UD-SH2L	450.00	LICENSE, MARKER TONE
IN	OD-SHZL	430.00	Operates on Analog Conventional only
N	UD-SH2N	450.00	LICENSE, CALL ALERT, SEND ONLY
N	UD-SG4Q	400.00	LICENSE, ADDS 4 WORKSPACE TABS
	•		License is for 4 workspace tabs. Each console supports up to
			16 workspace tabs
Ν	NS-SG2C	250.00	LICENSE, CONSOLE TALKPATH
N	UD-SH8R	250.00	LICENSE, ADVANCED PAGING
N	UD-SG2Z	200.00	LICENSE, 2 SPEAKERS
			License is for 2 speaker activations. Symphony supports up to 8 speakers (speakers are not included in this option)



Band: N/A Product Code: UD

E/C	Model No.	List Price \$	Description
Monitors			
VN	UD-CU6U	1,020.00	MONITOR, 23IN CLASS, HIGH DEF
VN	UD-CU6V	1,550.00	MONITOR, 27IN CLASS, HIGH DEF
VN	UD-CU8R	2,150.00	MONITOR, 22IN CLASS, TOUCHSCREEN, HD
VN	UD-CU8T	2,850.00	MONITOR, 24IN CLASS, TOUCHSCREEN, HD
VN	UD-CU8U	3,150.00	MONITOR, 27IN CLASS, TOUCHSCREEN, HD
VN	UD-CU8X	975.00	MONITOR, 22IN CLASS, NON-TOUCHSCREEN, HD
Uninterruptible Power Supplies (UPS)			
S	2C-CM22218-060		POWER SUPPLY, EXT UPS, 60 HZ (120/230 VAC)
S	2C-CM22218-060	05 2,266.00	POWER SUPPLY, EXT UPS, 50 HZ (120/230 VAC)
V	2C-CM22218-060	06 535.00	KIT, POWERCORD, INTERNATIONAL
S	2C-CM22218-060	35.00	CABLE, POWER, 230V
Accessories			
N	CM-022218-3006	WJ 550.00	ADAPTER, 6 WIRE JACKBOX TO HEADSET
VN	UD-AB1B	450.00	JACK BOX, 6 WIRE
VN	UD-AB1D	280.00	SINGLE FOOTSWITCH, USB, SYMPHONY
VN	UD-AB1E	495.00	DUAL FOOTSWITCH, USB, SYMPHONY
VN	UD-AB1M	245.00	DESK MIC, DB9
VN	UD-AB1A	295.00	SPEAKER, NANO, SYMPHONY
S	14017-0100-12	15.00	CABLE, SPKR, SYMPH, 1/4" – 1/4" TRS, 10'
VN	UD-AB2H	650.00	KEYBOARD, 24 KEY, USB, X-KEYS
VN	UD-AB1G	185.00	KEYBOARD, 104 KEY, USB
VN	UD-AB1J	35.00	CABLE, DISPLAYPORT TO DVI-D, 3 FT
VN	UD-AB1K	40.00	CABLE, DISPLAYPORT TO DVI-D, 10 FT
VN	UD-AB1L	45.00	CABLE, DISPLAYPORT TO DVI-D, 15 FT
VN	UD-AB1N	26.00	CABLE, DISPLAYPORT TO DISPLAYPORT, 3 FT
VN	UD-AB1P	32.00	CABLE, DISPLAYPORT TO DISPLAYPORT, 10 FT
VN	UD-AB1R	36.00	CABLE, DISPLAYPORT TO DISPLAYPORT, 15 FT
VN	UD-AB1S	35.00	CABLE, DISPLAYPORT TO HDMI, 3 FT
VN	UD-AB1T	40.00	CABLE, DISPLAYPORT TO HDMI, 10 FT
VN	UD-AB1U	46.00	CABLE, DISPLAYPORT TO HDMI, 15 FT
VN	UD-AB1V	22.00	CABLE, MONITOR, DVID TO DVID 6 FT
VN	UD-AB1W	30.00	CABLE, MONITOR, DVID TO DVID 10 FT
VN	UD-AB1X	39.00	CABLE, MONITOR, DVID TO DVID 16 FT
S	UD-AB2K	33.00	CABLE, ETHERNET, ABR, .45M (1.5FT)
S	UD-AB2L	50.25	CABLE, ETHERNET, ABR, 9M (29.5FT)
S	A30-1116-001	60.56	ADAPTER, USB 3.0 TO GB ETHERNET



All prices and products are subject to change without notice.

SYMPHONY™ DISPATCH CONSOLE

Band: N/A Product Code: UD

E/C	Model No.	List Price \$	Description
Accessor	ies (Cont'd)		
VN	UD-AB1F	15.00	MOUSE, OPTICAL, USB, SCROLL WHEEL
S	CM-022218-0003	04 995.00	ADAPTER, WIRELESS HEADSET
S	2C-CM22218-030	5 280.00	HEADSET, OVER-THE HEAD SOLID BOOM
S	2C-CM22218-030	0 280.00	HEADSET, EAR BUD STYLE
S	2C-CM22218-060	8 77.00	MOUSE, TRACKBALL, 3 BUTTON
Warranty			
VN	UD-Y1EWS	2,500.00	WARRANTY, EXTENDED 1 YR, SYMPHONY WRKSTN
VN	UD-Y2EWS	3,750.00	WARRANTY, EXTENDED 2 YR, SYMPHONY WRKSTN
VN	UD-Y3EWS	5,250.00	WARRANTY, EXTENDED 3 YR, SYMPHONY WRKSTN
VN	UD-Y4EWS	6,500.00	WARRANTY, EXTENDED 4 YR, SYMPHONY WRKSTN
Replacem	nent Hardware		
VM	UD-DF3J	10,700.00	CONSOLE SYMPHONY DISPATCH PLATFORM 2.0
VN	UD-DF3K	1,500.00	KIT, HARD DRIVE, 240GB SSD, SDP 2.0
Manuals			
S	MM100UD	25.00	MANUAL, OP/INSTA/CONFIG, SYMPHONY, CD
V	MM200UD	25.00	MANUAL, OP/INSTA/CONFIG, MIP, W/SYMPHONY, CD

PRODUCT PERFORMANCE NOTE: THE PERFORMANCE OF ANY L3HARRIS CONSOLE (SYMPHONY DISPATCH CONSOLE) WITH ANY THIRD-PARTY HARDWARE (INCLUDING COMPUTERS) OTHER THAN L3HARRIS RECOMMENDED OR APPROVED HARDWARE IS NOT GUARANTEED BY L3HARRIS TECHNOLOGIES NOR WILL L3HARRIS TECHNOLOGIES OFFER ANY SOFTWARE OR OTHER CORRECTIONS TO IMPROVE THE PERFORMANCE OF THE L3HARRIS CONSOLE WITH SUCH THIRD-PARTY HARDWARE.



This page intentionally blank



VIP DISPATCH CONSOLE

Band: N/A Product Code: UC

Issued: 09/29/22



Standard Features

- 4 Programmable Talkgroup Modules
- Caller ID or Alias
- Group and Individual Calls
- Emergency Calls
- 1 Active Patch
- 1 Active Simulselect
- Call History and Integrated Call Playback
- Support for Multiple Vocoders including AMBE, IMBE, and ADPCM

All V^{IP} Dispatch Console orders must be placed through the Product Configurator. The following is for information only. If configuring a V^{IP} console for a new system, the NSS console licenses are automatically included under Network Switching Center in the Product Configurator.

E/C	Model No.	List Price \$	Description
S	CM-022218-000102	7,560.00	SOFTWARE, VIP CONSOLE APPLICATION
N	2C-CM22218-0103	11,500.00	KIT, VIP CONSOLE
			Includes VIP Console application software and PC accessories
			for a user-supplied PC. PC must meet minimum system
			requirements as stated in the application Software Release
			Notes
Ν	CM-022218-AES103	12,500.00	KIT, VIP CONSOLE WITH AES
NB	CM-022218-001101	100.00	LICENSE, VOCODER
LD	NS-SG2B	1,000.00	LICENSE, CONSOLE
LD	NS-SG2C	250.00	LICENSE, CONSOLE TALKPATH
S	2C-CM22218-0600	255.00	FOOTSWITCH, SINGLE
S	MC-014121-003	280.28	MICROPHONE, DESKTOP, DB9

EXPORT CONTROL NOTE: Our products may require a validated Export License issued by the Department of Commerce prior to exporting from the United States.



VIP DISPATCH CONSOLE

Band: N/A Product Code: UC

E/C	Model No.	List Price \$	Description
Monitors	3		
VN	UD-CU6U	1,020.00	MONITOR, 23IN CLASS, HIGH DEF
VN	UD-CU6V	1,550.00	MONITOR, 27IN CLASS, HIGH DEF
VN	UD-CU8R	2,150.00	MONITOR, 22IN CLASS, TOUCHSCREEN, HD
VN	UD-CU8T	2,850.00	MONITOR, 24IN CLASS, TOUCHSCREEN, HD
VN	UD-CU8U	3,150.00	MONITOR, 27IN CLASS, TOUCHSCREEN, HD
VN	UD-CU8X	975.00	MONITOR, 22IN CLASS, NON-TOUCHSCREEN, HD
Uninterr	uptible Power Supp	lies (UPS)	
S	2C-CM22218-060	3,020.00	POWER SUPPLY, EXTERNAL UNINTERRUPTIBLE POWER
6	00 01400040 070		SUPPLY, 60 HZ (120/230 VAC)
S	2C-CM22218-060	05 2,266.00	POWER SUPPLY, EXTERNAL UNINTERRUPTIBLE POWER SUPPLY, 50 HZ (120/230 VAC)
V	2C-CM22218-060	6 535.00	KIT, POWERCORD, INTERNATIONAL
S	2C-CM22218-060	35.00	CABLE, POWER, 230V
Accesso	ries		
N	CM-022218-3006	WJ 550.00	ADAPTER, 6 WIRE JACKBOX TO HEADSET
S	CM-022218-300L	JSB 355.00	ADAPTER, USB TO H-SERIES HEADSET
			Connects Platonics headset to CPU
S	CA-103335-001	495.00	CABLE, MIC/FOOTSWITCH TO CPU
S	CM-022218-0007		CABLE, VIP ONBOARD SPEAKER "Y"
S	CM-022218-0005		MODULE, C3IO USB I/O Interface Box
VN	UD-AB1B	450.00	JACK BOX, 6 WIRE
S	MC-014121-003	280.28	MICROPHONE, DESKTOP, DB9
S	2C-CM22218-060		FOOTSWITCH, SINGLE
S	2C-CM22218-030		HEADSET, OVER-THE-HEAD SOLID BOOM
S S	2C-CM22218-030		HEADSET, EAR BUD STYLE
5	2C-CM22218-060	77.00	MOUSE, TRACKBALL, 3 BUTTON
Manuals			
V	MAMM-100UC	65.00	MANUAL, OPERATOR/INSTALLATION, VIP CONSOLE
V	MM100UC-CD	25.00	MANUAL, PRODUCT, VIP DISPATCH, CD

PRODUCT PERFORMANCE NOTE: THE PERFORMANCE OF ANY L3HARRIS CONSOLE (VIP DISPATCH CONSOLE) WITH ANY THIRD-PARTY HARDWARE (INCLUDING COMPUTERS) OTHER THAN L3HARRIS RECOMMENDED OR APPROVED HARDWARE IS NOT GUARANTEED BY L3HARRIS TECHNOLOGIES NOR WILL L3HARRIS TECHNOLOGIES OFFER ANY SOFTWARE OR OTHER CORRECTIONS TO IMPROVE THE PERFORMANCE OF THE L3HARRIS CONSOLE WITH SUCH THIRD-PARTY HARDWARE.



Issued: 09/29/22

SITUATIONAL AWARENESS MAPPING

Band: N/A Product Code: LE

Issued: 09/29/22



SITUATIONAL AWARENESS MAPPING

Situational Awareness Mapping provides real-time interactive data visualization for a tailored situational awareness view in command centers. This platform integrates multiple data sources to create a common operational picture for dispatchers or command center personnel which can lead to much faster and more efficient responses to incidents. The solution tracks geolocation and presence information of first responders in real time overlaid with additional data such as weather, video feeds, public safety locations, transportation data, live traffic flow, traffic cameras, traffic incidents, and gunshot detection systems. A user can view the platform on a stand-alone monitor via a web browser or by using the Live Earth® Pro application. This is a software-as-asservice (SaaS) solution. Customers can purchase their own commercial-off-the-shelf client workstations or procure them through L3Harris.

Highlights of Available Features

- Geofencing
- Tracks (or breadcrumb trails)
- · Real-time Alerts and Incident Management
- Incident synchronization and playback
- Filtering (by Talkgroup, Agency, etc.)
- Charting
- Connection of multiple camera systems into a wall for viewing
- Creation of pre-planned routes



SITUATIONAL AWARENESS MAPPING

Band: N/A Product Code: LE

Contact System Solution Engineering (SSE) for quotes and configurations for Situational Awareness Mapping. The following is for information only.

E/C	Model No.	List Price \$	Description			
Step 1	Step 1 – Configure a Situational Awareness Server as Part of the VIDA® Core*					
Server	options depending	on type of VIDA o	customer installation			
N	LE-VM3K	35,000.00	SERVER, SITUATIONAL AWARENESS, SW			
С	LE-VM3K-HD	35,000.00	SERVER, SITUATIONAL AWARENESS, VM, FLD AD			
			For fielded VIDA systems without an existing StatusAware			
			server			
C	LF-VM3K-UG	10.000.00	SERVER, SITUATIONAL AWARENESS, VM, UPGRD			

For fielded VIDA systems with an existing StatusAware server

Step 2 - Select a Map Base Package

Map Base Package – Select package based on verifiable customer coverage square mile area Each Map Base Package includes:

- 7 base layers (weather, transportation, public safety, traffic, GIS, News, and Twitter)
- 2 standard layers (except in base package LE-SJ1A)
- StatusAware layer
- 10 to 20 administrator seats depending on package
- 90 days of playback for L3Harris StatusAware layer; 7 days for all other layers

N	LE-SJ1A	50,000.00	MAP, BASE PKG 1, 1-100 SQ. MILES
			Includes 10 administrator seats
Ν	LE-SJ1B	150,000.00	MAP, BASE PKG 2, 101-1200 SQ. MILES
			Includes 10 administrator seats
Ν	LE-SJ1C	300,000.00	MAP, BASE PKG 3, 1201-5000 SQ. MILES
			Includes 20 administrator seats
Ν	LE-SJ1D	500,000.00	MAP, BASE PKG 4, 5001-10000 SQ. MILES
			Includes 20 administrator seats
Ν	LE-SJ1E	600,000.00	MAP, BASE PKG 5, 10000+ SQ. MILES
			Includes 20 administrator seats
Ν	LE-SJ1F	0.01	STD LAYER, TRAFFIC CAMERAS (4), INRIX
			Included in all Map Base Packages except LE-SJ1A
Ν	LE-SJ1G	0.01	STD LAYER, PLACEHOLDER
			Included in all Map Base Packages except LE-SJ1A



Issued: 09/29/22

^{*}Situational Awareness Mapping requires VIDA System Release SR10A.4 or later.

All prices and products are subject to change without notice.

SITUATIONAL AWARENESS MAPPING

Band: N/A Product Code: LE

E/C	Model No.	List Price \$	Description
Step 3 -	- Select Optiona	l Add-On Data Layers	s as Needed
Standar	d Layers		
N	LE-SJ3P	9,000.00	STD LAYER, TRAFFIC CAMERAS (4), PKG1 ONLY
			For LE-SJ1A only
N	LE-SJ1H	9,000.00	STD LAYER, VSOM VMS, CISCO
N	LE-SJ1J	9,000.00	STD LAYER, CODE BLUE
N	LE-SJ1K	9,000.00	STD LAYER, ELSAG LPR, LEONARDO
N	LE-SJ1L	9,000.00	STD LAYER, EXACQVISION VMS, TYCO
N	LE-SJ1M	9,000.00	STD LAYER, HERE
N	LE-SJ1N	9,000.00	STD LAYER, INFORM CAD, TRITECH
N	LE-SJ1P	9,000.00	STD LAYER, VMS, INTELLIGENT SECURITY SYS
N	LE-SJ1R	9,000.00	STD LAYER, LIGHTNING, EARTH NETWORKS
N	LE-SJ1T	9,000.00	STD LAYER, CAD, MARK43
N	LE-SJ1U	9,000.00	STD LAYER, VMS, MILESTONE
N	LE-SJ1V	9,000.00	STD LAYER, FLEX CAD/AVL, MOTOROLA
N	LE-SJ1W	9,000.00	STD LAYER, PREMIER ONE CAD, MOTOROLA
N	LE-SJ1X	9,000.00	STD LAYER, RADIOS, MOTOROLA
N	LE-SJ1Y	9,000.00	STD LAYER, VMS, ON-NET SURVEILLANCE SYS
N	LE-SJ1Z	9,000.00	STD LAYER, PARKING, INRIX
N	LE-SJ2A	9,000.00	STD LAYER, LPR, PLATESMART
N	LE-SJ2B	9,000.00	STD LAYER, DOOR ACCESS CTRL, S2 SECURITY
N	LE-SJ2C	9,000.00	STD LAYER, SHOTSPOTTER
N	LE-SJ2D	9,000.00	STD LAYER, SIVEILLANCE VMS, SIEMENS
N	LE-SJ2E	9,000.00	STD LAYER, SOCRATA, TYLER TECHNOLOGIES
N	LE-SJ2F	9,000.00	STD LAYER, CAD, SUNGARD-SUPERION
N	LE-SJ2G	9,000.00	STD LAYER, CCURE 9000 DOOR ACCESS, TYCO
N	LE-SJ2H	9,000.00	STD LAYER, VMS, V5 SYSTEMS
N	LE-SJ2J	9,000.00	STD LAYER, VIDEO INSIGHT VMS, PANASONIC
N	LE-SJ2K	9,000.00	STD LAYER, LPR, VIGILANT



SITUATIONAL AWARENESS MAPPING

Band: N/A Product Code: LE

E/C	Model No.	List Price \$	Description
Premiun	n Layers		
N	LE-SJ2L	18,000.00	PREMIUM LAYER, VMS, AVIGILON
N	LE-SJ2M	18,000.00	PREMIUM LAYER, RATINGS, CONTROL RISKS
N	LE-SJ2N	18,000.00	PREMIUM LAYER, DATAMINR
N	LE-SJ2P	18,000.00	PREMIUM LAYER, WIND SPEEDS, FATHYM
N	LE-SJ2R	18,000.00	PREMIUM LAYER, FLIGHT AWARE
N	LE-SJ2T	18,000.00	PREMIUM LAYER, TROPICAL STORMS, IBM
N	LE-SJ2U	18,000.00	PREMIUM LAYER, WEATHER FORECAST, IBM
N	LE-SJ2V	18,000.00	PREMIUM LAYER, SMART LIGHTING, ITRON
N	LE-SJ2W	18,000.00	PREMIUM LAYER, LIFERAFT
N	LE-SJ2X	18,000.00	PREMIUM LAYER, MARINE TRAFFIC
N	LE-SJ2Y	18,000.00	PREMIUM LAYER, NC4
N	LE-SJ2Z	18,000.00	PREMIUM LAYER, BLUEDOT, OMNITRACS
N	LE-SJ3A	18,000.00	PREMIUM LAYER, PULSE, VMWARE
N	LE-SJ3B	18,000.00	PREMIUM LAYER, SHIPS, IHS MARITIME
N	LE-SJ3C	18,000.00	PREMIUM LAYER, VERIZON CONNECT
N	LE-SJ3D	18,000.00	PREMIUM LAYER, INCIDENTS, WORLDAWARE
N	LE-SJ3E	18,000.00	PREMIUM LAYER, INTELLIGENCE, WORLDAWARE
N	LE-SJ3F	18,000.00	PREMIUM LAYER, RATINGS, WORLDAWARE
Super Pi	remium Layers		
N	LE-SJ3G	45,000.00	S-PREMIUM LAYER, PRECIPITATION, FATHYM
N	LE-SJ3H	45,000.00	S-PREMIUM LAYER, ROUTES WEATHER, FATHYM
N	LE-SJ3J	45,000.00	S-PREMIUM LAYER, VMS, GENETEC
Step 4 -	Select Addition	al Options as Neede	ed
N	LE-SJ3K	1,800.00	SEAT, ADDITIONAL
N	LE-SJ3L	40,000.00	ARCHIVE, 23 DAYS ADDITIONAL
N	LE-SJ3M	120,000.00	ARCHIVE, 83 DAYS ADDITIONAL
N	LE-SJ3N	25,000.00	CAMERAS, 6 ADDITIONAL, SIMULTANEOUS VIEW

EXPORT CONTROL NOTE: Our products may require a validated Export License issued by the Department of Commerce prior to exporting from the United States.



Issued: 09/29/22

PROVOICE™, EDACS°, AND P25^{IP} RADIO TEXTLINK

Band: N/A Product Code: NM

Issued: 09/29/22



Standard Equipment

- Radio TextLink Virtual Machine Application
- XL-400P, XL-200P, XL-185P, XL-150P, XL-95P, XL-45P, Unity® XG-100P, XG-75, P7300, P7200, P7100^{IP}, P5500, P5400, P5300, P5200, P5100, XG-25P, XG-15P, XL-200M, XL-185M, Unity XG-100M, M7300, M7200, M7100^{IP}, M5300 or XG-25M Radio only with Radio TextLink feature encryption
- Radio TextLink Client (License)

Standard Features

- Freeform text sent to and displayed on mobile and portable radios
- Two-way canned messages and responses
- Form capabilities
- · Message routing and logging
- Console, dispatch, CAD workstation, and/or third-party application support
- IP-based data application

E/C	Model No.	List Price \$	Description
С	NM-VM2D-HD	18,750.00	HARD DRIVE, RADIO TEXTLINK VMWARE SW Can be added to an SR10A VIDA Premier system when purchased with associated Radio TextLink Client licenses
Options fo	or Client		
NB	CM22465-1001	2,875.00	LICENSE, RADIO TEXTLINK CLIENT (1 License per Concurrent Client)

EXPORT CONTROL NOTE: Our products may require a validated Export License issued by the Department of Commerce prior to exporting from the United States.



PROVOICE™, EDACS°, AND P25^{IP} RADIO TEXTLINK

Band: N/A Product Code: NM

E/C	Model No.	List Price \$	Description
Options f	or Portables and N	Mobiles (Ordered v	with the Radio)
NB	XF-PKGPD	330.00	FEATURE PACKAGE, P25 DATA Includes HVD-FDMA, MDT, and Radio TextLink for XL-400P
NB	XL-PKGPD	330.00	FEATURE PACKAGE, P25 DATA Includes Radio TextLink and MDT for XL-200P
NB	XS-PKGPD	330.00	FEATURE PACKAGE, P25 DATA Includes Radio TextLink for XL-185P
NB	XV-PKGPD	200.00	FEATURE PACKAGE, P25 DATA Includes Radio TextLink for XL-150P
NB	XN-PKGPD	330.00	FEATURE PACKAGE, P25 DATA Includes HVD-FDMA, MDT, and Radio TextLink for XL-95P
NB	XK-PKGPD	330.00	FEATURE PACKAGE, P25 DATA Includes HVD-FDMA, MDT, and Radio TextLink for XL-45P
N	MAEV-NPL7N	60.00	FEATURE, RADIO TEXTLINK, XG-75/P7300
N	MAEX-NPL7N	60.00	FEATURE, RADIO TEXTLINK, P5500/P5300/P5400
N	DP-PL7N	60.00	FEATURE, RADIO TEXTLINK, XG-25P
N	XR-PL7N	60.00	FEATURE, RADIO TEXTLINK For XG-15P
NB	XZ-PKGPD	330.00	FEATURE PACKAGE, P25 DATA Includes Radio TextLink and MDT for XL-200M
NB	XT-PKGPD	330.00	FEATURE PACKAGE, P25 DATA Includes Radio TextLink and MDT for XL-185M
N	MAMW-NPL7N	60.00	FEATURE, RADIO TEXTLINK, M7300
N	MAMV-NPL7N	60.00	FEATURE, RADIO TEXTLINK, M7200
N	MAHK-NPL7N	60.00	FEATURE, RADIO TEXTLINK, M5300
N	DM-PL7N	60.00	FEATURE, RADIO TEXTLINK, XG-25M

EXPORT CONTROL NOTE: Our products may require a validated Export License issued by the Department of Commerce prior to exporting from the United States.



Issued: 09/29/22

BEON° GROUP COMMUNICATIONS SUITE

Band: NA

Product Code: BN, BM

Issued: 09/29/22



iOS™ Application



Android™ Application



Microsoft® Windows® Application

BEON SOFTWARE SUITE

BeOn is an advanced group communications solution that provides for the convergence of land mobile radio and broadband communications. BeOn bridges narrowband PTT voice services with devices that operate on broadband networks including 4G and 5G commercial cellular networks, public safety LTE networks, and WiFi networks. The BeOn client application operates on standard commercial carrier Android™ and iOS™ smartphone and tablet user devices as well as on Windows® PCs, providing a very low cost-per-user communications platform.



BEON® GROUP COMMUNICATIONS SUITE

Band: NA

Product Code: BN, BM

BeOn Highlights	Benefits	
 Instantaneous group communications over cellular networks Integrated voice, text messaging, and Google Location Service™ 	 Expands LMR system footprint to that of the nationwide cellular systems Far and above the best performance and feature set of any cellular PTT system when used with 	
 Integrated group communications between LMR and cellular networks A platform that is expandable to include advanced situational awareness applications P25 Feature Set including resident P25 vocoder 	 VIDA® LMR networks Provides access to LMR voice on smaller multifunctional phones that are preferred in some use cases Advanced features such as presence, call recording on the phone, and mapping improve user efficiency 	

CONTACT YOUR TERRITORY SALES ENGINEER OR FIELD ENGINEER TO DETERMINE THE CONFIGURATION FOR A SPECIFIC APPLICATION.

E/C	Model No.	List Price \$	Description
N	BN-SV3F	15,000.00	LICENSES, 25 OR LESS (FOUNDATION)
N	BN-SV3G	40,000.00	LICENSES, 26 TO 500 (PREMIER)
N	BN-SV3H	85,000.00	LICENSES, 501 TO 5000 (ENTERPRISE)
N	BN-FW2F	30,000.00	LICENSE, UPGRADE, FOUNDATION TO PREMIER
N	BN-FW2G	54,000.00	LICENSE, UPGRADE, PREMIER TO ENTERPRISE
N	BN-FW2H	84,000.00	LICENSE, UPGRADE, FOUNDATION TO ENTERPRISE
N	BM-FW2K	1,750.00	LICENSE, BEON PC CLIENT, MS WINDOWS
N	BM-FW2V	350.00	PKG, 1 BEON MOBILE LICENSE For mobile devices
			(Android/iOS) only.
N	BM-PKGCL	1,675.00	PKG, 5 BEON MOBILE LICENSES For mobile devices
			(Android/iOS) only.
N	BM-FW2M	7,500.00	PKG, 25 BEON MOBILE LICENSES For mobile devices
			(Android/iOS) only.
N	BM-FW2N	25,000.00	PKG, 100 BEON MOBILE LICENSES For mobile devices
			(Android/iOS) only.
N	BM-FW2P	7,500.00	PKG, 5 BEON WINDOWS LICENSES
N	BM-PKGCL-XL	365.00	APP, BEON XL RADIO FAMILY BeOn Client License enabling
			the LTE radio to provide PTT over LTE or WiFi networks. A BeOn
			Server is required to enable this option.

EXPORT CONTROL NOTE: Our products may require a validated Export License issued by the Department of Commerce prior to exporting from the United States.



Issued: 09/29/22

BEON° GROUP COMMUNICATIONS SUITE

Band: NA

Product Code: BN, BM

Issued: 09/29/22

E/C	Model No.	List Price \$	Description
N	BM-PK1D	75.00	FEATURE, AES ENCRYPTION
N	BM-PK1E	0.02	FEATURE, NO AES ENCRYPTION
N	BM-AE1V	299.00	SPEAKER MIC, WIRELESS, BLUETOOTH, ADVANCED
N	BM-AE2T	299.00	SPEAKER MIC, WIRELESS, BLUETOOTH, ADV, ANZ For use in
			Australia and New Zealand
N	BM-AE1S	179.00	BLUETOOTH, COVERT, EARPIECE/MIC/PTT
Manuals			
V	MM100BN	35.00	MANUAL, USER, BEON CLIENT
V	MM200BN	25.00	MANUAL, PRODUCT, BEON UNITE ON CD
V	MM300BN	35.00	MANUAL, PRODUCT, BEON SERVERS

EXPORT CONTROL NOTE: Our products may require a validated Export License issued by the Department of Commerce prior to exporting from the United States.



This page intentionally blank



Issued: 01/30/23



As technology accelerates to meet growing First Responder needs, the Mission Critical Alliance (MCA) is answering the challenge with end-to-end solutions proven to enhance mission capabilities, security, and interoperability.

MCA is a collaborative of industry-leading technology companies dedicated to developing new devices, network systems, services, and applications with advanced connectivity and open standards-based compatibility. Members are exploring technology synergies to create new solutions with enhanced information security, Situational Awareness, real-time video intelligence, worker safety, and network management.

Best-in-Class Technologies

- Tested, proven solutions to reduce risk and troubleshooting
- Future-proof, scalable solutions support simplified updates to emerging technologies
- Simplified procurement and access to long-term support

Global Expertise

Integrated Communications

Software-defined, scalable voice, and data solutions

Asset Protection

Track, manage, and maintain mission critical inventory

Situational Awareness

Real-time video, data, and 3D actionable intelligence

Network Optimization

Collaborative tools driving greater efficiencies, reliability, and productivity



Access the Industry's Latest First Responder Technologies



On-scene collaborative Situational Awareness



Software-based IP dispatch and interoperability solutions



Issued: 01/30/23

Command dashboard across network assets



Enterprise routing at the edge



Agencywide critical collaboration tool for emergency management



Seamless voice and data recording solutions



The first nationwide network dedicated to public safety



Outage management and response



Next Generation 911



Public Safety and Professional Communications solution



Real-time data feeds in a single visual platform



Optimized management of mission critical assets



True Interoperability®



Hands-free voice, data, and Situational Awareness



Android[™] devices for Public Safety



Indoor tracking and location of first responders



Next generation 911 Computer Aided Dispatch



P25 voice pagers



Actionable video intelligence



Dispatch and alerting platforms



Latest Products and Pricing on the Web https://premier.pspc.harris.com/infocenter/

Mission Critical Alliance Solutions

L3Harris' wide range of LMR technology platforms including VIDA® core network, Symphony™ dispatch, and XL terminal products open the door for interoperability, interfaces, and uniquely integrated solutions for voice, data, and applications across a multitude of technologies ranging from LMR narrowband to LTE broadband data networks. The Mission Critical Alliance is a group of trusted partners working together with L3Harris and each other to provide added integration and value to our mission critical customers.

Contact System Solution Engineering (SSE) for unique quotes and configurations of Alliance Member solutions.

EXPORT CONTROL NOTE: Our products may require a validated Export License issued by the Department of Commerce prior to exporting from the United States.



Issued: 01/30/23

MISSION CRITICAL ALLIANCE

Adashi Systems, LLC | On-Scene Collaborative Situational Awareness

Keep fire fighters safe on scene by incorporating radio traffic into a sophisticated Incident Command solution from Adashi Systems call Command and Control (C&C). This integration provides incident commanders with the full operational picture on scene, and enables fast decision making based on real-time information in an easy-to-use software application. This application replaces the need for whiteboards and paper forms on the scene. The solution is designed for on-scene operation, which can occur both within the customer's jurisdiction, or outside the customer's coverage footprint with direct mode operation. On-scene communications are linked to the Adashi C&C platform via a fireground gateway mobile device, which is built on the XL-200M platform.

The C&C solution is intended to work with all L3Harris and our competitors' radios on scene. This provides incident commanders with a universal methodology of how to respond to events, regardless of size of the event, and the number of resources responding. Key features include the following:

- Personnel Accountability Reports (PAR) PAR is used in a fireground response to ensure the safety of firefighters on scene. PAR requests are typically sent out from the incident commander every 20 minutes, and firefighters are required to acknowledge these requests. These are typically handled with voice calls, and incident commanders are required to notate those responses. This can be cumbersome and time consuming as situations escalate, or additional resources arrive. Automation of those responses helps incident commanders know that all firefighters are accounted for so that they can focus on ensuring the situation is brought to closure more quickly.
- Unit ID & Emergency Leveraging the P25 standard, the radio ID can be displayed within C&C, and the Incident Commander is notified immediately of any mayday or emergency button activation.

Unique features to the XL radio include the following:

- Radio Check This feature queries the status of the radio and its accessories without involving the firefighter as done with PAR. Radio Checks are sent more frequently than PARs to verify the radio is still operational and to monitor the overall status of the radio and its accessories.
- Dynamic Association This feature associates a specific user with a radio user ID. Since radios may be shared, the IC needs to know exactly who is using each radio and what role the user is playing in the incident. When the firefighter arrives on scene, he initiates the Dynamic Association feature which sends information on the user to the FGW so the IC can build a list of all the radios/users/roles involved in the incident.
- Trigger Alerts This allows the customer to set thresholds for key XL radio sensors such as LMR RF signal and battery level. If the thresholds are exceeded, the radio sends an alert to the FGW. Additional 3rd party equipment which can alert based on event conditions can be added to this feature.



Issued: 01/30/23

Catalyst Communications Technologies, Inc. | Incident Command Element

Incident Commander Element (ICE™) is a deployable communications tool that provides transportable radio communications, command, and control where fixed radio communications are weak or do not exist. This rugged, compact, and efficient solution provides information for fireground, emergency medical, special rescues, utility restoration, and other public safety and critical infrastructure incidents. Typically, these applications include incident command in geographies with poor radio communications, or in-building incidents – especially fire – where radio communications may be compromised.



ICE is specifically designed to work with L3Harris mobile radios and is especially well suited to the multiband Unity® XG-100M radio, providing Project 25 (P25) digital and conventional analog on VHF, UHF-L, UHF-H, and 700/800 MHz bands. The standard ICE product is offered with one to four mobile radios (the three-radio version is shown above). This provides interoperability between radios using different frequency bands or technologies. The product consists of a ruggedized laptop running the Catalyst software, the mounting brackets for the mobile radios, and DC power interface, all packaged in an easy-to-deploy travel case. Catalyst can provide the laptop computer and an AC power inverter for each ICE unit as an option. This can be operated in a stand-alone mode or linked back to an agency's trunked radio system or other radio channels as needed.

- Monitor and manage local talkaround communications, or operate in local repeat mode
- See a running list of radios that have placed calls with a time stamp, including emergency status
- Integrated call recorder to record on-scene voice traffic
- Patch local talkaround traffic to a trunked system
- Simple and intuitive functionality, with custom layouts to enhance communications and record keeping

ICE provides Support for Incident Commanders, providing communications between Portable and Mobile Subscriber Units on the Fire Ground that are programmed for the selected conventional frequencies. Dispatch console operators can monitor communications within the trunked radio system's coverage area from dispatch consoles on the system.



Issued: 01/30/23

MISSION CRITICAL ALLIANCE

Catalyst Communications Technologies, Inc. | Incident Command Element

E/C	Model No.	List Price \$	Description
V	CTL-ICE3ENC	45,345.00	ICE, 3 RADIO, W/CASE, LAPTOP, LOCAL REC
V	CTL-ICE3KIT	45,218.00	ICE, 3 RADIO, NO-CASE, LAPTOP, LOCAL REC
V	CTS-INSTALL	2,000.00	INSTALL, PER-DAY
V	CTS-TRAIN	1,500.00	TRAIN, PER-DAY
V	CTS-TRAVEL	1,500.00	TECHNICIAN-SUPPORT,TRAVEL,PER-DAY
V	CTS-EXPENSE	1,100.00	TRAVEL, BILLABLE-EXPENSE, PER-DAY
V	CTS-BM2YR	8,226.00	MAINTENANCE, BASIC, YEAR 1&2
V	CTS-BMNYR	5,141.00	MAINTENANCE, BASIC, ANNUAL, YRS 3+
V	CTS-PM2YR	18,852.00	MAINTENANCE, PREMIUM, YEAR 1&2
V	CTS-PMNYR	10,711.00	MAINTENANCE, PREMIUM, ANNUAL, YRS 3+



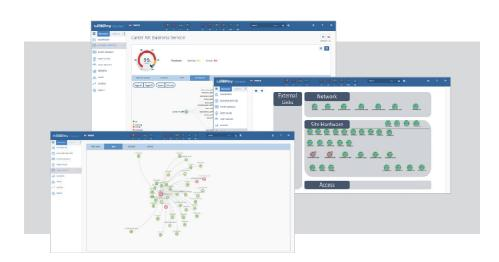
Centerity Systems, Inc. | Network Management Command Dashboard

Centerity is the supplier of the L3Harris Enterprise Network Manager (ENM) which is an all-in-one network management monitoring platform suited for the entire enterprise, including servers, operating systems, network applications, and more. It informs and alerts the users regarding the state of the network, applications, and hardware through a single web browser interface. The software resides on a Virtual Machine (VM) running Community ENTerprise Operating System (CENTOS). The VM resides on the L3Harris VIDA Application Server (VAS), typically located at the Network Switching Center (NSC) and utilizes VMware® that provides extensive server management tools and redundancy for managing the VIDA network.

- Enterprise network management built into VIDA
- Complete view into entire technology stack
- Extensible to any application, device, and system
- Automatically constructs dynamic and operational service views
- Real-time Service Level measurements
- Enhance protection of revenue, reputation, customers, and lives
- Integration with other third-party solutions including logging recorders, combiners, and microwave systems

Customizable Views

Monitor the entire VIDA network using intuitive, configurable maps and executive dashboards for realtime systemic intelligence.





Cradlepoint® | Enterprise Routing

Cradlepoint wireless edge solutions unlock the power of broadband (4G & 5G) to extend customer's Wide Area Networks (WAN) to provide boundless reach, nonstop reliability, and real-time agility needed to keep up with their business.

- Leverage mobile broadband networks to make business processes and workflows more agile
- Deploy FirstNet® certified mobile LTE/5G routing solutions covering customer's critical use cases
- Reduce high OPEX/CAPEX associated with wireline connectivity by leveraging ultra-fast Gigabit LTE and 5G
 Mobile connectivity failover and primary site connectivity
- Enable IOT uses cases (e.g., Video Surveillance, Industrial Automation, Robotics, etc.) as part of the customer's digital transformation
- NetCloud® Service/Manager and wireless edge routers unlock the power of LTE and 5G for efficiently managing remote work from anywhere
- Combine with L3Harris' Broadband Managed Services for simple and cost-effective carrier data subscriptions

Cradlepoint sells its routing hardware as a subscription service bundled with cloud-hosted NetCloud Service/Manager.

Contact System Solution Engineering (SSE) for additional bundles, features, and other configurations for this solution.



Issued: 01/30/23

Issued: 01/30/23

Drakontas | DragonForce - Agency-wide Critical Collaboration

The DragonForce application can help customers in both the emergency communication center as well as field users understand the full operational picture on scene, and enable fast decision making based on real-time information. While the focus of this offering is public safety, this application can be used in any situational awareness context, and could be useful for other market vertical customers that L3Harris serves.

Some of the key features of the DragonForce application are as follows.

- Annotations and Whiteboarding
- Photo/Video/File Sharing & Digital Forms
- Secure Group and Private Messaging
- UAV Streaming and Mobile Tactical Streaming
- Team Lists & Quick Feature Layers
- Real-time Personnel Tracking & Mapping (via StatusAware API)

DragonForce is the answer to customers looking for an easy-to-use application that can include all members of a team, unit, or agency to manage individual incidents, share information real time, and quickly bring closure to live situations.

E/C	Model No.	List Price \$	Description
VN	DRK-0100	5,335.00	DRAGONFORCE ANNUAL PKG,TRACK 100 USERS
VN	DRK-0500	23,335.00	DRAGONFORCE ANNUAL PKG,TRACK 500 USERS
VN	DRK-1000	40,000.00	DRAGONFORCE ANNUAL PKG,TRACK 1000 USERS
VN	DRK-2500	83,335.00	DRAGONFORCE ANNUAL PKG,TRACK 2500 USERS
VN	DRK-5000	133,335.00	DRAGONFORCE ANNUAL PKG,TRACK 5000 USERS
VN	DRS-SETUP	11,200.00	TRACKING PACKAGE, ONE-TIME SETUP FEE
VN	DRK-USERADD	170.00	DRAGONFORCE ANNUAL,ADD ON USER LICENSE
VN	DRS-USERSETUP	57.00	INDIVIDUAL USER, ONE-TIME SETUP FEE



Exacom®, Inc. | Voice & Data Logging Recorders

HindSight™ multimedia recorders address many of the challenges faced in mission critical communication environments and prepares you for where you are going – records telephony, radio calls, VoIP, RoIP, Text-to-911 (SMS), screen video, and more. Not only designed to meet specific needs for your organization and users; but also aligned with mission critical standards (NENA NG 9-1-1 & i3; APCO P25) and integrated with L3Harris' VIDA Core to record user location through StatusAware and to meet DoD level cybersecurity protections.

- Flexible platform allows organizations to share recorders without sharing data
- Never miss a recording with automatic backed up and real-time fault monitoring alerts
- Web application + industry-tested Dell® COTS hardware for efficient operations
- Powerful playback and management features put users in control to reduce search time
- Instant playback is built into the main software window, putting information at the user's fingertips in critical situations

Contact System Solution Engineering (SSE) for additional bundles, features, and other configurations for this solution.

E/C	Model No.	List Price \$	Description
V	EXM-LR-12TC	80,810.55	LOGGING RECORDER, P25, 12TC, 2SEAT
V	EXM-LR-24TC	90,818.55	LOGGING RECORDER, P25, 24TC, 2SEAT
V	EXM-LR-36TC	100,826.55	LOGGING RECORDER, P25, 36TC, 2SEAT
V	EXS-LR-9004071	5,903.19	SERVICE, SUMS SUPPORT, YRS 1-6
V	EXM-LR-9002242	19,995.00	FEATURE, AES/DES ENCRYPTION
V	EXM-LR-9002206	4,995.00	FEATURE, SIP INTEGRATION
V	EXM-LR-9002602	600.00	FEATURE, ADD P25 CHANNEL
V	EXM-LR-9002601	400.00	FEATURE, ADD VOIP CHANNEL
V	EXM-LR-9002412	695.00	FEATURE, ADD 1 CLIENT SEAT
V	EXM-LR-9002608	4,600.00	FEATURE, ADD 8 ANALOG CHANNELS
V	EXM-LR-9000512	6,995.00	FEATURE, ADD NAS BACKUP
V	EXS-LR-9004072	2,009.09	SERVICE, INSTALLATION, 1 DAY, ONSITE
V	EXS-LR-9004099	886.37	TRAINING, 1 DAY, ONSITE
V	EXS-LR-9004073	3,781.82	SERVICE, ADD EFF STAGING
V	EXS-LR-9002242-M	2,599.35	SERVICE, AES/DES ENCRPT, MAINT, YRS1-3
V	EXS-LR-9002206-M	649.35	SERVICE, SIP INTEGRATION, MAINT, YRS1-3
V	EXS-LR-9002602-M	78.00	SERVICE, ADD P25 CHNL, MAINT, YRS1-3
V	EXS-LR-9002601-M	52.00	SERVICE, ADD VOIP CHNL, MAINT, YRS1-3
V	EXS-LR-9002412-M	90.35	SERVICE, ADD 1 CLIENT SEAT, MAINT, YRS1-3
V	EXS-LR-9002608-M	598.00	SERVICE, ADD 8 ANALOG CHLS, MAINT, YRS1-3
V	EXS-LR-9000512-M	909.35	SERVICE, ADD NAS BACKUP, MAINT, YRS1-3



Issued: 01/30/23

Exacom®, Inc. | Voice & Data Logging Recorders

E/C	Model No.	List Price \$	Description
V	EXS-LR-12TC-MAINT4	6,921.86	SERVICE, ANNUAL MAINT SPPRT, 12TC, YR4
V	EXS-LR-12TC-MAINT5	6,921.86	SERVICE, ANNUAL MAINT SPPRT, 12TC, YR5
V	EXS-LR-12TC-MAINT6	6,921.86	SERVICE, ANNUAL MAINT SPPRT, 12TC, YR6
V	EXS-LR-24TC-MAINT4	7,857.86	SERVICE, ANNUAL MAINT SPPRT, 24TC, YR4
V	EXS-LR-24TC-MAINT5	7,857.86	SERVICE, ANNUAL MAINT SPPRT, 24TC, YR5
V	EXS-LR-24TC-MAINT6	7,857.86	SERVICE, ANNUAL MAINT SPPRT, 24TC, YR6
V	EXS-LR-36TC-MAINT4	8,793.86	SERVICE, ANNUAL MAINT SPPRT, 36TC, YRS4
V	EXS-LR-36TC-MAINT5	8,793.86	SERVICE, ANNUAL MAINT SPPRT, 36TC, YRS5
V	EXS-LR-36TC-MAINT6	8,793.86	SERVICE, ANNUAL MAINT SPPRT, 36TC, YRS6
V	EXS-LR-9002242-M4	2,599.35	SERVICE, AES/DES ENCRPT, MAINT, YR4
V	EXS-LR-9002242-M5	2,599.35	SERVICE, AES/DES ENCRPT, MAINT, YR5
V	EXS-LR-9002242-M6	2,599.35	SERVICE, AES/DES ENCRPT, MAINT, YR6
V	EXS-LR-9002206-M4	649.35	SERVICE, SIP INTEGRATION, MAINT, YR4
V	EXS-LR-9002206-M5	649.35	SERVICE, SIP INTEGRATION, MAINT, YR5
V	EXS-LR-9002206-M6	649.35	SERVICE, SIP INTEGRATION, MAINT, YR6
V	EXS-LR-9002602-M4	78.00	SERVICE, ADD P25 CHNL, MAINT, YR4
V	EXS-LR-9002602-M5	78.00	SERVICE, ADD P25 CHNL, MAINT, YR5
V	EXS-LR-9002602-M6	78.00	SERVICE, ADD P25 CHNL, MAINT, YR6
V	EXS-LR-9002601-M4	52.00	SERVICE, ADD VOIP CHNL, MAINT, YRS4
V	EXS-LR-9002601-M5	52.00	SERVICE, ADD VOIP CHNL, MAINT, YRS5
V	EXS-LR-9002601-M6	52.00	SERVICE, ADD VOIP CHNL, MAINT, YRS6
V	EXS-LR-9002412-M4	90.35	SERVICE, ADD 1 CLIENT SEAT, MAINT, YR4
V	EXS-LR-9002412-M5	90.35	SERVICE, ADD 1 CLIENT SEAT, MAINT, YR5
V	EXS-LR-9002412-M6	90.35	SERVICE, ADD 1 CLIENT SEAT, MAINT, YR6
V	EXS-LR-9002608-M4	598.00	SERVICE, ADD 8 ANALOG CHLS, MAINT, YR4
V	EXS-LR-9002608-M5	598.00	SERVICE, ADD 8 ANALOG CHLS, MAINT, YR5
V	EXS-LR-9002608-M6	598.00	SERVICE, ADD 8 ANALOG CHLS, MAINT, YR6
V	EXS-LR-9000512-M4	909.35	SERVICE, ADD NAS BACKUP, MAINT, YR4
V	EXS-LR-9000512-M5	909.35	SERVICE, ADD NAS BACKUP, MAINT, YR5
V	EXS-LR-9000512-M6	909.35	SERVICE, ADD NAS BACKUP, MAINT, YR6



FirstNet® Built with AT&T® | Public Safety Broadband Voice & Data Network

Built with AT&T, FirstNet is the nationwide public safety broadband network, services, and solutions dedicated to First Responders and those who support them: It is more than a network, including advanced services, applications, and purpose-built devices.

- Reliable, Highly secure, and Interoperable
- Bringing 21st century tools to public safety agencies and first responders

We are accountable to keeping your lines of communication open with dedicated mission critical solutions that will modernize public safety.

Contact your cognizant AT&T consultant to activate devices on FirstNet.



Issued: 01/30/23

GE® Power | Outage Management Systems & Routers

GE's ADMS Outage Management System moves beyond the traditional bounds of SCADA, DMS, and OMS and provides software for the safe and secure management and orchestration of the distribution grid. The GE ADMS solution delivers reliability, productivity, and efficiency through a modular architecture, adaptive algorithms, predictive analytics, and a brilliant user experience. To enhance the user experience, GE can integrate ADMS with L3Harris' VIDA Core to display user location through StatusAware on the Outage Mapping screens.

GE's MDS Orbit™ platform supports a diverse portfolio of industrial modems, routers, and gateways to extend wireless network coverage in various spectrum and geographic conditions. Orbit is GSMA eSIM compatible and supports redundant dual SIM multi-carrier auto-switching. The MDS Orbit platform offers industry-leading cyber security and electromagnetic pulse (EMP) compliance to protect critical networks from attack. The comprehensive security framework supports three unique facets of enterprise requirements: device, user, and network security. With optional FIPS-140-2 Level 2 validation, the MDS Orbit has been tested and formally validated by the US and Canadian governments.

- Private LTE in CBRS and Anterix[™] 900
- FirstNet Ready™
- Cellular Dual APN
- Automatic and Configurable Firmware Over the Air Upgrades
- EMP hardened per MIL-STD-461G, RS105



Intrado | Life & Safety

Intrado, formally West, delivers best-in-class public safety and critical event solutions that impact lives every day. The Life & Safety division handles the mission critical information used by agencies across the U.S. in a wide array of areas including:

- NG911
- GIS
- Call Handling
- Carrier Services
- Alarm & Security
- Emergency Data Broker

Contact System Solution Engineering (SSE) for additional bundles, features, and other configurations for this solution.



Issued: 01/30/23

Issued: 01/30/23

Page 14.1-15

MISSION CRITICAL ALLIANCE

Live Earth® | Data Visualization Platform

Overcome information overload with L3Harris' Situational Awareness Mapping, the newest offering within the L3Harris portfolio of command and control solutions. Every day, dispatchers face a tsunami of data points in support of a growing number of calls for assistance. Sifting through volumes of information to find actionable intelligence can be overwhelmingly complex. Situational Awareness Mapping answers the challenge by accessing, aggregating, and transmitting secure, data-rich information layers to dispatch systems. Dispatchers have a clear view of the complete operational picture, displayed in an easy-to-use and easy-on-the-eyes intuitive interface.

- Focus on critical points of need with the unique ability to filter maps by agency and areas of operation
- Coordinate more effective, efficient responses for multiple dispatchers to simultaneously manage multiple incidents
- Analyze incident response with event and video synchronization and playback for forensic review
- Powered by Live Earth's cloud-based data visualization platform delivering real-time feeds.

For more details on this solution, please see section 11.



MCMtech | Asset Management

Track and manage every aspect of your radio system. This solution is the most flexible and scalable asset management solution in the industry. Purpose-built for the communications industry including radio-centric features to manage IDs, aliases, personalities, firmware versions, and more. This solution eliminates the need for paperwork, disparate spreadsheets or homegrown databases that are not getting the job done. Keep the L3Harris Unified Administration (UAS) database on SR10A.7 systems and later synchronize with your Asset tracking solution.

- Increase accountability for equipment and inventory tracking
- Reduce the risk of loss and be prepared for annual audits
- Assign assets to user agencies, locations, sites, individuals, vehicles & more
- Efficiently capture the historical movement of equipment as it changes ownership or physical location
- Manage configuration details for complex assets
- Optimize equipment maintenance and reduce downtime
- Capture the true cost of doing business by tracking consumable inventory expenditure & labor efforts

Contact System Solution Engineering (SSE) for additional bundles, features, and other configurations for this solution.

E/C	Model No.	List Price \$	Description
VN	MCM-CAXSB-AS	5,794.00	COMMASSET XS BUNDLE, ANNUAL SUBSCRIPTION
VN	MCM-CAXSB-PS	15,873.00	COMMASSET XS BUNDLE, PROF SERVICES
VN	MCM-CASB-AS	12,698.00	COMMASSET SMALL BUNDLE, ANNUAL SUBSC
VN	MCM-CASB-PS	33,333.00	COMMASSET SMALL BUNDLE, PROF SERVICES
VN	MCM-CAMB-AS	23,810.00	COMMASSET MEDIUM BUNDLE, ANNUAL SUBSC
VN	MCM-CAMB-PS	51,587.00	COMMASSET MEDIUM BUNDLE, PROF SERVICES
VN	MCM-CALB-AS	42,063.00	COMMASSET LARGE BUNDLE, ANNUAL SUBSC
VN	MCM-CALB-PS	63,492.00	COMMASSET LARGE BUNDLE, PROF SERVICES
VN	MCM-CSXSB-AS	8,730.00	COMMSHOP XS BUNDLE, ANNUAL SUBSCRIPTION
VN	MCM-CSXSB-PS	21,429.00	COMMSHOP XS BUNDLE, PROF SERVICES
VN	MCM-CSSB-AS	19,841.00	COMMSHOP SMALL BUNDLE, ANNUAL SUBSC
VN	MCM-CSSB-PS	44,444.00	COMMSHOP SMALL BUNDLE, PROF SERVICES
VN	MCM-CSMB-AS	39,316.00	COMMSHOP MEDIUM BUNDLE, ANNUAL SUBSC
VN	MCM-CSMB-PS	79,365.00	COMMSHOP MEDIUM BUNDLE, PROF SERVICES
VN	MCM-CSLB-AS	68,376.00	COMMSHOP LARGE BUNDLE, ANNUAL SUBSC
VN	MCM-CSLB-PS	103,175.00	COMMSHOP LARGE BUNDLE, PROF SERVICES
VN	MCM-L3H-XSB	3,968.00	XS BUNDLE – UAS INTEG, ANNUAL SUBSC
VN	MCM-L3H-SB	5,556.00	SMALL BUNDLE – UAS INTEG, ANNUAL SUBSC
VN	MCM-L3H-MB	7,937.00	MEDIUM BUNDLE – UAS INTEG, ANNUAL SUBSC
VN	MCM-L3H-LB	11,905.00	LARGE BUNDLE – UAS INTEG, ANNUAL SUBSC
VN	MCM-L3H-PS	5,833.00	UAS INTEG, PROF SERVICES



Issued: 01/30/23

Mutualink | True Interoperability®

The Mutualink solution can share radio, voice, video, and data for cross-agency collaboration. Customers can connect with partner agencies in real-time using an intuitive incident-based platform. The Mutualink solution goes beyond providing just LMR to LMR, or LMR to LTE interoperability, but also provides real-time video sharing as well as geospatial information and data sharing capabilities.

The biggest advantage of the Mutualink IRAPP network is the incident-based configuration. Once connected, customers can "turn on" interoperability by adding different resources to the incident. When the situation is resolved, those interoperability assets are turned off, thereby not impacting the normal day-to-day operations of each agency that is connected. Collaboration is just a mouse click away to provide communications in both remote and urban environments, with resources available on an ad-hoc basis.

- P25 AMBE+ Vocoder (automatic)
- P25 Caller ID
- Emergency Call (Group Emergency with cancel)
- Group Calls
- P25 to/from MCPTT
- P25 to/from P25 (Phase 1 and Phase 2)
- P25 to/from Mutualink Native Client

By leveraging the L3Harris ISSI in a hosted environment, agencies can connect to other entities without the need to setup and maintain costly individual connections. Connect to the subscription-based hosted service and get access to regional interoperability with the incident-based capabilities of the Mutualink IRAPP network, and all P25 system users can benefit from ad-hoc interoperability when they need it most.



Issued: 01/30/23 All prices and products are subject to change without notice.

MISSION CRITICAL ALLIANCE

RealWear, Inc. | Wearable Android™ Tablet

The RealWear HMT-1 (and the Intrinsically Safe version HMT-1Z1) provides the foundation for Connected Worker programs. A fully rugged head-mounted device, it can be Wi-Fi® tethered to the XL-Series Portables utilizing Broadband Services to connect the field worker to valuable information. The high-resolution microdisplay fits just below the wearer's line of sight and views like a 7-inch tablet. It is an industrial dashboard: there when you need it and out of your way when you do not. The HMT-1 & HMT-1Z1 work with powerful software applications (such as Microsoft Teams®) in four core categories, each optimized for completely handsfree voice control:

- Remote Mentoring Enabling workers in the field to get assistance from experienced technicians
- Document Navigation Using reference documents with eyes forward and hands free improves productivity and safety
- Digital Workflow Providing visual instructions, checklists, data entry, and visual documentation of completed steps
- Data Visualization Providing operators the real-time data they need when operating, inspecting, or maintaining equipment

That means no scrolling, swiping, or tapping – just simple voice commands. Use it for remote mentor video calling, document navigation, guided workflow, mobile forms, and industrial IoT data visualization.



Samsung | Android™ Devices for Public Safety

The Samsung Galaxy XCover Pro is a new breed of <u>rugged</u>, <u>field-ready smartphone</u>. Combining the slim design and powerful feature set of its consumer smartphones with a durable build engineered for field use, Samsung's Galaxy XCover Pro lets customers get more done without the sacrifice. Samsung and L3Harris have engineered the XCover Pro and BeOn® combination to perform in the manner P25 customers expect and deserve.

- Military-grade design Certified MIL-STD-810G and IP68 rated, it survived 30 minutes of submersion in 5 feet of water and is impervious to dust and dirt
- **BeOn Push-to-Talk** The XCover Pro's large programmable PTT button can be configured to activate two-way or group conversations
- Secure, compliant, and customizable Business data is secured by the built-in, defense-grade Samsung Knox® platform and advanced biometric authentication capabilities
- Field replaceable battery The Galaxy XCover Pro has a fast-charging battery that is rated for 14 hours and is easy to replace in the field
- **Versatile hi-res cameras** For field workers performing inspections or troubleshooting onsite issues, a picture speaks a thousand words

E/C	Model No.	List Price \$	Description
V	SMG-SM-G715UZKDXAA	693.00	DEVICE, XCOVER-PRO-SMARTPHONE, 64GB, BLACK
V	SMG-SM-T570NZKAN20	677.00	DEVICE, GALAXY-TAB-ACTIVE3, 64GB, WIFI, BLK
V	SMG-SM-T570NZKEN20	704.00	DEVICE, GALAXY-TAB-ACTIVE3, 128GB, WIFI, BLK
V	SMG-SM-T577UZKDN14	815.00	DEVICE, GALAXY-TAB-ACTIVE3, 64GB, LTE, BLK
V	SMG-SM-T577UZKGN14	842.00	DEVICE, GALAXY-TAB-ACTIVE3, 128GB, LTE, BLK



Tyler Technologies | Next Generation Computer-Aided Dispatch

Tyler Technologies offers a robust Next Gen CAD 911 System for the best in managing dispatching protocol. The CAD 911 system enhances response times and can handle single or multi-jurisdictional dispatching activities for law enforcement, fire, and EMS. Call-takers and dispatchers have rapid access to data, powerful mapping capabilities, and the ability to make global changes within seconds, resulting in the best response possible.

- Geo-verified address capabilities
- Continuously updated estimated time of arrival (ETA) data
- Automatic vehicle location (AVL) and proximity dispatching capabilities
- System modifications applied in seconds
- Unlimited fire response capabilities, recommendations
- Easily accessible, managed, and shared data

Not only designed to meet specific needs for your organization and users but specifically aligned with mission critical standards (NENA NG 9-1-1 & i3; APCO P25) and integrated with L3Harris' VIDA Core, Tyler Next Gen CAD can display user location through the StatusAware API, dispatch radio users through the Symphony API as well as meet DoD level cybersecurity protections.

Contact System Solution Engineering (SSE) for additional bundles, features, and other configurations for this solution.



Issued: 01/30/23

Unication USA, Inc. | P25 Voice Paging

Keep volunteer fire agencies informed with ruggedized pagers that can monitor dispatch instructions to fire agencies. Historically, volunteers were limited to analog operation, with dedicated infrastructure to support analog conventional voice operation. The Unication pagers come equipped with both analog and P25 digital operation. The pagers support P25 trunked operation in Phase 1 and Phase 2, as well as P25 conventional operation and are available in a variety of frequency bands including single-band and multi-band operation across all LMR bands (VHF, UHF, and 700/800 MHz).

- Accommodate multiple P25 trunked and conventional systems
- Support up to 26 control channels per trunked system
- IP67 Rating is waterproof and dustproof
- Submersible up to 3 feet for 30 minutes
- Rugged housing and high impact resistant color screen
- 2-year standard warranty

These pagers allow volunteers to operate on the same system as career fire users operating on conventional and trunked LMR radios.

E/C	Model No.	List Price \$	Description
V	UNC-G2VHF	675.00	PAGER, G2, P25, 136-174MHZ
V	UNC-G2UHFB	675.00	PAGER, G2, P25, 380-450MHZ
V	UNC-G2UHFC	675.00	PAGER, G2, P25, 400-470MHZ
V	UNC-G2UHFD	675.00	PAGER, G2, P25, 450-512MHZ
V	UNC-G3VUB	775.00	PAGER, G3, P25, VHF/UHF (380-450MHZ)
V	UNC-G3VUC	775.00	PAGER, G3, P25, VHF/UHF (400-470MHZ)
V	UNC-G3VUD	775.00	PAGER, G3, P25, VHF/UHF (450-520MHZ)
V	UNC-G4VP	675.00	PAGER, G4, P25, 700-800MHZ
V	UNC-G5VHF	775.00	PAGER, G5, P25, VHF/700-800MHZ
V	UNC-G5UHFB	775.00	PAGER, G5, P25, UHF (380-450)/700-800MHZ
V	UNC-G5UHFC	775.00	PAGER, G5, P25, UHF (400-470)/700-800MHZ
V	UNC-G5UHFD	775.00	PAGER, G5, P25, UHF (450-520)/700-800MHZ
V	UNC-GS999CA-SXXXEN	168.00	CHARGER, AMPLIFIED, INCL. ANNT, PWRSPL, G2-G5
V	UNC-GS9XBRC-SXXXEN	105.00	CHARGER, DESKTOP, G2-G5
V	UNC-2811923-AMP	10.95	CONNECTOR BLOCK, CHARGER AMP, G2-G5
V	UNC-CP-1050-ND	8.95	CONNECTOR, CHARGER AMP, DIN, G2-G5
V	UNC-T69SWLS1072MR	25.95	CABLE, USB, REPLACEMENT, CHARGE/PROG, G2-G5
V	UNC-T69GME10C0502F	R 30.95	POWER ADAPTER, REPLACEMENT, G2-G5
V	UNC-T65G428001R	32.00	BATTERY, LI-IO, REPLACEMENT, G2-G5
V	UNC-EXTWARRANTY	151.00	WARRANTY, EXTENDED, G2-G5, YRS 3-5



Unication USA, Inc. | P25 Voice Paging

E/C	Model No.	List Price \$	Description
V	UNC-GSANVBXS35XX0	1 26.00	ANTENNA, REPLACEMENT, G2, VHF
V	UNC-GSANUBXX35XX0	26.00	ANTENNA, REPLACEMENT, G2/G3, UHF (380-450)
V	UNC-GSANUCXX35XXC	26.00	ANTENNA, REPLACEMENT, G2/G3, UHF (400-470)
V	UNC-GSANUDXX35XX0	26.00	ANTENNA, REPLACEMENT, G2/G3, UHF (450-520)
V	UNC-GSANSXXXXXXX	1 17.00	ANTENNA, REPLACEMENT, G4/G5, 700-800MHz
V	UNC-LG-G4-HNP	47.00	CASE, NYLON, W/SWIVEL CLIP
V	UNC-LG-G4-HLP	77.00	CASE, LEATHER, W/SWIVEL CLIP
V	UNC-LG-G4-HNLP	47.00	CASE, NYLON, BELTLOOP
V	UNC-LG-G4-HLLP	77.00	CASE, LEATHER, BELTLOOP

EXPORT CONTROL NOTE: Our products may require a validated Export License issued by the Department of Commerce prior to exporting from the United States.



Issued: 01/30/23

MISSION CRITICAL ALLIANCE

Zetron, Inc. | Dispatching & Alerting Platforms

Zetron provides technology solutions that optimize integrated communications. Solutions such as interoperable gateways, dispatch consoles, Fire Station Alerting, and other applications deliver quick, efficient, reliable, and integrated communications to emergency response and field operations teams.

Contact System Solution Engineering (SSE) for additional bundles, features, and other configurations for this solution.

For more details on the Zetron Pathway+ Analog Radio Gateway solution, please see catalog section 8.



This page intentionally blank



VENDOR PRODUCTS

Product Code: 77

All Vehicular Repeater orders must be placed through the Product Configurator. The following is for information only.

E/C	Model No.	List Price \$	Description
Vehicul	ar Repeaters (Conve	ntional)*	
V	PY-SVR-2008WS	1,905.00	MOBILE, VEHICULAR REPEATER, SINGLE TRANSCEIVER, 851-870 MHZ, 25 KHZ
V	PY-SVR-2008ND	1,905.00	MOBILE, VEHICULAR REPEATER, DUAL TRANSCEIVER 851-870 MHZ, 12.5 KHZ
V	PY-SVR-2008NS	1905.00	MOBILE, VEHICULAR REPEATER, SINGLE TRANSCEIVER, 851-870 MHZ, 12.5 KHZ
V	PY-SVR-200HND	1,695.00	MOBILE, VEHICULAR REPEATER, DUAL TRANSCEIVER, 150-174 MHZ, 12.5-KHZ
V	PY-SVR-200HNS	1,695.00	MOBILE, VEHICULAR REPEATER, SINGLE TRANSCEIVER, 150-174 MHZ, 12.5 KHZ
V V	PY-FY-1 PY-SXA1204414/1	180.00 60.00	CABLE, PROGRAMMING, VEHICULAR REPEATER BRACKET, CABLE SUPPORT, DUAL TRANSCEIVER

^{*}For use with M7100 $^{\mbox{\tiny IP}}$, Jaguar 725M, and Orion mobiles.

Miscellaneous Equipment

S	A06-0051-001	399.00	SPEAKER MIC, V2 RSM 500F, XL CONNECT
S	A06-0052-001	230.00	SPEAKER MIC, REVO NC2, 3.5MM JACK
S	A06-0052-002	65.00	EARPHONE, LAPEL MICROPHONE, 3.5MM PLUG
S	1325010107	90.00	CIRCUIT BREAKER, 1 AMP
S	19B801454P19	50.00	CABLE, COAX, 23 IN, N(M)/BNC(M)
V	AM-017465-001	7,640.00	AMPLIFIER, TOWER TOP, 792-824 MHZ, 14 DB
V	AN-013386-001	1,113.00	ANTENNA, DISH, 2 FT, 26.6 DBI, TYPE N
V	CA-014984-000025	72.00	CABLE, POWER, 2 PIN, SEALED, 25 FT
V	CA-015223-025	77.00	CABLE, CAT5E, OUTDR, SHIELDED W/DRAIN, 25 FT
V	CA-018344-001	3.45	CABLE, CELLFLEX, 7/8 IN (PER FT)
V	CN-018354-007	35.00	CONNECTOR, N(F),7/8 IN COAX
V	KT-018357-001	35.00	KIT, GROUNDING FOR 7/8 IN COAXIAL, 60 IN
V	KT-018357-002	20.00	GROUNDING FOR 1/2 IN COAXIAL
S	1738607-1	29.00	KIT, PLUG, SOLID WIRE
V	PT-016508-001	90.00	SURGE PROTECTOR, COAX, TYPE N, 4.9 GHZ
V	PT-016508-003	265.00	SURGE PROTECTOR, CAT5E, RJ45, DATA
V	PT-016508-004	272.00	SURGE PROTECTOR, DC, WIRE, 27 VDC
S	G50-0024-005	80.00	LGHTNG PROTECTR 50 OHM N(F) TO N(M) 375W
S	REC098M	20.00	ADAPTER, DB9 MALE TO RJ45
VM	SV-CG1K-DC	5,590.00	MULTICOUPLER, 700/800 MHZ, 9 MHZ FILTER, DC
VN	CM-027501-304	1,015.00	MODULE, CISCO WIC-1DSU-T1-V2
VN	CM-027501-309	170.00	CABLE, CAB-HD8-ASYNC
VN	VSCR08	7,000.80	ROUTER, CISCO, 2911, DC, IPBASE, W/ETHER SWTCH
V	CN-009256	45.00	CONNECTOR, NF, 7/8 IN. COAX, O-RING SEALING
S	W90-0100-011	100.00	CABLE ASSY, SURE FLEX N MALE-N MALE 6FT
S	CM-027501-316	1,900.00	1PORT 3RDGEN ML TFLEX TRNK VOICE/WAN CARD



Product Code: 77

|--|

Base Station Antennas and Accessories

Standard mounting hardware is included as described in the manufacturers' catalogs. Consult the catalogs for complete descriptions and current product specifications. Specify operating frequency for all Base Station Antennas.

Power/Fiber Optic Cables

Andrew

V MAIROS0002-00350 3,065.00 CABLE, POWER/FIBER OPTIC, 350 FT

Unassembled Cable and Connectors (For Field Assembly)

Heliax coaxial for domestic orders is shipped on disposable (non-deposit or returnable (deposit required)) wooden reels.

Andrew

V	F1PNM-H	25.00	CONNECTOR, N MALE WITH HEX
V	7779	85.00	CONNECTOR, N MALE FOR LDF5-50A, L5NM
108-174	MHz Antennas		
Andrew			
V	7567	595.00	ANTENNA, 150-160 MHZ, OMNI, 6 DB, DB224-A
V	DB230-J	240.00	ANTENNA, YAGI, CUT, 7 DB (NLA)
V	DB222-A	300.00	ANTENNA, 150-158 MHZ, OMNI, 3 DB
406-512	MHz Antennas		
Andrew			
V	DB436-C	235.00	ANTENNA, 450-470 MHZ, YAGI, 10 DB
V	7615	850.00	ANTENNA, 450-470 MHZ, OMNI, 9.2 DB, DB420-B
DBSpectr	a		
V	AN-016803-001	2,275.00	ANTENNA, 400-436 MHZ, 6 DB GAIN, OMNI, DS4A06F36U-N
806-960	MHz Antennas		
DBSpectr	a		
V	AN-016804-001	1,875.00	ANTENNA, 806-869 MHZ, 10 DB GAIN, OMNI, DS8A10F36U-N
V	AN-016805-001	2,500.00	ANTENNA, 806-869 MHZ, 12 DB GAIN, OMNI, DS8A12F36U-N
Antenna M	Mounting Hardware		
Andrew			
V	7699	500.00	KIT, ANTENNA SIDE MOUNT, ASPR614



Product Code: 77

Issued: 09/29/22

E/C	Model No.	List Price \$	Description

Base Station Antennas and Accessories

Standard mounting hardware is included as described in the manufacturers' catalogs. Consult the catalogs for complete descriptions and current product specifications. Specify operating frequency for all Base Station Antennas.

Transmitter Combiner

Comb	ilent
------	-------

VN	AS-CB2H	8,525.00	COMBINER, TX, 2-4 CH, 700 MHZ, AC, 150 KHZ
VN	AS-CB2I	13,025.00	COMBINER, TX, 5-6 CH, 700 MHZ, AC, 150 KHZ
VN	AS-CB2J	15,800.00	COMBINER, TX, 7-8 CH, 700 MHZ, AC, 150 KHZ
VN	AS-CB2K	7,950.00	COMBINER, TX, 2-4 CH, 800 MHZ, AC, 150 KHZ
VN	AS-CB2L	12,125.00	COMBINER, TX, 5-6 CH, 800 MHZ, AC, 150 KHZ
VN	AS-CB2M	14,700.00	COMBINER, TX, 7-8 CH, 800 MHZ, AC, 150 KHZ
S	A33-0012-001	7,256.00	COM, 851-869, 4 CH, 7/16-DIN, 250 KHZ, DPM, AC
S	A33-0012-002	3,817.60	COM, 851-869 MHZ, 2 CH-EXP, 7/16-DIN, 250 KHZ
S	A33-0012-003	6,217.60	COM, 851-869 MHZ, 4 CH-EXP, 7/16-DIN, 250 KHZ
S	A33-0012-004	7,785.60	COM, 763-776, 4 CH, 7/16-DIN, 250 KHZ, DPM, AC
S	A33-0012-005	6,652.80	COM, 763-776 MHZ, 4 CH-EXP, 7/16-DIN, 250 KHZ
S	A33-0012-006	4,126.40	COM, 763-776 MHZ, 2 CH-EXP, 7/16-DIN,250 KHZ
S	A33-0012-007	7,785.60	COM, 763-776, 4 CH, 7/16-DIN, 250 KHZ, DPM, AC
S	A33-0012-008	7,785.60	COM, 763-776, 4 CH, 7/16-DIN, 150 KHZ, DPM, DC
S	A33-0012-009	7,256.00	COM, 851-869, 4 CH, 7/16-DIN, 150 KHZ, DPM, DC
S	A33-0012-010	7,256.00	COM, 851-869, 4 CH, 7/16-DIN, 250 KHZ, DPM, DC

Filters

Combilent

V	A33-1009-005	2,680.00	FILTER, TX, 935-941 MHZ, COMPOSITE, DPM, DC
V	A33-1009-006	2,680.00	FILTER, TX, 935-941 MHZ, COMPOSITE, DPM, AC

Power Monitors

Combilent

COIIID	iteiit		
S	A33-1016-001	2,660.00	PWRMON, SELECTIVE, 150-174 MHZ, 7/16-DIN, AC
S	A33-1016-002	2,660.00	PWRMON, SELECTIVE, 380-400 MHZ, 7/16-DIN, AC
S	A33-1016-003	2,660.00	PWRMON, SELECTIVE, 403-440 MHZ, 7/16-DIN, AC
S	A33-1016-004	2,660.00	PWRMON, SELECTIVE, 440-470 MHZ, 7/16-DIN, AC
S	A33-1016-005	2,660.00	PWRMON, SELEC, 763-775 & 851-869, 7/16-DIN, AC
S	A33-1016-006	2,660.00	PWRMON, SELECTIVE, 935-941 MHZ, 7/16-DIN, AC
S	A33-1016-007	2,660.00	PWRMON, SELECTIVE, 150-174 MHZ, 7/16-DIN, DC
S	A33-1016-008	2,660.00	PWRMON, SELECTIVE, 440-470 MHZ, 7/16-DIN, DC
S	A33-1016-009	2,660.00	PWRMON, SELEC, 763-775 & 851-869, 7/16-DIN, DC
S	A33-1016-010	1,920.00	PWRMON, SELECTIVE, 935-941 MHZ, 7/16-DIN, DC
S	A33-1016-011	2,660.00	PWRMON, SELECTIVE, 380-400 MHZ, 7/16-DIN, DC
S	A33-1016-012	2,660.00	PWRMON, SELECTIVE, 403-440 MHZ, 7/16-DIN, DC



Description

List Price \$

VENDOR PRODUCTS

Model No.

Product Code: 77

E/C

L/C	Model No.	List i lice ψ	Description
Base St	tation Antennas and	Accessories	
Duplex	ers and Cavities		
Consult	vendor catalog for c	omplete descript	ions and current specifications. When ordering, specify exact
operati	ng frequency for each	n duplexer or cav	ity.
Sinclair	r Technologies	•	
	_		
V	A33-1011-002	2,110.00	DUPLEXER 4 CAV 148-174 MHZ
V	G27-0022-001	985.00	DUPLEXER 4 CAV 380-406 MHZ
V	G27-0022-002	1,560.00	DUPLEXER 6 CAV 406-420 MHZ
V	G27-0022-003	1,560.00	DUPLEXER 6 CAV 450-470 MHZ
V	G27-0022-004	1,560.00	DUPLEXER 6 CAV 420-450 MHZ
V	G27-0022-005	1,560.00	DUPLEXER 6 CAV 470-512 MHZ
Presele	ectors		
Sinclair	r Technologies		
V	A33-1012-001	2,455.00	RX PRESELECTOR 1 MHZ BW 130-150 MHZ
V	A33-1012-002	2,455.00	RX PRESELECTOR 1 MHZ BW 150-174 MHZ
V	A33-1022-001	2,305.00	RX PRESELECTOR 2MHZ BW 450-470 MHZ
V	A33-1022-002	2,305.00	RX PRESELECTOR 2MHZ BW 470-512 MHZ
V	A33-1022-003	2,825.00	RX PRESELECTOR 4MHZ BW 450-470 MHZ
V	A33-1022-004	2,825.00	RX PRESELECTOR 5MHZ BW 380-430 MHZ
V	A33-1013-001	1,490.00	TX PRESELECTOR 2 MHZ BW 138-155 MHZ
V	A33-1013-002	1,490.00	TX PRESELECTOR 2 MHZ BW 155-174 MHZ
V	A33-1023-001	875.00	TX OR RX PRESELECTOR 1MHZ BW 406-450 MHZ
V	A33-1023-002	875.00	TX OR RX PRESELECTOR 2MHZ BW 406-450 MHZ
V	A33-1023-003	875.00	TX OR RX PRESELECTOR 3MHZ BW 406-440 MHZ
V	A33-1023-004	875.00	TX OR RX PRESELECTOR 4MHZ BW 406-450 MHZ
V	A33-1023-005	875.00	TX OR RX PRESELECTOR 1MHZ BW 450-512 MHZ
V	A33-1023-006	875.00	TX OR RX PRESELECTOR 2MHZ BW 450-512 MHZ
V	A33-1023-007	875.00	TX OR RX PRESELECTOR 3MHZ BW 440-480 MHZ
V	A33-1023-008	875.00	TX OR RX PRESELECTOR 4MHZ BW 450-512 MHZ
V	A33-1023-009	875.00	TX OR RX PRESELECTOR 5MHZ BW 450-512 MHZ
V	A33-1023-010	875.00	TX OR RX PRESELECTOR 3MHZ BW 480-512 MHZ
Transm	nitter Combiners		
Sinclair	r Technologies		
V	A33-1014-002	5,140.00	TX COMBINER 2CH NF 132-174 MHZ
V	A33-1014-002	7,865.00	TX COMBINER 3CH NF 132-174 MHZ
V	A33-1014-004	9,090.00	TX COMBINER 4CH NF 132-174 MHZ
V	A33-1014-004	13,191.00	TX COMBINER 5CH NF 132-174 MHZ
v	7.00 1014 000	10,171.00	TA COLIDINE NOTINE TOE TATELLE



VENDOR PRODUCTS

E/C	Model No.	List Price \$	Description	
Base St	ation Antennas and	l Accessories		
Antenna	as			
	Technologies			
V	E75-4006-002	3,195.00	ANTENNA 5DBD OMNI 138-158 MHZ 0DNTLT	
V	E75-4006-002	3,195.00	ANTENNA 5DBD OMNI 138-138 MHZ ODNTLT	
V	E75-4006-003	3,195.00	ANTENNA 5DBD OMNI 156-174 MHZ ODNTLT	
V	E75-4006-005	1,610.00	ANTENNA 4DBD OMNI 380-430 MHZ ODNTLT	
V	E75-4006-505	1,570.00	ANTENNA, 4DBD, HD, LOW PIM, PIP-RTD, 380-430	1
•	270 1000 000	_,070.00	Requires 2 clamps each per unit	'
V	Z95-0052-001	170.00	CLAMP 147 ASSEMBLY	- 1
V	E75-4006-006	1,610.00	ANTENNA 4DBD OMNI 403-470 MHZ 0DNTLT	'
V	E75-4006-007	1,610.00	ANTENNA 4DBD OMNI 450-512 MHZ 0DNTLT	
V	E75-4006-008	4,300.00	ANTENNA 9DBD OMNI 380-430 MHZ 0DNTLT	
V	E75-4006-009	4,300.00	ANTENNA 9DBD OMNI 403-470 MHZ 0DNTLT	
V	E75-4006-010	4,300.00	ANTENNA 9DBD OMNI 450-512 MHZ 0DNTLT	
V	E75-4006-102	1,040.00	ANTENNA 1.5DBD 138-174 MHZ BIDIR ODNTLT	
V	E75-4006-202	2,180.00	ANTENNA 4.5DBD 138-174 MHZ BIDIR ODNTLT	
V	E75-4006-302	4,465.00	ANTENNA 7DBD 138-174 MHZ BIDIR ODNTLT	
V	E75-4006-402	6,670.00	ANTENNA 9.5DB 138-174 MHZ BIDIR ODNTLT	
V	E75-4006-011	1,960.00	ANTENNA 7DBD BIDIR 370-430 MHZ 0DNTLT	
V	E75-4006-012	1,960.00	ANTENNA 7.5DBD BIDIR 370-430 MHZ 0DNTLT	
V	E75-4006-013	1,960.00	ANTENNA 7DBD BIDIR 406-470 MHZ 0DNTLT	
V	E75-4006-014	1,960.00	ANTENNA 7.5DBD BIDIR 406-470 MHZ 0DNTLT	
V	E75-4006-015	1,960.00	ANTENNA 7DBD BIDIR 450-512 MHZ 0DNTLT	
V	E75-4006-016	1,960.00	ANTENNA 7.5DBD BIDIR 450-512 MHZ ODNTLT	
V	E75-4006-104	1,040.00	ANTENNA 2DBD OFFSET 138-174 MHZ 0DNTLT	
V	E75-4006-204	4,465.00	ANTENNA 5DBD OFFSET 138-174 MHZ 0DNTLT	
V	E75-4006-304	4,465.00	ANTENNA 7.5DB OFFSET 138-174 MHZ ODNTLT	
V	E75-4006-404	6,670.00	ANTENNA 10DB OFFSET 138-174 MHZ 0DNTLT	
	a Multicouplers Technologies			
V	A33-1015-001	3,070.00	MULTICOUPLER 8PORT BNC 132-174 MHZ	
V	A33-1015-001	3,465.00	MULTICOUPLER 16PORT BNC 132-174 MHZ	
V	A33-1013-002	3,070.00	MULTICOUPLER 8PORT BNC 380-512 MHZ	
V	A33-1021-002	3,915.00	MULTICOUPLER 16PORT BNC 380-512 MHZ	



Product Code: 77

E/C	Model No.	List Price \$	Description

Duplexers and Cavities

Consult vendor catalog for complete descriptions and current specifications. When ordering, specify exact operating frequency for each duplexer or cavity. All 7000 series options on this page are drop shipped for field installation only. Installation Kits are not included.

DBSI	oectra
------	--------

V .	7658	2,580.00	DUPLEXER, 148-174 MHZ, 4 CAVITIES, DB4059				
Transmitt	Transmitter Combiner						
DBSpectra							
S	A33-0001-023	26,100.00	COMBINER, TX, 800 MHZ, 12 CH. DIN				
S	A33-0001-022	23,925.00	COMBINER, TX, 800 MHZ, 11 CH. DIN				
S	A33-0001-021	21,750.00	COMBINER, TX, 800 MHZ, 10 CH. DIN				
S	A33-0001-020	19,575.00	COMBINER, TX, 800 MHZ, 9 CH. DIN				
S	A33-0001-019	17,400.00	COMBINER, TX, 800 MHZ, 8 CH. DIN				
S	A33-0001-018	15,225.00	COMBINER, TX, 800 MHZ, 7 CH. DIN				
S	A33-0001-017	13,050.00	COMBINER, TX, 800 MHZ, 6 CH. DIN				
S	A33-0001-016	10,875.00	COMBINER, TX, 800 MHZ, 5 CH. DIN				
S	A33-0001-015	9,700.00	COMBINER, TX, 800 MHZ, 4 CH. DIN				
S	A33-0001-014	6,525.00	COMBINER, TX, 800 MHZ, 3 CH. DIN				
S	A33-0001-013	4,350.00	COMBINER, TX, 800 MHZ, 2 CH. DIN				
S	A33-0001-012	26,100.00	COMBINER, TX, 700 MHZ, 12 CH. DIN				
S	A33-0001-011	23,925.00	COMBINER, TX, 700 MHZ, 11 CH. DIN				
S	A33-0001-010	21,750.00	COMBINER, TX, 700 MHZ, 10 CH. DIN				
S	A33-0001-009	19,575.00	COMBINER, TX, 700 MHZ, 9 CH. DIN				
S	A33-0001-008	17,400.00	COMBINER, TX, 700 MHZ, 8 CH. DIN				
S	A33-0001-007	15,225.00	COMBINER, TX, 700 MHZ, 7 CH. DIN				
S	A33-0001-006	13,050.00	COMBINER, TX, 700 MHZ, 6 CH. DIN				
S	A33-0001-005	10,875.00	COMBINER, TX, 700 MHZ, 5 CH. DIN				
S	A33-0001-004	9,700.00	COMBINER, TX, 700 MHZ, 4 CH. DIN				
S	A33-0001-003	6,525.00	COMBINER, TX, 700 MHZ, 3 CH. DIN				
S	A33-0001-002	4,350.00	COMBINER, TX, 700 MHZ, 2 CH. DIN				
V	DB4368-5-AD	10,555.00	COMBINER, 5 CHANNELS, 410-430 MHZ				
V	DB4368-5-AB	9,765.00	COMBINER, 5 CHANNELS, 406-416 MHZ				
V	DB4368-5-AA	10,555.00	COMBINER, 5 CHANNELS, 370-400 MHZ				
Installatio	on Accessories						
DBSpectra	a						
V	XE-014893-001	120.00	TAPE, VAPOR-WRAP, 3 IN., 50 FT ROLL				
v	VE 01-0/2 001	120.00	1711 L, V/11 OIL VVII/11, O 114., OO I I ILOLL				



VENDOR PRODUCTS

E/C	Model No.	List Price \$	Description		
Base St	ation Antennas and	Accessories			
Larsen					
V V	NMOMMRN NMOQSPEC800B	40.00 15.00	ANTENNA, BASE, MAGNETIC, TYPE N CONN ANTENNA, 1/4 WAVE		
Antenna	a Mounting Hardwar	e			
Cables,	Connectors, and Su	rge Protectors			
Transte	ctor				
V	DSXL-MA-BF	140.00	FILTER, LIGHTNING, 800-900 MHZ		
V	7239	100.00	FILTER, LIGHTNING, 125-1000 MHZ, IS-B50LN-C2-MA For Coax Protection, Bulkhead Mounting		
V	VHF50HN-MA	160.00	SURGE PROTECTOR, COAXIAL		
V	DSXL-MA-BF	140.00	SURGE PROTECTOR, COAXIAL		
Transte	Transtector and Tessco				
V	PT-018602-001	175.00	FILTER, SURGE PROTECTOR, 800-2500 MHz		
Polyphaser					
V	G50-0032-002	225.00	VHF SURGE PROTECTOR/COMB 100-512 MHZ 750W		



Product Code: 77

E/C	Model No.	List Price \$	Description			
Base St	Base Station Antennas and Accessories					
Radio F	Radio Frequency Systems (RFS)					
V	BMR10-A-B1	5,675.00	ANTENNA, 806-869 MHZ, OMNI, 12 DB			
V	BMR12-O-B1	5,675.00	ANTENNA, 806-869 MHZ, OMNI, 12 DB			
Transm	itter Combiner					
Radio F	requency Systems	(RFS)				
V	WIJD862-02S	2,775.00	COMBINER, 851-869 MHZ, 2 CHANNEL			
V	WIJD862-04S	4,935.00	COMBINER, 851-869 MHZ, 4 CHANNEL			
V	WIJD862-06S	6,345.00	COMBINER, 851-869 MHZ, 6 CHANNEL			
V	WIJD862-08S	10,290.00	COMBINER, 851-869 MHZ, 8 CHANNEL			
Installa	tion Accessories					
Radio F	requency Systems	(RFS)				
V	KT-014874-001	30.00	KIT, HOISTING GRIP, 1/2 IN. CABLE			
V	KT-014859-001	30.00	KIT, COAXIAL HOISTING GRIP, 7/8 IN. CABLE			
V	KT-014844-001	55.00	KIT, COAXIAL HOISTING GRIP, 1-5/8 IN.			
V	KT-014871-001	30.00	KIT, NYLON CABLE TIE, QUANTITY OF 50			
V	KT-014873-001	40.00	KIT, HANGER, 7/8 IN. CABLE, QUANTITY OF 10			
V	KT-014872-001	40.00	KIT, HANGER, 1-5/8 IN. CABLE, QUANTITY OF 10			
V	KT-014875-001	30.00	KIT, HANGER, 1/2 IN. CABLE			
V	KT-014869-001	85.00	KIT, ANGLE ADAPTER, QUANTITY OF 10			
V	KT-014845-001	38.00	KIT, FEEDTHRU BOOT, 7/8 IN.			
V	KT-014846-001	25.00	KIT, FEEDTHRU BOOT, 1-5/8 IN.			
V	KT-014860-001	55.00	KIT, CABLE BOOT, 4 IN., 3 HOLES, 1/2 IN. CABLE			
V	KT-014861-001	55.00	KIT, CABLE BOOT, 4 IN., FOR ONE 7/8 IN. CABLE			
V	KT-014862-001	55.00	KIT, CABLE BOOT, 4 IN., FOR ONE 1-5/8 IN. CABLE			
V	CN-014952-001	115.00	TERMINATION, 5 0 OHM LOAD, N, 900M			
V	KT-014864-001	35.00	KIT, GROUNDING, WITH GROUND LUG, FOR 1-5/8 IN. CABLE			
V	KT-014866-001	40.00	KIT, SNAP-IN HANGER, FOR 7/8 IN. CABLE, QUANTITY OF 10			
V	KT-014870-001	20.00	KIT, HARDWARE, 3/8 IN., QUANTITY OF 10			



VENDOR PRODUCTS

E/C	Model No.	List Price \$	Description				
Cables	and Connectors						
Radio F	Radio Frequency Systems (RFS)						
V	CA-015465-001	1.95	CABLE, COAXIAL, 1/4 IN. CELLFLEX				
V	CA-015466-001	2.75	CABLE, COAXIAL, 1/2 IN. SUPERFLEX				
V	CA-015468-001	2.00	CABLE, COAXIAL, 1/2 IN., LOW LOSS FOAM				
V	CA-015474-001	3.25	CABLE, COAXIAL, 7/8 IN., LOW LOSS FOAM				
V	CA-015471-001	7.00	CABLE, COAXIAL, 1-5/8 IN., LOW LOSS FOAM				
V	LCF12-50J	3.00	CABLE, COAXIAL, 1/2" LOW LOSS, LCF12-50J				
V	CA-014840-001	105.00	CABLE, 6 FT, NM/NM, 1/2H, F4-NMNM-6/FSJ4-50B				
V	716F-NM	65.00	ADAPTER, 7/16F TO NM CONNECTOR				
V	CN-015463-001	40.00	CONNECTOR, N MALE, 1/2 IN. COAX				
V	CN-015464-001	45.00	CONNECTOR, N FEMALE, 1/2 IN. COAX				
V	CN-015476-001	160.00	CONNECTOR, N FEMALE,1-5/8 IN. COAX				
V	CN-015462-001	85.00	CONNECTOR, BNC-M, 1/4 IN. COAX, SHRINK SLEEVE				
V	CN-015467-001	40.00	CONNECTOR, N MALE, 1/2 IN. COAX, RAPID FIT				
V	NF-SCF12-070	45.00	CONNECTOR, NF FOR 1/2" COAXIAL, THREADED GASKET				
V	1655924-1	50.00	CONNECTOR, NF FOR 1/2" COAXIAL, RAPID FIT				
V	NM-LCF12-070	30.00	CONNECTOR, NM FOR 1/2" COAXIAL				
V	NM-SCF12-070	40.00	CONNECTOR, RAPID FIT, SCF12-50 NM				
V	NM-SCF12-071	105.00	CONNECTOR, NM FOR 1/2" COAX, RIGHT ANGLE				
V	NM-LCF14-070	30.00	CONNECTOR, NM FOR 1/4" COAXIAL, RAPID				
V	CN-014856-001	65.00	CONNECTOR, TNC MALE, FOR 1/4 S-FLEX				
Unasse	mbled Cable and Co	nnectors (For Fi	eld Assembly)				
V	CN-014876-001	45.00	CONNECTOR, N MALE, RIGHT ANGLE				
V	CN-014877-001	30.00	CONNECTOR, N FEMALE, FOR LDF4-50A				
V	CN-014878-001	40.00	CONNECTOR, N FEMALE, FOR LDF5-50A				



Product Code: 77

E/C	Model No.	List Price \$	Description			
Base Sta	Base Station Antennas and Accessories					
TX RX Sy	/stems					
V	AN-009170	4,100.00	ANTENNA, 746-869 MHZ, OMNI, 10 DB			
Antenna	Multicouplers	,	, , . , .			
	·					
TX RX Sy						
V	42-57-01-04N	2,490.00	RX MULTICOUPLER, 4 PORT, 380-520 MHZ			
V	75-83A-02-24	535.00	MULTICOUPLER, EXPAN, 16 TO 24 PORTS			
DBSpect	tra					
VN	SV-CG1R	3,840.00	MULTICOUPLER, 7/800 MHZ, AC, 8 CH			
VN	SV-CG1T	3,840.00	MULTICOUPLER, 7/800 MHZ, DC, 8 CH			
VN	SV-CG1U	4,600.00	MULTICOUPLER, 7/800 MHZ, AC, 16 CH			
VN	SV-CG1V	4,830.00	MULTICOUPLER, 7/800 MHZ, DC, 16 CH			
VN	SV-CG1W	5,495.00	MULTICOUPLER, 7/800 MHZ, AC, 24 CH			
VN	SV-CG1X	5,725.00	MULTICOUPLER, 7/800 MHZ, DC, 24 CH			
VN	SV-CG1Y	6,335.00	MULTICOUPLER, 7/800 MHZ, AC, 32 CH			
VN	SV-CG1Z	6,625.00	MULTICOUPLER, 7/800 MHZ, DC, 32 CH			
Combile	nt					
VN	SV-CG2A	3,840.00	MULTICOUPLER, 7/800 MHZ, 3 MHZ, AC, 8 CH			
VN	SV-CG2B	3,840.00	MULTICOUPLER, 7/800 MHZ, 9 MHZ, AC, 8 CH			
VN	SV-CG2C	3,840.00	MULTICOUPLER, 7/800 MHZ, 12 MHZ, AC, 8 CH			
VN	SV-CG2D	3,840.00	MULTICOUPLER, 7/800 MHZ, 18 MHZ, AC, 8 CH			
VN	SV-CG2E	3,840.00	MULTICOUPLER, 7/800 MHZ, 3 MHZ, DC, 8 CH			
VN	SV-CG2F	3,840.00	MULTICOUPLER, 7/800 MHZ, 6 MHZ, DC, 8 CH			
VN	SV-CG2G	3,840.00	MULTICOUPLER, 7/800 MHZ, 12 MHZ, DC, 8 CH			
VN	SV-CG2H	3,840.00	MULTICOUPLER, 7/800 MHZ, 18 MHZ, DC, 8 CH			



VENDOR PRODUCTS

E/C	Model No.	List Price \$	Description
Intraple	x		
V	A30-0419-006	25.00	AC POWER SUPPLY CORD, IX-AC-CORD
V	A30-0419-007	4,485.00	ACS T1 MUX NO PS RJ48C 3RU, IX-ACS-163-00C
V	A30-0419-009	5,005.00	ACS T1 MUX 24VDC RJ48C, IX-ACS-163-24C
V	A30-0419-011	5,005.00	ACS T1 MUX 48VDC RJ48C, IX-ACS-163-48C
V	A30-0419-013	5,330.00	ACS T1 MUX 100W AC RJ48C, IX-ACS-163-A1C
V	A30-0419-014	5,720.00	ACS T1 MUX DUAL AC RJ48C, IX-ACS-163-A2C
V	A30-0419-016	5,005.00	ACS T1 MUX AC RJ48C IX-ACS-163-ACC
V	A30-0419-018	9,230.00	ACS T1 RDNT MUX 24VDC RJ48C, IX-ACS-163R-24C
V	A30-0419-019	9,230.00	ACS T1 RDNT MUX 48VDC RJ48C, IX-ACS-163R-48C
V	A30-0419-020	9,230.00	ACS T1 RDNT MUX AC RJ48C, IX-ACS-163R-ACC
V	A30-0419-021	11,310.00	ACS T1 RDNT DELAY MUX 24V RJ45, IX-ACS-163RTD-24C
V	A30-0419-022	11,310.00	ACS T1 RDNT DELAY MUX 48V RJ45, IX-ACS-163RTD-48C
V	A30-0419-023	11,310.00	ACS T1 RDNT DELAY MUX AC RJ45, IX-ACS-163RTD-ACC
V	A30-0419-024	5,850.00	ACS T1 TIME DELAY MUX 24VDC RJ48C, IX-ACS-163TD-24C
V	A30-0419-025	5,850.00	ACS T1 TIME DELAY MUX 48VDC RJ8C, IX-ACS-163TD-48C
V	A30-0419-026	5,850.00	ACS T1 TIME DELAY MUX RJ8C AC, IX-ACS-163TD-ACC
V	A30-0419-027	7,020.00	ACS T1 D&I MUX NO PS RJ48C 3RU
V	A30-0419-029	7,150.00	ACS T1 D&I MUX 24VDC RJ48C, IX-ACS-165-24C
V	A30-0419-031	7,150.00	ACS T1 D & I MUX 48VDC RJ48C, IX-ACS-165-48C
V	A30-0419-034	7,665.00	ACS-T1 D&I MUX 100W AC RJ48C, IX-ACS-165-A1C
V	A30-0419-036	7,150.00	ACS T1 D&I MUX AC RJ48C, IX-ACS-165-ACC
V	A30-0419-038	7,410.00	ACS T1 DUAL MUX NO PS RJ48C
V	A30-0419-040	7,540.00	ACS T1 DUAL MUX 24VDC RJ48C, IX-ACS-166-24C
V	A30-0419-042	7,540.00	ACS T1 DUAL MUX 48VDC RJ48C, IX-ACS-166-48C
V	A30-0419-044	7,995.00	ACS T1 DUAL MUX 100W AC RJ48C, IX-ACS-166-A1C
V	A30-0419-046	7,540.00	ACS T1 DUAL MUX AC RJ48C, IX-ACS-166-ACC
V	A30-0419-048	15,465.00	ACS T1 DUAL RDNT MUX 24VDC RJ48C, IX-ACS-166R-24C
V	A30-0419-049	15,465.00	ACS T1 DUAL RDNT MUX 48VDC RJ48C, IX-ACS-166R-48C
V	A30-0419-050	15,465.00	ACS T1 DUAL RDNT MUX, IX-ACS-166R-ACC
V	A30-0419-051	19,625.00	DUAL RDNT DELAY MUX 48V RJ45, IX-ACS-166RTD-48C



Product Code: 77

E/C	Model No.	List Price \$	Description
Intraple	ex (Cont'd)		
V	A30-0419-052	8,710.00	ACS T1 TD DUAL MUX RJ45 48V, IX-ACS-166TD-48C
V	A30-0419-053	8,710.00	ACS T1 TD DUAL MUX AC RJ48C, IX-ACS-166TD-ACC
V	A30-0419-055	5,005.00	ACS T1 MUX SINGLE AC RJ48C, IX-ACS-167-ACC
V	A30-0419-057	7,150.00	ACS T1 D & I MUX AC RJ48C, IX-ACS-168-ACC
V	A30-0419-060	215.00	DOOR FOR 3RU ACCESS SERVER, IX-ACS-DOOR3
V	A30-0419-061	2,990.00	ACS DUAL EMPTY SHELF 3RU, IX-ACS-DSHLF-3RU
V	A30-0419-062	360.00	ACS DUAL AC POWER FEED, IX-ACS-OPT1
V	A30-0419-063	3,055.00	ACS SHELF 1RU WITH 60W AC, IX-ACS-SHELF-1RU
V	A30-0419-064	2,665.00	ACS EMPTY SHELF 3RU, IX-ACS-SHELF-3RU
V	A30-0419-065	235.00	CABLE, RJ-11-DB-9 ADAPTER, IX-CA-201
V	A30-0419-066	235.00	CABLE MA-235-1/-2 INTERCONNECT, IX-CA-202
V	A30-0419-067	65.00	CABLE, CM-5/7 REDUNDANCY
V	A30-0419-224	40.20	CABLE, BNC TO BNC 3 FT, IX-CA-415
V	A30-0419-226	53.60	CABLE, RJ-48C NTWK 3FT, IX-CA-418
V	A30-0419-227	40.20	CABLE RS232/RS485, IX-CA-419
V	A30-0419-228	63.06	CABLE, RJ12-RJ12, IX-CA-420
V	A30-0419-070	2,275.00	NETXPRESS LX IP COMMON MODULE, IX-CM-30
V	A30-0419-071	6,295.00	CM-30 PACKAGE, IX-CM-30-PKG
V	A30-0419-072	2,860.00	T1 LINE REDUNDANT COMMON MODULE, IX-CM-5RB
V	A30-0419-073	4,030.00	T1 TIME DELAY REDUNDANT COMMON MODULE, IX-CM-5R-TD
V	A30-0419-074	1,885.00	T1 DCS COMMON MODULE, IX-CM-95
V	A30-0419-075	4,290.00	UNIVERSAL WIDEBAND DATA, IX-D-100
V	A30-0419-076	1,870.00	ASYNC DATA 4PORT 19.2 KBPS
V	A30-0419-077	1,870.00	ASYNC DATA 4PORT 38.4 KBPS
V	A30-0419-079	2,590.00	T1 DCS SWITCH MODULE
V	A30-0419-083	7,540.00	T1 DCS SYSTEM 3U 24VDC RJ48C, IX-DCS-9530-24C
V	A30-0419-085	7,540.00	T1 DCS SYSTEM 3U 48VDC RJ48C, IX-DCS-9530-48C
V	A30-0419-087	8,190.00	T1 DCS SYSTEM 3U AC130 RJ45, IX-DCS-9530-A1C
V	A30-0419-089	7,540.00	T1 DCS SYSTEM 3U AC RJ48C, IX-DCS-9530-ACC



VENDOR PRODUCTS

E/C	Model No.	List Price \$	Description				
Intraple	Intraplex (Cont'd)						
V	A30-0419-090	7,410.20	T1 DCS SERVER NO PS RJ48C, IX-DCS-9560-00C				
V	A30-0419-092	9,750.00	T1 DCS SERVER 24VDC RJ48C, IX-DCS-9560-24C				
V	A30-0419-094	9,750.00	T1 DCS SERVER 48VDC RJ48C, IX-DCS-9560-48C				
V	A30-0419-096	10,270.00	T1 DCS SERVER 100W AC RJ48C, IX-DCS-9560-A1C				
V	A30-0419-098	9,750.00	T1 DCS SERVER AC RJ48C				
V	A30-0419-099	13,730.00	TIME DELAY RDNT T1 DCSSRVR 48VDC RJ48C,				
			IX-DCS-9560RTD48C				
V	A30-0419-100	10,335.00	TIME DELAY T1 DCSSRVR 24VDC RJ48C, IX-DCS-9560TD-24C				
V	A30-0419-101	10,335.00	TIME DELAY T1 DCSSRVR 48VDC RJ48C, IX-DCS-9560TD-48C				
V	A30-0419-102	10,335.00	TIME DELAY T1 DCSSRVR AC RJ48C, IX-DCS-9560TD-ACC				
V	A30-0419-104	11,830.00	T1 DCS DUAL SERVER 24VDC RJ48C, IX-DCS-9565-24C				
V	A30-0419-106	11,830.00	T1 DCS DUAL SERVER 48VDC RJ48C, IX-DCS-9565-48C				
V	A30-0419-107	12,870.00	T1 DCS DUAL SERVER 100W AC RJ48C, IX-DCS-9565-A1C				
V	A30-0419-109	11,830.00	T1 DCS DUAL SERVER AC RJ48C, IX-DCS-9565-ACC				
V	A30-0419-110	215.00	DOOR FOR 3RU CROSS-CONNECT, IX-DCS-DOOR3				
V	A30-0419-111	650.00	PROGRAM MAP FOR 1 DCS SERVER, IX-DCSMAP				
V	A30-0419-112	360.00	DCS DUAL AC POWER FEED, IX-DCS-OPT1				
V	A30-0419-113	2,665.00	DCS EMPTY SHELF 3RU, IX-DCS-SHELF-3RU				
V	A30-0419-114	1,466.00	SYNC DATA WIDEBAND				
V	A30-0419-115	1,280.50	FIVE PORT M/RATE RS-232, IX-DS-961DG				
V	A30-0419-116	2,077.00	SYNC DATA 5 PORT 10 CONTACTS				
V	A30-0419-117	2,398.60	DS-966A & MA-417A KIT, IX-DS-966A-MA-417A				
V	A30-0419-120	4,940.00	NETXPRESS LX 1RU SHELF, 60W AC, IX-LX-100-AC				
V	A30-0419-121	4,940.00	NETXPRESS LX 3RU SHELF, 24V DC, IX-LX-300-24				
V	A30-0419-122	4,940.00	NETXPRESS LX 3RU SHELF, 48V DC, IX-LX-300-48				
V	A30-0419-123	5,330.00	NETXPRESS LX 3RU SHELF, 100W AC, IX-LX-300-A1				
V	A30-0419-124	4,940.00	NETXPRESS LX 3RU SHELF, 60W AC, IX-LX-300-AC				
V	A30-0419-125	415.00	NTWK INT T1 100W CSU RJ48C				
V	A30-0419-127	435.00	NTWK INT E1 75 OHM BNC, IX-MA-217A				
V	A30-0419-129	290.00	NETXPRESS LX IP MODULE ADAPTER, IX-MA-230				
V	A30-0419-130	630.00	NTWK INT T1E1 R-PRIMARY RJ48C, IX-MA-235-1				
V	A30-0419-131	800.00	NTWK INT T1E1 R-BACKUP RJ48C, IX-MA-235-2				
V	A30-0419-132	715.00	MOD ADAPT CM-95/CM-95E 3RU, IX-MA-251A				



Product Code: 77

E/C	Model No.	List Price \$	Description			
Intraple	Intraplex (Cont'd)					
V	A30-0419-134	380.00	DCS MA BNC PORT 1, 2, IX-MA-255B-1			
V	A30-0419-135	380.00	DCS MA BNC PORT 3, 4, IX-MA-255B-2			
V	A30-0419-136	380.00	DCS MA BNC PORT 5, 6, IX-MA-255B-3			
V	A30-0419-137	470.00	DCS MA RJ48C PORT 1, 2, 3, IX-MA-255C-1			
V	A30-0419-138	470.00	DCS MA RJ48C PORT 4, 5, 6, IX-MA-255C-2			
V	A30-0419-139	345.00	4CH VOICE INT 50 PIN			
V	A30-0419-140	195.00	2CH VOICE INT RJ11			
V	A30-0419-141	415.00	4CH 4W VOICE 50 PIN +V E&M			
V	A30-0419-142	415.00	4CH 4W VOICE 50 PIN TELCO E&M, IX-MA-305C			
V	A30-0419-143	415.00	ASSY W/MOD CONN RJ45, IX-MA-306C			
V	A30-0419-145	620.00	4PORT 2WIRE-4WIRE CONV, IX-MA-309C			
V	A30-0419-146	620.00	4 CH 2W TO 4W CONVERTER RJ45, IX-MA-310			
V	A30-0419-147	428.80	4CH 4W VOICE 50PIN FOR VF-40, IX-MA-311			
V	A30-0419-148	200.00	5 PORT RS232 INTERFACE			
V	A30-0419-149	345.00	RS449 DCE INTERFACE, IX-MA-412A			
V	A30-0419-150	385.00	V.35 DCE INTERFACE B, IX-MA-413B			
V	A30-0419-152	455.60	5 PORT RS232 W/CONTACTS			
V	A30-0419-153	230.00	4 PORT RS449 INT			
V	A30-0419-157	1,075.00	ENHANCED ETHERNET BRIDGE, IX-MA-428			
V	A30-0419-160	455.00	MA FOR SCM-1 MODULE			
V	A30-0419-162	390.00	SYNCHROCAST3 MOD ADAPTER, IX-MA-480			
V	A30-0419-163	155.00	PGM AUDIO INT ANA TERM ST			
V	A30-0419-164	290.00	2CH VOICE INT TERM ST, IX-MA-506			
V	A30-0419-165	260.00	50 PIN TELCO FOR DV-600A, IX-MA-507			
V	A30-0419-166	390.00	PGM AUD INT ANA&DIG XLR IN, IX-MA-508			
V	A30-0419-167	430.00	PGM AUD INT ANA&DIG XLR OUT, IX-MA-509			
V	A30-0419-168	430.00	PGM AUDIO INT DIG XLR IN, IX-MA-510			
V	A30-0419-169	430.00	PGM AUDIO INT DIG XLR OUT, IX-MA-511			
V	A30-0419-172	25.00	BLANK MA PANEL, 1 SLOT, IX-MA-PANEL-1			
V	A30-0419-173	25.00	BLANK MA PANEL, 2 SLOT, IX-MA-PANEL-2			
V	A30-0419-174	25.00	BLANK MA PANEL, 3 SLOT, IX-MA-PANEL-3			



VENDOR PRODUCTS

E/C	Model No	List Price \$	Description
E/C	Model No.	LIST Price \$	Description
Intraple	ex (Cont'd)		
V	A30-0419-195	1,625.00	J.41 ANALOG PGM AUDIO DECODE, IX-PR-355C
V	A30-0419-196	1,645.00	POWER SUPPLY Y-SERIES 100W AC, IX-PSY100AC
V	A30-0419-197	1,145.00	POWER SUPPLY Y-SERIES 24V DC
V	A30-0419-198	1,145.00	POWER SUPPLY Y-SERIES 48V DC
V	A30-0419-199	1,145.00	POWER SUPPLY Y-SERIES 60W AC
V	A30-0419-200	1,625.00	J.41 ANALOG PGM AUDIO ENCODE, IX-PT-355C
V	A30-0419-201	2,040.00	SNMP CONTROL MODULE
V	A30-0419-202	2,335.00	SNMP CONTROL MODULE WITH IP CONTROL, IX-SCMIP
V	A30-0419-203	5,625.00	SYNCHROCAST3 CNTRL TIMING MOD, IX-SNC-101S
V	A30-0419-204	5,795.50	SYNCHROCAST3 TX TIMING MOD, IX-SNC-101T
V	A30-0419-211	230.00	SYNCHROCAST3 PRIMARY GPS CABLE, IX-SNC-SCS-8
V	A30-0419-212	230.00	SYNCHROCAST3 ADD-ON GPS CABLE, IX-SNC-SCS-9
V	A30-0419-213	1,020.00	2CH 2WIRE FXO VOICE
V	A30-0419-214	1,020.00	2-CH 2-WIRE FXS VOIC
V	A30-0419-217	600.00	4CH 4WIRE EM VOICE
V	A30-0419-218	1,360.00	ADPCM 4CH 4W E&M VOICE
V	A30-0419-219	845.00	4CH 4WIRE XMT VOICE
V	A30-0419-220	1,467.30	ADPCM 4CH 4WTO VOICE
V	A30-0419-221	1,365.00	4CH 4WIRE LOW FREQ E&M VOICE, IX-VF-40
V	A30-0419-232	2,860.00	MODULE, E1 LINE REDUNDANT, IX-CM-7RB
V	A30-0419-236	600.00	MODULE, 4 CHANNEL 4 WIRE E&M VOICE, E1



This page intentionally blank

